

Cover Theme & Concept:

Showcasing our strength in Diversity, Equity & Inclusion.

A diverse, equitable & inclusive workforce will be at the core of all of Godrej Industries Group's future success stories

(The photo features inspiring women from the Godrej Industries Group)

# **Contents**

Board of Directors & Chairman Emeritus	02
Corporate Information	04
Chairman & Managing Director's Statement	04
Financial Highlights	10
Notice & Explanatory Statement	12
Board's Report	38
Report on Corporate Governance	89
Auditor's Report (Consolidated)	130
Consolidated Accounts	148
Auditor's Report (Standalone)	275
Standalone Accounts	286
Statement Pursuant to Section 129	357

# BOARD OF DIRECTORS & CHAIRMAN EMERITUS



Adi Godrej Chairman Emeritus



Nadir Godrej Chairman & Managing Director



Tanya Dubash
Executive Director
& Chief Brand Officer



Pirojsha Godrej Director



Vishal Sharma
Executive Director and
Chief Executive Officer (Chemicals)



Mathew Eipe Independent Director



Ganapati Yadav Independent Director



Monaz Noble Independent Director



Shweta Bhatia Independent Director



Sandeep Murthy Independent Director



Ajaykumar Vaghani Independent Director

# **Corporate Information**

#### **BOARD COMMITTEES**

Audit Committee : Mr. Mathew Eipe (Chairperson)

Ms. Monaz Noble Dr. Ganapati Yadav Mr. Sandeep Murthy Mr. Vishal Sharma

Nomination & Remuneration

Committee

: Mr. Mathew Eipe (Chairperson)

Ms. Monaz Noble Ms. Shweta Bhatia Mr. Sandeep Murthy

Stakeholders' Relationship

Committee

Mr. Mathew Eipe (Chairperson)

Mr. Nadir Godrej Ms. Tanya Dubash Mr. Vishal Sharma Ms. Shweta Bhatia

Corporate Social Responsibility

Committee

: Mr. Nadir Godrej (Chairperson)

Ms. Tanya Dubash Mr. Vishal Sharma Mr. Mathew Eipe

Risk Management Committee : Mr. Nadir Godrej (Chairperson)

Mr. Vishal Sharma Mr. Mathew Eipe Dr. Ganapati Yadav Mr. Clement Pinto

Management Committee : Mr. Nadir Godrej (Chairperson)

Ms. Tanya Dubash Mr. Vishal Sharma Mr. Mathew Eipe Dr. Ganapati Yadav Mr. Sandeep Murthy

**AUDITOR** : M/s. Kalyaniwalla & Mistry LLP, Chartered Accountants

CHIEF FINANCIAL OFFICER : Mr. Clement Pinto

COMPANY SECRETARY & COMPLIANCE OFFICER

Ms. Tejal Jariwala

**REGISTERED OFFICE** : Godrej One, Pirojshanagar,

Eastern Express Highway, Vikhroli (East),

Mumbai - 400 079, Maharashtra, India.

Phone: 022-2518 8010, 2518 8020, 2518 8030

Fax: 022-2518 8066

Email: <u>investor@godrejinds.com</u>
Website: <u>www.godrejindustries.com</u>
CIN: L24241MH1988PLC097781

#### **REGISTRARS & TRANSFER AGENTS**

Equity Shares Computech Sharecap Limited

147, Mahatma Gandhi Road, Opp. Jehangir Art Gallery,

Fort, Mumbai - 400 001, Maharashtra, India.

Phone: 022 - 2263 5000, 2263 5001

Fax: 022 - 2263 5001

E-Mail: helpdesk@computechsharecap.in Website: www.computechsharecap.com

Non-Convertible Debentures Bigshare Services Private Limited

Office No S6-2, 6<sup>th</sup> Floor, Pinnacle Business Park, Mahakali Caves Road, Next to Ahura Centre,

Andheri (East), Mumbai - 400 093,

Maharashtra, India. Phone: 022-6263 8200

E-Mail: <u>admission@bigshareonline.com</u> Website: <u>www.bigshareonline.com</u>

**DEBENTURE TRUSTEE**Catalyst Trusteeship Limited

Unit No-901, 9<sup>th</sup> Floor, Tower-B, Peninsula Business Park, Senapati Bapat Marg, Lower Parel (West),

Mumbai - 400 013, Maharashtra, India.

Tel.: 022-4922 0555

E-Mail: ComplianceCTL-Mumbai@ctltrustee.com

Website: www.catalysttrustee.com

**FACTORIES** 

Ambernath : Plot No.N-73, Additional Ambernath Industrial Area,

Anand Nagar, Village Jambivli,

Taluka Ambernath (East), District Thane,

Maharashtra - 421 506, India. Phone: 0251 - 2624 000

Valia : Burjorjinagar, Plot No. 3, Village Kanerao,

Taluka - Valia, District Bharuch, Gujarat - 393 135, India.

Phone: 02643 - 270756 to 270760

Fax: 02643 - 270018

Dombivli : Plot No: W-61, MIDC Phase II, Sagaon, Sonarpada,

Dombivli - East, Thane, Maharashtra - 421 204, India.

Phone: 0251 - 2871177

BANKERS Central Bank of India

State Bank of India Bank of India

HDFC Bank Limited HSBC Limited DBS Bank Limited ICICI Bank Limited Axis Bank Limited IDBI Bank Limited



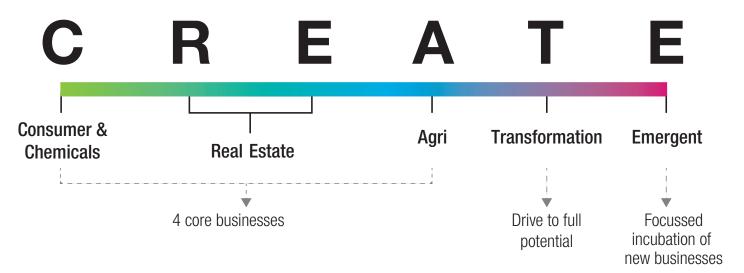
# CHAIRMAN & MANAGING DIRECTOR'S STATEMENT

Dear Shareholders,

I am delighted to share with you the events and developments of your Company during the course of the Financial Year 2023-24. The year gone by is representative of the value Godrej Industries continues to create for all its stakeholders.

As a conglomerate with diverse business interest, growth at consolidated level is pursued through competitively growing your Company's core businesses, building an environment to achieve transformation

while also nurturing and investing in emergent businesses of the future. This approach of your Company's business strategy is captured in the approach called CREATE which stands for:



I would like to summarize the performance for each dimension of your Company's CREATE strategy:

#### C - Consumer and Chemicals

# Consumer (GCPL)

GCPL delivered a strong performance in all the four quarters of FY2024, despite challenging conditions across markets. The full year organic volume growth was 7% for GCPL's consolidated business.

GCPL continues to be focused on driving volume-led growth along with healthy investments in its brands. GCPL will continue to launch new products in accordance with its purpose to bring goodness of health and beauty to consumers.

GCPL continues to strengthen its balance sheet and recently completed re-organization of its East Africa business. In the current financial year there was an exceptional accounting charge (non-cash in nature) of ₹2,378 crore.

The consumer business is on track in its journey to reduce wasted cost and to drive profitable and sustainable volume growth across its portfolio though category development.

### Chemicals

After an exceptional year in FY2022-23 for our Chemicals Business and the Chemicals Industry as a whole, our Chemicals business faced several challenges in FY2023-24. The total revenue of the business stood at ₹2,696 Crore and operating profit of the business stood at ₹261 crore. The larger Chemicals industry faced a difficult year due to sluggish demand mainly due to destocking of excess inventory accumulated by customer during COVID and post covid disruptions. Geopolitical issues impacted the growth of export business. Supply chain disruptions due to issues in Red Sea has increased freight cost and also the transit time. All these factors impacted the Chemicals Business in the current fiscal year. However, on a relative scale, the business did relatively well.

We continue to ensure that our Chemicals Business is both sustainable as well as profitable. We continue to accord the highest importance to safety. Several initiatives taken by the Business resulted in energy and operating efficiencies. I am happy to share that the Chemicals Business received several awards and recognition. Our Ambernath Factory received the prestigious GreenCo certification with Gold rating, our Ambernath Factory has been recognized for Best Implementation of Responsible care, Epsilon Carbon Certificate of Merit by ICC. Both our Valia and Ambernath Factories have been recognized for 5S Initiatives.

## R E - Real Estate (GPL)

Godrej Properties delivered a robust and well-rounded performance in FY24, registering its bestever bookings, cash collections, earnings, and deliveries as well as a strong year for business development. The residential real estate sector in India has been strong over the past three years and we believe that the sectoral tailwinds will continue over the next few years. The significant levels of business development that GPL executed in the previous years on favourable terms allowed GPL to scale its bookings by 84% to ₹22,527 crore in FY24 and become the largest publicly listed real estate developer in India be sales.

Godrej Properties has deeply focused on sustainable development. GPL's committed that all of its developments would be third party certified green buildings. Godrej Properties has been added to the Leadership Index of Dow Jones Sustainability Index (DJSI) in the emerging markets category list for the year 2023. GPL received a rating of 98/100 by the Global Real Estate Sustainability benchmark (GRESB).

In FY24, GPL received 95 awards. Taj The Trees won the Sustainable and Environment conscious hotel of the year award in luxury hotel segment at the GM & ESG summit organized by Hotelier India magazine.

### A - Agri Business (GAVL)

The financial year 2023-34 augured well for Godrej Agrovet in terms of robust surge in profitability over FY 2022-23. This growth in profitability was primarily driven by exceptional performance of domestic crop protection business, structural turnaround of dairy business, market share gains in Animal Feed and robust volume & margin growth in branded products in our poultry business.

Domestic crop protection business delivered stellar performance primarily driven by higher volumes of in-house and in-licensed products. Animal Feed business recorded double-digit growth in volumes in cattle feed and fish feed categories and significant increase in segment margins led by softened commodity prices and higher realizations in the aforementioned categories. Dairy business achieved remarkable turnaround and returned to profitability. This was driven by focused efforts on improving operational efficiencies and improved milk spread. The Poultry business also recorded robust improvement in profitability on the back of higher live bird prices and increase in volumes of branded product portfolio. GAVL's Vegetable Oils business margins was lower as compared to FY23.

#### T - Transformation

As a Group, your Company believes in inclusive growth that aims at enhancing the competitiveness of the businesses while simultaneously advancing the economic and social conditions of the communities in which it operates. This focus is implemented Group wide through the 'Godrej Good and Green' initiative.

Our companies have a high focus on environmental performance that's now backed with strong risk management processes and governance that we've built over a decade. We are working to get into the leadership position. All our companies have committed towards Science Based Targets to further strengthen our climate action response.

# **E – Emergent Businesses**

Over the many years, your Company has incubated new businesses and grown them successfully. We believe that there is a good potential for housing finance and Non-banking finance business in our Country. Looking at this opportunity, these businesses will be nurtured under your Company. Godrej Capital Limited (GCL), a subsidiary of your company, is a Non-Banking Finance Company

- Core Investment Company (NBFC-CIC) (exempt from registration). GCL is the holding company of Godrej Housing Finance Limited (GFHL), a Non-Banking Finance Company – Housing Finance Company and Godrej Finance Limited (GFL), a Non-Banking Finance Company.

During the year, GHFL sanctioned loans amounting ~ ₹2,632 Crore and had Asset Under Management (AUM) as on March 31, 2024 at ₹5,463 Crore as compared to ₹3,812 Crore as on March 31, 2023.

During the year GFL sanctioned loans amounting ₹3,877 Crore and had Asset Under Management (AUM) as on March 31, 2024 at ₹4,842 Crore as compared to ₹1,345 Crore as on March 31, 2023.

We believe that these new businesses will create overall value to the Stakeholders.

To conclude, we had a good year. We remain encouraged and confident of achieving our long-term objectives of inclusive, sustainable and profitable growth. As we look ahead, I feel confident of strong growth in the medium to long term.

I am confident that our disciplined strategy, prudent approach, focus on agile execution and our committed team will enable us to improve performance further and create greater shareholder value.

I would like to take this opportunity to thank all our employees for their contribution in the continued success of Godrej Industries. I would also like to extend my gratitude towards our business partners, associates, vendors and also the Central, State governments and government agencies for their sustained support. I would also like to express my sincere appreciation to all of our shareholders for your continued faith, trust, encouragement and support.

Yours sincerely,

# Nadir Godrej

Chairman and Managing Director Godrej Industries Limited

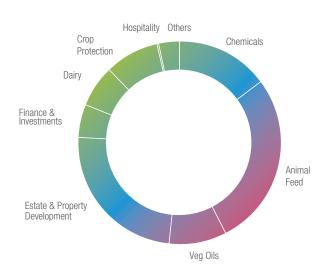


# Financial Highlights

(₹ in Crore)

FINANCIAL HIGHLIGHTS	2023-24	2022-23
Total Income <sup>+</sup>	18,097	17,762
Profit before Finance Costs, Depreciation and Amortisation and Tax & including Share of Profit of Associates <sup>+</sup>	2,688	2,929
Depreciation and Amortisation Expense	371	305
Finance Costs	1,352	943
Tax	369	260
Non-Controlling Interest	535	446
Net Profit (Attributable to Owners of the Company)	60	975
+ Including other income and exceptional items		

# Total Income 2023-24



# Break-up of Total Income\* (₹ in Crore)

	(11101016
Chemicals	2,689
Animal Feed	5,007
Veg Oils	1,676
Estate & Property Development	4,357
Finance & Investments	952
Dairy	1,573
Crop Protection	1,238
Hospitality	41
Others	564
Total	18,097

<sup>\*</sup> net of intersegment income



NOTICE is hereby given that the 36<sup>th</sup> (THIRTY SIXTH) Annual General Meeting of the Members of GODREJ INDUSTRIES LIMITED ("the Company") will be held on Tuesday, August 13, 2024, at 3:00 p.m. (IST) through Video Conferencing ("VC") / Other Audio-Visual Means ("OAVM") to transact the following businesses:

# **ORDINARY BUSINESS:**

1. Adoption of Audited Financial Statements for the Financial Year ended March 31, 2024 (ORDINARY RESOLUTION)

To consider, approve and adopt the Audited Financial Statements (including Standalone and Consolidated Financial Statements) of the Company for the Financial Year ended March 31, 2024, and the Board's Report along with Annexures and the Statutory Auditor's Report thereon.

2. Appointment of Mr. Pirojsha Godrej, as a Director, liable to retire by rotation, who has offered himself for re-appointment

To consider and if thought fit, to pass, the following as an ORDINARY RESOLUTION:

"RESOLVED THAT pursuant to provisions of Section 152 and other applicable provisions of the Companies Act, 2013, the approval of the Members of the Company, be and is hereby accorded to the re-appointment of Mr. Pirojsha Godrej (DIN: 00432983) as a "Director", to the extent that he is required to retire by rotation."

## **SPECIAL BUSINESS:**

3. Approval for re-appointment of Ms. Monaz Noble as an "Independent Director" of the Company

To consider and if thought fit, to pass, the following as a SPECIAL RESOLUTION:

"RESOLVED THAT pursuant to the provisions of Sections 149, 150 and 152 of the Companies Act, 2013 ("the Act") read with Schedule IV to the Act, and the Companies (Appointment and Qualification of Directors) Rules, 2014 and such other applicable provisions, if any, of the Act and the Rules framed thereunder and the applicable provisions of the Securities and Exchange Board of India (Listing Obligations and Disclosure Requirements) Regulations, 2015 ("SEBI Listing Regulations") (including any statutory amendment(s) / modification(s) / re-enactment(s) thereof for time being in force) and based on the recommendations of the Nomination and Remuneration Committee and the Board of Directors, the consent of the Members of the Company be and is hereby accorded for the re-appointment of Ms. Monaz Noble (DIN: 03086192), who has submitted a declaration confirming that she meets the criteria of independence as provided under the Act and the SEBI Listing Regulations and who is eligible for re-appointment, be and is hereby appointed as an "Independent Director" (Non-Executive) of the Company, not liable to retire by rotation, for the second consecutive term commencing from May 1, 2025, up to April 30, 2030."

4. Approval for re-appointment of and remuneration payable to Ms. Tanya Dubash as "Whole Time Director" of the Company for a period of 3 (Three) years commencing from April 1, 2025 to March 31, 2028.

To consider and if thought fit, to pass, the following as a SPECIAL RESOLUTION:

"RESOLVED THAT pursuant to the provisions of Sections 196, 197, 198 and 203 and other applicable provisions, if any, of the Companies Act, 2013 ("the Act"), read with Schedule V to

the Act and the Companies (Appointment and Remuneration of Managerial Personnel) Rules, 2014 (including any statutory modification(s) or re-enactment(s) thereof, for the time being in force), Regulation 17(6)(e) and other applicable provisions, if any, of the SEBI (Listing Obligations and Disclosure Requirements), Regulations, 2015 ("SEBI Listing Regulations"), as amended from time to time (including any statutory modification(s) or re-enactment(s) thereof for the time being in force), and on the basis of the recommendations and approvals of the Nomination and Remuneration Committee and the Board of Directors of the Company, the approval of Members of the Company be and is hereby accorded to the re-appointment of and terms of remuneration payable to, including increase in remuneration and / or waiver of refund of excess remuneration and / or the remuneration to be paid in the event of loss or inadequacy of profits in any financial year during the tenure of appointment of Ms. Tanya Dubash (DIN: 00026028), as the "Whole Time Director" of the Company (designated as "Executive Director & Chief Brand Officer") for a period of 3 (Three) years commencing from April 1, 2025 to March 31, 2028, on terms on the terms and conditions set out in the Explanatory Statement annexed to the Notice and as set out in the agreement to be entered into between the Company and Ms. Tanya Dubash, with liberty to the Board of Directors / Nomination and Remuneration Committee to alter and vary the terms and conditions of the said appointment in such manner as may be agreed between the Directors and Ms. Tanya Dubash.

RESOLVED FURTHER THAT the remuneration payable to Ms. Tanya Dubash for a period of 3 (Three) years commencing from April 1, 2025 to March 31, 2028, may exceed ₹5 Crore (Rupees Five Crore Only) or 2.5% of the net profits, whichever is higher or the aggregate annual remuneration of all Executive Directors taken together may exceed 5% of the Net Profits of the Company in any financial year, in terms of the provisions of Regulation 17(6)(e) of the SEBI Listing Regulations.

RESOLVED FURTHER THAT any Director of the Company or the Chief Financial Officer or the Company Secretary be and are hereby severally authorized, to do all such acts, deeds and things as may be required to give effect to the above, including execution of the Agreement and the Common Seal of the Company be affixed to the agreement to be executed between Ms. Tanya Dubash and the Company and to any other documents, if required, in accordance with its Articles of Association.

RESOLVED FURTHER THAT the Board of Directors of the Company (including Nomination and Remuneration Committee of the Board of Directors) be and is hereby authorized to take such steps as may be necessary for obtaining necessary approvals (statutory, contractual or otherwise), in relation to the above and to settle all matters arising out of and incidental thereto and to sign and execute deeds, agreements, applications, documents and writings that may be required, for and on behalf of the Company and generally to do all such acts, deeds, matters and things as may be necessary, proper, expedient or incidental for giving effect to this Resolution."

5. Ratification of remuneration of M/s. R. Nanabhoy & Co., Cost Accountants appointed as the "Cost Auditors" of the Company

To consider and if thought fit, to pass, the following as an ORDINARY RESOLUTION:

"RESOLVED THAT pursuant to Section 148 and all applicable provisions of the Companies Act, 2013, the Companies (Audit and Auditors) Rules, 2014 and the Companies (Cost Records and Audit) Rules, 2014 (including any statutory amendment(s), modification(s) or re-enactment(s) thereof), the Company hereby approves and ratifies the remuneration of ₹4,63,450/- (Rupees Four Lakh Sixty Three Thousand Four Hundred and Fifty Only) plus Goods and Service Tax and reimbursement of out-of-pocket expenses payable to M/s. R. Nanabhoy & Co., Cost Accountants, Mumbai (Firm Registration No. 000010), the Cost Auditors of the Company, for conducting the audit of the Cost Records of the Company for the Financial Year ending on March 31, 2025.

RESOLVED FURTHER THAT the Board of Directors of the Company and / or the Chief Financial Officer and / or the Company Secretary and Compliance Officer be and are hereby severally authorized to take all such steps, as may be necessary, proper or expedient, to give effect to this resolution and to do all such acts, deeds, matters and things as may be incidental thereto."

Date and Place: May 17, 2024, Mumbai

Registered Office:

Godrej One, Pirojshanagar, Eastern Express Highway, Vikhroli (East), Mumbai 400 079, Maharashtra.

Tel.: +91 22 2518 8010 Fax: +91 22 2518 8066

Website: <a href="www.godrejindustries.com">www.godrejindustries.com</a>
Email: <a href="mailto:investor@godrejinds.com">investor@godrejinds.com</a>
CIN: L24241MH1988PLC097781

By Order of the Board of Directors of Godrej Industries Limited

Tejal Jariwala Company Secretary & Compliance Officer (FCS 9817)

#### **NOTES:**

- 1. An Explanatory Statement pursuant to Section 102 of the Companies Act, 2013 ("the Act") and Secretarial Standard 2 on General Meetings (SS-2) issued by the Institute of Company Secretaries of India for special businesses under Item Nos. 3 to 5 of the Notice is annexed hereto.
- 2. The Register of Directors and Key Managerial Personnel and their shareholding maintained under Section 170 of the Act, the Register of Contracts or Arrangements in which Directors are interested under Section 189 of the Act and the Certificate from Secretarial Auditors of the Company certifying that the ESOP Schemes of the Company are being implemented in accordance with, the Securities and Exchange Board of India (Share Based Employee Benefits and Sweat Equity) Regulations, 2021 and any other relevant documents referred to in the accompanying Notice and Explanatory Statements, shall be made available for inspection electronically only during the AGM in accordance with the applicable statutory requirements based on the requests received by the Company on investor@godrejinds.com.
- 3. The Company's Statutory Auditors, M/s. Kalyaniwalla & Mistry LLP, Chartered Accountants (Firm Registration No. 104607W/W100166), were appointed for a period of 5 (Five) consecutive years at the 34<sup>th</sup> (Thirty Fourth) Annual General Meeting ("AGM") of the Members held on August 12, 2022, at a remuneration as decided by the Board of Directors of the Company.
- 4. In compliance with General Circular No. 09/2023 dated September 25, 2023, issued by the Ministry of Corporate Affairs ("MCA Circular") read with SEBI Circular No. SEBI/HO/CFD/CFD-PoD-2/P/CIR/2023/167 dated October 7, 2023, issued by the Securities and Exchange Board of India ("SEBI Circulars") and in compliance with the provisions of the Companies Act, 2013, the Rules framed thereunder and the SEBI (Listing Obligations and Disclosure Requirements) Regulations, 2015 ("Listing Regulations"), the 36th (Thirty Sixth) AGM of the Company is being conducted through Video Conference (VC) / Other Audio Visual Means (OAVM), which does not require physical presence of Members at a common venue, in compliance with the aforesaid MCA Circulars and SEBI Circulars.

In terms with the Secretarial Standards on General Meetings (SS-2) issued by the Institute of Company Secretaries of India, the venue of the 36<sup>th</sup> (Thirty Sixth) AGM shall be deemed to be the Registered Office of the Company situated at "Godrej One", Pirojshanagar, Eastern Express Highway, Vikhroli (East), Mumbai-400 079, Maharashtra.

- 5. Since this AGM is being held in accordance with the MCA and SEBI circulars through VC/OAVM, physical attendance of Members has been dispensed with and there is no provision for the appointment of proxies. Accordingly, the facility for appointment of proxies by the Members under Section 105 of the Act will not be available for the 36<sup>th</sup> (Thirty Sixth) AGM and hence the Proxy Form, Attendance Slip and route map are not annexed to this Notice.
  - However, in terms of the provisions of Section 112 and Section 113 of the Companies Act, 2013, representatives of the Members such as the President of India or the Governor of a State or body corporate can attend the AGM through VC/OAVM and cast their votes through e-voting.
  - Participation of Members through VC /OAVM will be reckoned for the purpose of quorum for the AGM as per Section 103 of the Act.
- 6. Members of the Company under the category of Institutional Investors are encouraged to attend and vote at the AGM through VC / OAVM. Institutional / Corporate Shareholders (i.e. other than individuals / HUF, NRI, etc.) are required to send a scanned copy (PDF/JPG Format) of its Board or governing body Resolution / Authorization etc., authorizing its representative to attend the AGM through VC / OAVM and vote on its behalf. The said Resolution / Authorization can be sent to the Company on investor@godrejinds.com with a copy marked to helpdesk.evoting@cdslindia.com.
- 7. In case of joint holders attending the Meeting, only such joint holder who is higher in the order of the names, as of the cut- off date, will be entitled to vote at the Meeting.
- 8. The Register of Members and Share Transfer Books will remain closed from Tuesday, August 6, 2024, to Tuesday, August 13, 2024 (both days inclusive) for the purpose of the Annual General Meeting.
- 9. The details required under Regulation 36(3) of the Listing Regulations and Secretarial Standards on General Meetings (SS-2) issued by the Institute of Company Secretaries of India, in respect of the Directors proposed to be appointed / re-appointed at this AGM forms a part of this Notice.
- 10. The Company's Registrar and Share Transfer Agents for its Share Registry Work are Computech Sharecap Limited, having their office at 147, Mahatma Gandhi Road, Opp. Jehangir Art Gallery, Fort, Mumbai 400 001, Maharashtra.
  - Members holding shares in physical form are requested to notify / send any change in their address / bank mandate to the Company's Registrar and Share Transfer Agent at the abovementioned address. Members may also address all other correspondences to the Registrar and Share Transfer Agent at the address mentioned above.

# DISPATCH OF ANNUAL REPORT THROUGH EMAIL, REGISTRATION OF EMAIL IDs AND KYC UPDATION:

11. Pursuant to Sections 101 and 136 of the Act read with the relevant Rules framed thereunder and Regulation 36 of the SEBI Listing Regulations, companies can send Annual Reports and other communications through electronic mode to those Members who have registered their e-mail addresses either with the Company or with the Depository Participant(s).

In compliance with General Circular No. 09/2023 dated September 25, 2023, issued by the Ministry of Corporate Affairs ("MCA Circular") read with SEBI Circular No. SEBI/HO/DDHS/P/CIR/2023/0164 dated October 6, 2023, and SEBI/HO/CFD/CFD-PoD-2/P/CIR/2023/167 dated October 7, 2023, issued by the Securities and Exchange Board of India ("SEBI Circulars"), the Annual Report for Financial Year 2023-24 (comprising of the Financial Statements including Boards' Report, Auditor's report or other documents required to be attached therewith (together referred to as "Annual Report") including Notice of AGM are being sent in electronic mode to Equity Shareholders and Debenture holders, whose e-mail address(es) are registered with the Company or the Depository Participant(s).

The Notice of AGM along with Annual Report for Financial Year 2023-24, is available on the website of the Company at <a href="https://www.godrejindustries.com">www.godrejindustries.com</a>, on the websites of Stock Exchanges, i.e., BSE Limited (<a href="https://www.bseindia.com">www.bseindia.com</a>) and the National Stock Exchange of India Limited (<a href="https://www.nseindia.com">www.nseindia.com</a>) and on the website of CDSL at <a href="https://www.evotingindia.com">www.evotingindia.com</a>.

12. Members are requested and encouraged to register / update their email addresses, with their Depository Participant (in case of Shares held in dematerialised form) or with Computech Sharecap Limited, our Registrar and Share Transfer Agents (RTA) (in case of Shares held in physical form).

The Company and RTA shall co-ordinate with CDSL and provide the login credentials to the above-mentioned Members, subject to receipt of the required documents and information from the Members.

13. The Securities and Exchange Board of India (SEBI) vide Circular no. SEBI/HO/MIRSD/MIRSD-PoD-1/P/CIR/2023/37 dated March 16, 2023 read with SEBI/HO/MIRSD/POD-1/P/CIR/2023/158 dated September 26, 2023 and SEBI/HO/MIRSD/POD-1/P/CIR/2023/181 dated November 17, 2023, as may be amended, have mandated furnishing of PAN, KYC details (i.e., Postal Address with Pin Code, email address, mobile number, bank account details) and nomination details by holders of securities in physical form. Members holding shares in physical form and who have not updated their email addresses / other details like Nomination, KYC etc., with the Company / Depository Participant(s) / RTA pursuant to the aforesaid circular, may follow the process detailed below:

Type of holder	Process to be followed	
Physical	For availing the following investor services, send a written request in the prescribed forms to the RTA of the Company^:	
	Form No.	Description of the Form
	Form-ISR 1	Form for availing investor services to register PAN, email address, bank details and other KYC details or changes / update thereof for securities held in physical mode
	Form-ISR 2	Update of signature of securities holder by Banker
	Form-ISR 3	Declaration Form for opting out of Nomination
	Form-ISR 4	Form for requesting issue of duplicate certificate and other service requests for shares held in physical form
	Form SH-13	For nomination as provided in Rule 19(1) of the Companies (Share Capital and Debentures) Rules, 2014
	Form SH-14	Cancellation of nomination by the holder(s) (along with ISR-3) / Change of nominee
Demat	Please contact your DP and register your email address and bank account details in your demat account, as per the process advised by your DP.	

^Forms ISR-1, ISR-2, ISR-3, ISR-4, SH-13 & SH-14 along with the supporting documents as stated above are required to be submitted to the RTA of the Company at the address mentioned below:

Computech Sharecap Limited, via post to 147, Mahatma Gandhi Road, Opp. Jehangir Art Gallery, Fort, Mumbai – 400 001, Maharashtra. Alternatively, the same can be sent through e-mail to helpdesk@computechsharecap.in

Any service requests or complaints received from the Member holding shares in physical form, will not be processed by RTA till the aforesaid details / documents are provided to RTA. Relevant details, FAQs and forms prescribed by SEBI in this regard are available on the website of the Company under Investor Information Tab at <a href="https://www.godrejindustries.com">www.godrejindustries.com</a>.

The Company has sent intimation letters to all Members holding shares in physical form whose PAN, KYC and Nomination details are not updated to furnish the same to the Company/RTA as per aforesaid SEBI Circulars

#### 14. GREEN INITIATIVE

To support the Green Initiative, Members who have not registered their e-mail address are requested to register their e-mail address for receiving all communication including Annual Report, Notices, Circulars etc. from the Company electronically by following the procedure mentioned in the Note No. 13 above.

#### 15. NOMINATION

Pursuant to Section 72 of the Companies Act, 2013 and SEBI Circular, the facility for making nomination is available for the Members in respect of shares held by them. Members who have not yet registered their nomination are requested to register the same by submitting Form No. SH-13. If a Member desires to opt out or cancel the earlier nomination and record a fresh nomination, he/she may submit the same in Form ISR-3 or SH-14, as the case may be. The said forms can be downloaded from the Company's website at <a href="https://www.godrejindustries.com">www.godrejindustries.com</a>.

# 16. SHARE TRANSFER AND ISSUE OF SECURITIES WHILE PROCESSING SERVICE REQUESTS ARE PERMITTED ONLY IN DEMAT

As per the provisions of the SEBI Listing Regulations, Members may note that all requests for transfer of securities including transmission and transposition requests shall be processed only in dematerialized form. In view of the same and to eliminate all risks associated with physical shares and avail various benefits of dematerialization, Members are requested to dematerialize their shares if held in physical form.

Members may please note that SEBI vide its Circular No. SEBI/HO/MIRSD/MIRSD\_RTAMB/P/CIR/2022/8 dated January 25, 2022, has mandated the listed companies to issue securities in dematerialized form only while processing service requests, viz., issue of duplicate securities certificate; claim from unclaimed suspense account; renewal/ exchange of securities certificate; endorsement; sub-division/splitting of securities certificate; consolidation of securities certificates/folios; transmission and transposition.

Accordingly, Members are requested to make service requests by submitting a duly filled and signed Form ISR-4 for issuance of Duplicate Share Certificate and Form ISR-5 for Transmission of Securities. The said form can be downloaded from the Company's website at <a href="https://www.godrejindustries.com">www.godrejindustries.com</a>.

#### 17. SUBMISSION OF PAN

The Securities and Exchange Board of India ("SEBI") has mandated the submission of Permanent Account Number (PAN) by every participant in securities market. Members holding shares in electronic form, who have not updated their PAN with the Company, are therefore requested to submit their PAN to the Depository Participants with whom they maintain their demat accounts. Members holding shares in physical form should submit their PAN to the RTA of the Company or directly to the Company by submitting Form ISR-1.

Members are requested to note that furnishing of Permanent Account Number (PAN) is now mandatory in the following cases:-

- a. Transferees and Transferors PAN Cards for transfer of shares,
- b. Legal Heirs'/Nominees' PAN Card for transmission of shares,
- c. Surviving joint holders' PAN Cards for deletion of name of deceased Shareholder, and
- d. Joint Holders' PAN Cards for transposition of shares.
- 18. The Ministry of Corporate Affairs has notified provisions relating to unpaid / unclaimed dividend under Sections 124 and 125 of Companies Act, 2013 and Investor Education and Protection Fund (Accounting, Audit, Transfer and Refund) Rules, 2016. As per these Rules, dividends which are not encashed / claimed by the Members for a period of 7 (Seven) consecutive years shall be transferred to the Investor Education and Protection Fund (IEPF) Authority. The IEPF Rules mandate the companies to transfer the shares of Members whose dividends remain unpaid / unclaimed for a period of 7 (Seven) consecutive years to the demat account of IEPF Authority. Hence, the Company urges all the Members to encash / claim their respective dividend during the prescribed period. The details of the unpaid / unclaimed amounts lying with the Company as on August 11, 2023 (date of last AGM) are available on the website of the Company. The Members whose dividend / shares are transferred to the IEPF Authority can now claim their shares from the Authority by following the Refund Procedure as detailed on the website of IEPF Authority, viz. <a href="https://www.iepf.gov.in">www.iepf.gov.in</a>.

During the Financial Year 2023-24, the Company in compliance with the aforesaid provisions and the said Rules has transferred 25,718 (Twenty-Five Thousand Seven Hundred Eighteen) Equity Shares of the Face Value of ₹1/- (Rupee One Only) each belonging to 268 (Two Hundred Sixty Eight) Shareholders underlying the unclaimed dividends for the Financial Year 2015-16 as the base. Further, the Company also transferred below unclaimed dividend amounts of the previous Financial Year to IEPF in compliance with applicable laws:

Sr. No.	Particulars	Amount (in ₹)
1	Unclaimed Dividend amounts of the Financial Year 2015-16 (interim dividend)	6,88,591.00

Further, below are the details of transfer of dividend amounts to IEPF:

Dividend for the Financial Year ended	Date of Dividend Declaration	Due Date for Transfer
31.03.2017	11.08.2017	17.09.2024
31.03.2018	13.08.2018	19.09.2025
31.03.2019	13.08.2019	19.09.2026
31.03.2020	Not Applicable	Not Applicable
31.03.2021	Not Applicable	Not Applicable
31.03.2022	Not Applicable	Not Applicable
31.03.2023	Not Applicable	Not Applicable

# 19. VOTING

All persons whose names are recorded in the Register of Members or in the Register of Beneficial Owners maintained by the Depositories as on the cut-off date, i.e., August 6, 2024, only shall be entitled to vote at the Annual General Meeting by availing the facility of remote e-voting or by voting at the AGM.

Any person becoming a Member of the Company after the Notice of the Meeting is sent out through e-mail and holds shares as on the cut-off date i.e. July 12, 2024, may obtain the User ID and Password by sending a request to <a href="mailto:helpdesk.evoting@cdslindia.com">helpdesk.evoting@cdslindia.com</a> and can exercise their

voting rights through remote e-voting by following the instructions listed hereinbelow or by voting facility provided during the meeting.

Pursuant to the provisions of Section 108 of the Companies Act, 2013 read with Rule 20 of the Companies (Management and Administration) Rules, 2014 (as amended) and Regulation 44 of SEBI Listing Regulations (as amended) and MCA Circulars, the Company is providing facility of remote e-voting to its Members in respect of the businesses to be transacted at the AGM. For this purpose, the Company has entered into an agreement with Central Depository Services (India) Limited ("CDSL") for facilitating voting through electronic means, as the authorized e-Voting's agency. The facility of casting votes by Members using remote e-voting as well as the e-voting system on the date of the AGM will be provided by CDSL.

The Members who have cast their vote by remote e-voting prior to the AGM may also attend / participate in the AGM but shall not be entitled to cast their vote again.

#### **RESULTS OF E-VOTING**

- a. Mr. Kalidas Vanjpe, Practicing Company Secretary, (Membership No. FCS 7132) or failing him Mr. Ashok Ramani (Membership No. FCS 6808) of M/s. A. N. Ramani & Co. LLP, Company Secretaries have been appointed as the Scrutinizers to scrutinize the remote e-voting process as well as the e-voting process to be conducted at the AGM, in a fair and transparent manner.
- b. The Scrutinizer, after scrutinizing the e-voting completed at the Meeting and through remote e-voting will not later than 48 (Forty-Eight) hours of conclusion of the Meeting, make the Scrutinizer's Report and submit the same to the Chairperson or a person duly authorised by the Chairperson. The Results shall be declared within 48 (Forty-Eight) hours after the conclusion of the AGM.
- c. The Results declared along with the consolidated Scrutinizer's Report shall be placed on the website of the Company, viz., <a href="www.godrejindustries.com">www.godrejindustries.com</a> immediately after the Results are declared and will simultaneously be communicated to CDSL, viz., <a href="www.evotingindia.com">www.evotingindia.com</a> and the Stock Exchanges, viz., BSE Limited and the National Stock Exchange of India Limited, where the Equity Shares of the Company are listed.
- d. Voting Rights shall be reckoned on the paid-up value of equity shares registered in the name of the Members as on the cut-off date i.e., August 6, 2024. A person, whose name is recorded in the Register of Members or in the Register of beneficial owners (in case of electronic shareholding) maintained by the depositories as on the cut-off date, i.e., Tuesday, August 6, 2024, only shall be entitled to avail the facility of remote e-voting.
- e. Any person, who acquires shares of the Company and becomes a Member of the Company after dispatch of the Notice and is holding shares as of the cut-off date, i.e., **Tuesday, August 6, 2024**, may obtain the login details in the manner as mentioned below.

### THE INSTRUCTIONS FOR MEMBERS VOTING ELECTRONICALLY ARE AS UNDER:

The voting period begins on Friday, August 9, 2024 at 9:00 a.m. (IST) and ends on Monday, August 12, 2024, at 5:00 p.m. (IST). During this period Shareholders of the Company, holding shares either in physical form or in dematerialized form, as on the cut-off date, i.e., Tuesday, August 6, 2024, may cast their vote electronically. The e-voting module shall be disabled by CDSL for voting thereafter.

- A. The details of the process and manner for e-Voting and joining virtual meeting for Individual shareholders & Members holding shares in dematerialized form:
- Pursuant to SEBI Circular No. SEBI/HO/CFD/CMD/CIR/P/2020/242 dated December 9, 2020 and the provisions contained in Regulation 44 of Securities and Exchange Board of India (Listing Obligations and Disclosure Requirements) Regulations, 2015, listed entities are required to provide remote e-voting facility to its shareholders, in respect of all shareholders' resolutions to increase participation by the public non-institutional shareholders / retail shareholders.
- In order to increase the efficiency of the voting process, pursuant to a public consultation, it has been decided to enable e-voting to all the demat account holders, by way of a single login credential, through their demat accounts / websites of Depositories / Depository Participants. Demat account holders would be able to cast their vote without having to register again with the E-voting service providers (ESPs), thereby, not only facilitating seamless authentication but also enhancing ease and convenience of participating in e-voting process.
- In terms of SEBI Circular No. SEBI/HO/CFD/CMD/CIR/P/2020/242 dated December 9, 2020, on e-Voting facility being provided by Listed entities, Individual shareholders holding securities in demat mode are allowed to vote through their demat account maintained with Depositories and Depository Participants. Shareholders are advised to update their mobile number and Email Id in their Demat accounts in order to access e-Voting facility.

Pursuant to aforesaid SEBI Circular, Login method for e-Voting and joining virtual meeting for Individual Shareholders holding securities in Demat mode is given below:

Type of Shareholders	Login Method
Individual Shareholders holding securities in Demat mode with CDSL Depository	<ol> <li>Members who have opted for CDSL Easi / Easiest facility, can login through their existing User ID and Password. Option will be made available to reach e-Voting page without any further authentication.         The Members who want to login to Easi / Easiest are requested to visit CDSL website at <a href="www.cdslindia.com">www.cdslindia.com</a> and click on "Login" icon and select "New System Myeasi" Tab.</li> </ol> <li>After successful login to the Easi / Easiest facility, Member will be able to see the e-Voting option for eligible companies where the e-voting is in progress as per the information provided by Company. On clicking the "e-voting option", the Member will be able to see e-Voting page of the e-Voting service provider for casting their vote during the remote e-Voting period or joining virtual meeting &amp; voting during the meeting. Additionally, there are also links provided to access the system of all e-Voting Service Providers i.e. CDSL/ NSDL/KARVY/LINKINTIME, so that the Member can visit the e-Voting service providers' website directly.</li> <li>If the Member is not registered at Easi/Easiest facility, option to register is available at CDSL website at <a href="www.cdslindia.com">www.cdslindia.com</a> by clicking on "Login" icon &amp; selecting "New System Myeasi" Tab and then clicking on "Registration" option.</li> <li>Alternatively, the Member can directly access e-Voting page by providing Demat Account Number and PAN from an e-Voting link available on <a href="www.cdslindia.com">www.cdslindia.com</a> home page. The system will authenticate the Member by sending OTP on registered Mobile Number &amp; Email ID, as recorded in the Demat Account. After successful authentication, Member will be able to see the e-Voting option where the e-Voting is in progress and also able to directly access the system of all e-Voting Service Providers.</li>

Type of Shareholders	Login Method
Individual Shareholders holding securities in Demat mode with NSDL Depository	<ol> <li>Members who are already registered under the NSDL IDeAS facility, may please visit the e-Services website of NSDL.</li> <li>Open web browser by typing the following URL: <a href="https://eservices.nsdl.com">https://eservices.nsdl.com</a> either on a Personal Computer or on a mobile.</li> <li>Once the home page of e-Services is launched, click on the "Beneficial Owner" icon under "Login" which is available under 'IDeAS' section.</li> <li>A new screen will open. Member will have to enter User ID and Password. After successful authentication, Member will be able to see e-Voting services.</li> <li>Click on "Access to e-Voting" under e-Voting services and Member will be able to see e-Voting page.</li> <li>Click on company name or e-Voting service provider name and Member will be re-directed to e-Voting service provider website for casting their vote during the remote e-Voting period or joining virtual meeting &amp; voting during the meeting.</li> <li>If the Member is not registered for NSDL IDeAS e-Services, option to register is available at <a href="https://eservices.nsdl.com">https://eservices.nsdl.com</a>. Select "Register Online for IDeAS" Portal or click on <a href="https://eservices.nsdl.com/SecureWeb/IdeasDirectReg.jsp">https://eservices.nsdl.com/SecureWeb/IdeasDirectReg.jsp</a></li> <li>Visit the e-Voting website of NSDL.</li> <li>Open web browser by typing the following URL: <a href="https://www.evoting.nsdl.com/">https://www.evoting.nsdl.com/</a> either on a Personal Computer or on a mobile.</li> <li>Once the home page of e-Voting system is launched, click on the icon "Login" which is available under 'Shareholder/Member' section.</li> <li>A new screen will open. Members will have to enter User ID (i.e. sixteen digit demat account number held with NSDL), Password/OTP and a Verification Code as shown on the screen.</li> <li>After successful authentication, Member will be re-directed to NSDL Depository site wherein Member can see e-Voting page.</li> <l< td=""></l<></ol>
Individual Shareholders (holding securities in Demat mode) login through their Depository Participants	<ol> <li>Members can also login using the login credentials of their demat account through their Depository Participant registered with NSDL/CDSL for e-Voting facility.</li> <li>After Successful login, Member will be able to see e-Voting option.</li> <li>Once Member clicks on e-Voting option, Member will be re-directed to NSDL/CDSL Depository site after successful authentication, wherein Member can see e-Voting feature.</li> <li>Click on company name or e-Voting service provider name and Member will be re-directed to e-Voting service provider website for casting their vote during the remote e-Voting period or joining virtual meeting &amp; voting during the meeting.</li> </ol>

Important note: Members who are unable to retrieve User ID/ Password are advised to use Forget User ID and Forget Password option available at abovementioned websites.

Helpdesk for Individual Shareholders holding securities in demat mode for any technical issues related to login through Depository, i.e. CDSL and NSDL

Login type	Helpdesk details
Individual Shareholders holding securities in Demat mode with CDSL	Members facing any technical issue in login can contact CDSL helpdesk by sending a request at <a href="helpdesk.evoting@cdslindia.com">helpdesk.evoting@cdslindia.com</a> or contact at toll free no.: 1800 22 55 33.
· · · · · · · · · · · · · · · · · · ·	Members facing any technical issue in login can contact NSDL helpdesk by sending a request at <a href="mailto:evoting@nsdl.com">evoting@nsdl.com</a> or call at: 022 - 4886 7000 and 022 - 2499 7000

- B. The details of the process and manner for remote e-voting and joining virtual meeting for Non-Individual Shareholders holding securities in Demat Form and Shareholders holding securities in Physical Form, are explained herein below:
- i. The Members may please log on to the e-voting website at www.evotingindia.com.
- ii. Click on "SHAREHOLDERS" module.
- iii. Now Enter the User ID
  - For CDSL: 16 digits beneficiary ID,
  - For NSDL: 8 Character DP ID followed by 8 Digits Client ID,
  - Members holding shares in Physical Form should enter Folio Number registered with the Company.
- iv. Next enter the Image Verification as displayed and Click on "LOGIN".
- v. If Members are holding shares in Demat form and had logged on to <a href="www.evotingindia.com">www.evotingindia.com</a> and voted on an earlier e-voting of any company, then their existing password is to be used.
- vi. If Members are a first-time user, follow the steps given below:

For Members holding shares in Demat Form (other than individual shareholders) and Members holding shares in Physical Form	
PAN	<ul> <li>Enter 10-digit alpha-numeric PAN issued by Income Tax Department (Applicable for both demat shareholders as well as physical shareholders)</li> <li>Members who have not updated their PAN with the Company/Depository Participant are requested to use the sequence number sent by Company/RTA or contact Company/RTA.</li> </ul>
Dividend Bank Details OR Date of Birth (DOB)	<ul> <li>Enter the Dividend Bank Details or Date of Birth (in dd/mm/yyyy format) as recorded in demat account or in the company records in order to login.</li> <li>If both the details are not recorded with the depository or company, please enter the Member ID / Folio Number in the Dividend Bank details field as mentioned in instruction (iii).</li> </ul>

- vii. After entering these details appropriately, click on "SUBMIT" tab.
- viii. Members holding shares in physical form will then directly reach the Company selection screen. However, Members holding shares in demat form will now reach 'Password Creation' menu wherein they are required to mandatorily enter their login password in the new password field. Kindly note that this password is to be also used by the demat holders for voting for resolutions of any other company on which they are eligible to vote, provided that company opts for e-voting through CDSL platform. It is strongly recommended not to share password with any other person and take utmost care to keep the password confidential.
- ix. For Members holding shares in physical form, the details can be used only for e-voting on the resolutions contained in this Notice.
- x. Click on the EVSN: GODREJ INDUSTRIES LIMITED.
- xi. On the voting page, Members will see "RESOLUTION DESCRIPTION" and against the same the option "YES/NO" for voting. Select the option YES or NO as desired. The option 'YES' implies that Members assent to the Resolution and option 'NO' implies that Members dissent to the Resolution.
- xii. Click on the "RESOLUTIONS FILE LINK" if Members wish to view the entire Resolution details.

- xiii. After selecting the resolution, Members have decided to vote on, click on "SUBMIT". A confirmation box will be displayed. If Members wish to confirm their vote, click on "OK", else to change their vote, click on "CANCEL" and accordingly modify their vote.
- xiv. Once Members "CONFIRM" their vote on the resolution, Members will not be allowed to modify their vote.
- xv. Members can also take a print of the votes cast by clicking on "Click here to print" option on the Voting page.
- xvi. If a Demat account holder has forgotten the login password, then Enter the User ID and the image verification code and click on "Forgot Password" and enter the details as prompted by the system.
- xvii. There is also an optional provision to upload Board Resolution (BR) / Power of Attorney (POA), if any uploaded, which will be made available to scrutinizer for verification.

#### xviii. Note for Non - Individual Shareholders and Custodians

- Non-Individual shareholders (i.e. other than Individuals, HUF, NRI etc.) and Custodians are required to log on to <a href="www.evotingindia.com">www.evotingindia.com</a> and register themselves as "CORPORATES".
- A scanned copy of the Registration Form bearing the stamp and sign of the entity should be emailed to <a href="mailto:helpdesk.evoting@cdslindia.com">helpdesk.evoting@cdslindia.com</a>.
- After receiving the login details, a Compliance User should be created using the admin login and password. The Compliance User would be able to link the account(s) for which they wish to vote on.
- The list of accounts linked in the login will be mapped automatically & can be delinked in case of any wrong mapping.
- It is mandatory that, a scanned copy of the Board Resolution and Power of Attorney (POA) which they have issued in favour of the Custodian, if any, should be uploaded in PDF format in the system for the scrutinizer to verify the same.
- Alternatively, Non-Individual Shareholders are required to mandatorily send the relevant Board Resolution/ Authority Letter etc. together with attested specimen signature of the duly authorized signatory who are authorized to vote, to the Scrutinizer and to the Company at helpdesk.evoting@cdslindia.com / investor@godrejinds.com, if they have voted from individual tab & not uploaded same in the CDSL e-voting system for the scrutinizer to verify the same.

In case of any queries or issues regarding attending AGM and e-Voting from the CDSL e-Voting System, you can write an email to <a href="helpdesk.evoting@cdslindia.com">helpdesk.evoting@cdslindia.com</a> or contact at toll free no.: 1800 22 55 33.

All grievances connected with the facility for voting by electronic means may be addressed to Mr. Rakesh Dalvi, Sr. Manager, Central Depository Services (India) Limited (CDSL), A Wing, 25<sup>th</sup> Floor, Marathon Futurex, Mafatlal Mill Compounds, N M Joshi Marg, Lower Parel (East), Mumbai - 400013 or send an email to <a href="mailto:helpdesk.evoting@cdslindia.com">helpdesk.evoting@cdslindia.com</a> or call toll free no.: 1800 22 55 33.

# C. <u>INSTRUCTIONS FOR MEMBERS VOTING ELECTRONICALLY DURING THE AGM ARE AS</u> UNDER:

- a. The procedure for e-Voting on the day of the AGM is same as the instructions mentioned above for Remote e-voting.
- b. The link for VC/OAVM to attend meeting will be available where the EVSN of Company will be displayed after successful login as per the instructions mentioned above for Remote e-voting.
- c. Only those Members, who are present in the AGM through VC/OAVM facility and have not cast their vote on the Resolutions through remote e-Voting and are otherwise not barred from doing so, shall be eligible to vote through e-Voting system available during the AGM.
- d. If any Votes are cast by the Members through the e-voting available during the AGM and if the same Members have not participated in the Meeting through VC/OAVM facility, then the votes cast by such Members shall be considered invalid as the facility of e-voting during the Meeting is available only to the Members attending the Meeting.
- e. Members who have voted through remote e-voting will be eligible to attend the AGM. However, they will not be eligible to vote at the AGM.

# D. <u>INSTRUCTIONS FOR MEMBERS ATTENDING THE AGM THROUGH VC/OAVM ARE AS</u> UNDER:

- a. Member will be provided with a facility to attend the AGM through VC/OAVM through the CDSL e-Voting system.
- b. Members may access the same at <u>www.evotingindia.com</u> under Shareholders / Members login by using the remote e-voting credentials. The link for VC/OAVM will be available in Shareholder / Members login where the EVSN of Company will be displayed. Click on live streaming appearing beside the EVSN.
- c. The Members can join the AGM in the VC/OAVM mode 15 (Fifteen) minutes before the scheduled time of the commencement of the Meeting by following the procedure mentioned in the Notice. The facility of participation at the AGM through VC/OAVM will be made available to the Members on first come first served basis.
- d. Members are encouraged to join the Meeting through Laptops / iPads for better experience.

#### Suggested System requirements for best VC experience:

Internet connection – broadband, wired or wireless (3G/4G/LTE or above), with a speed of 5 Mbps or more Microphone and speakers – built-in or USB plug-in or wireless Bluetooth.

#### **Browser**

Google Chrome: Version 72 or latest Mozilla Firefox: Version 72 or latest Microsoft Edge Chromium: Version 72 or latest Safari: Version 11 or latest Internet explorer: Not Supported

Please note that Participants Connecting from Mobile Devices or Tablets or through Laptop connecting via Mobile Hotspot may experience Audio/Video loss due to Fluctuation in their respective network. It is therefore recommended to use Stable Wi-Fi or LAN Connection to mitigate any kind of aforesaid glitches.

# E. <u>PROCESS FOR MEMBERS WHOSE EMAIL/MOBILE NUMBER ARE NOT REGISTERED WITH</u> THE COMPANY/DEPOSITORIES:

- a. For Physical Shareholders Please provide necessary details like Folio No., Name of shareholder, scanned copy of the share certificate (front and back), PAN (self-attested scanned copy of PAN card), AADHAR (self-attested scanned copy of Aadhar Card) by email to Company at <a href="mailto:investor@godrejinds.com">investor@godrejinds.com</a> / RTA at <a href="mailto:helpdesk@computechsharecap.in">helpdesk@computechsharecap.in</a>
- b. For Demat Shareholders Please update your email id & mobile number with your respective Depository Participant (DP).
- c. For Individual Demat Shareholders Please update your email id & mobile number with your respective Depository Participant (DP) which is mandatory while e-Voting & joining virtual meetings through Depository.

# 20. PROCEDURE TO RAISE QUESTIONS / SEEK CLARIFICATIONS WITH RESPECT TO ANNUAL REPORT AT THE ENSUING $36^{TH}$ AGM OF THE COMPANY

- As the AGM is being conducted through VC / OAVM, for the smooth conduct of proceedings of the AGM, Members are encouraged to express their views / send their queries in advance mentioning their name, Demat account number / folio number, email id, mobile number to investor@godrejinds.com. Questions / queries received by the Company till 5:00 p.m. (IST) on Friday, August 9, 2024, shall only be considered and responded to during the AGM.
- Members who would like to express their views or ask questions during the AGM may register themselves as a speaker by sending their request from their registered email address mentioning their name, DP ID and Client ID/folio number, PAN, mobile number to <a href="mailto:investor@godrejinds.com">investor@godrejinds.com</a> from Wednesday, July 31, 2024 (9:00 a.m. IST) to Friday, August 9, 2024 (5:00 p.m. IST). Those Members who have registered themselves as a speaker will only be allowed to express their views / ask questions during the Meeting.
- The Company reserves the right to restrict the number of questions and number of speakers, as appropriate for smooth conduct of the AGM, depending on availability of time.

Members who need assistance before or during the AGM, can contact CDSL by sending an email to <a href="mailto:helpdesk.evoting@cdslindia.com">helpdesk.evoting@cdslindia.com</a> or call 1800 22 55 33.

21. The Resolutions shall be deemed to be passed on the date of the Meeting, i.e. on Tuesday, August 13, 2024, subject to receipt of the requisite number of votes in favour of the Resolutions.

Date and Place: May 17, 2024, Mumbai

### Registered Office:

Godrej One, Pirojshanagar,

Eastern Express Highway, Vikhroli (East),

Mumbai-400 079, Maharashtra.

Tel.: +91 22 2518 8010 Fax: +91 22 2518 8066

Website: <a href="www.godrejindustries.com">www.godrejindustries.com</a>
Email: <a href="mailto:investor@godrejinds.com">investor@godrejinds.com</a>
CIN: L24241MH1988PLC097781

By Order of the Board of Directors of Godrej Industries Limited

Tejal Jariwala Company Secretary & Compliance Officer (FCS 9817)

# EXPLANATORY STATEMENT PURSUANT TO SECTION 102(1) OF THE COMPANIES ACT, 2013.

The following Explanatory Statement sets out all the material facts relating to the Special businesses mentioned under Item Nos. 3 to 5 of the accompanying Notice dated May 17, 2024.

#### ITEM NO. 3

Ms. Monaz Noble was appointed as a "Non-Executive Independent Director" of the Company for a term of 5 (Five) consecutive years, i.e., from May 1, 2020 to April 30, 2025. It is proposed to reappoint her for a second term with effect from May 1, 2025 up to April 30, 2030.

The Nomination and Remuneration Committee and the Board of Directors of the Company have, vide resolutions passed at their respective Meetings on May 17, 2024, recommended and approved, the re-appointment of Ms. Monaz Noble as the "Non-Executive Independent Director" of the Company in terms of applicable provisions of the SEBI (Listing Obligations and Disclosure Requirements), Regulations, 2015 ("Listing Regulations"), Sections 149, 150 and 152, Schedule IV and other applicable provisions, if any, of the Act read with the Companies (Appointment and Qualification of Directors) Rules, 2014 (including any statutory amendment(s) or modification(s) thereto or enactment(s) or re-enactment(s) thereof for the time being in force), to hold office for the second consecutive term commencing from May 1, 2025 to April 30, 2030, not liable to retire by rotation, subject to the approval of the Members.

The Company has received the consent from Ms. Monaz Noble and also her declaration confirming that she is not disqualified from being re-appointed as a Director in terms of Section 164 of the Act and that she meets the criteria of independence as provided under Section 149(6) of the Act as well as Regulation 16(1)(b) of the SEBI Listing Regulations.

She has also confirmed that she is not debarred from holding office of Director by virtue of any SEBI order or any such authority.

A copy of the draft letter of appointment in respect of Independent Director setting out the terms and conditions would be available electronically for inspection by the Members on the website of the Company at <a href="https://www.godrejindustries.com">www.godrejindustries.com</a>.

This Explanatory Statement may also be regarded as a disclosure under Regulation 36(3) of the Listing Regulations. A brief profile of Ms. Monaz Noble along with detailed disclosure in terms of Regulation 36(3) of the Listing Regulations and Secretarial Standard - 2 on General Meetings (SS-2) issued by the Institute of Company Secretaries of India, is given elsewhere in this Notice.

Ms. Monaz Noble is independent of the Management of the Company and in the opinion of the Board of Directors of the Company, she fulfils the conditions specified in the Companies Act, 2013 and the Rules framed thereunder and the SEBI Listing Regulations for re-appointment as an Independent Director of the Company.

Other than Ms. Monaz Noble, none of the Directors, Key Managerial Personnel of the Company or their relatives are in any way, concerned or interested, financially or otherwise, in the aforementioned ITEM NO. 3 of this Notice.

The Board recommends the **SPECIAL RESOLUTION** as set out at **ITEM NO. 3** of the accompanying Notice for approval by the Members.

## ITEM NO. 4

The Members had re-appointed Ms. Tanya Dubash as "Whole Time Director" at their 33rd Annual General Meeting held on August 13, 2021, for a period of 3 (Three) years commencing from April 1, 2022, to March 31, 2025. The tenure of Ms. Tanya Dubash will end on March 31, 2025. It is proposed to re-appoint Ms. Tanya Dubash as "Whole Time Director" of the Company, to be designated as "Executive Director and Chief Brand Officer", who would hold the office for a period of 3 (Three) years commencing from April 1, 2025, up to March 31, 2028, subject to approval of the Shareholders.

The Nomination and Remuneration Committee and the Board of Directors of the Company had, vide resolutions passed at their respective Meetings on May 17, 2024, recommended and approved, the re-appointment of Ms. Tanya Dubash.

The Company has received the consent from Ms. Tanya Dubash to act as "Director" along with her declaration confirming that she is not disqualified from being appointed as a Director in terms of Section 164 of the Companies Act, 2013. She has also confirmed that she is not debarred from holding office of Director by virtue of any SEBI order or any other such authority.

This Explanatory Statement may also be regarded as a disclosure under Regulation 36(3) of the Listing Regulations

A brief profile of Ms. Tanya Dubash along with detailed disclosure in terms of Regulation 36(3) of the Listing Regulations and Secretarial Standard - 2 on General Meetings (SS-2) issued by the Institute of Company Secretaries of India, is given elsewhere in this Notice.

The proposed remuneration and terms and conditions of appointment of Ms. Tanya Dubash is as given below:

- a. The Whole Time Director shall perform its duties subject to the superintendence, control and direction of the Board of Directors of the Company.
- b. In consideration of the performance of its duties, the Whole Time Director shall be entitled to receive remuneration as stated herein below.

This resolution does not constitute as Related Party Transaction(s) under the provisions of Section 188 of the Companies Act, 2013 read with the Companies (Meetings of Board and its Powers) Rules, 2014. This resolution, though Related Party Transaction under Listing Regulations and applicable accounting standards, is not material related party transaction(s). The remuneration payable to Ms. Tanya Dubash is given below:

The following additional information as per item (iv) of third proviso of Section II of Part II of Schedule V to the Companies Act, 2013 is given below:

## i. Fixed Compensation:

Fixed Compensation shall include Basic Salary and the Company's Contribution to Provident Fund and Gratuity Fund. The Basic Salary shall be upto ₹3,00,00,000/- p.a., payable monthly. The Annual Basic Salary and increments will be decided by the Nomination and Remuneration Committee / Board of Directors depending on the performance of the Whole Time Director, the profitability of the Company and other relevant factors.

## ii. Performance Linked Variable Remuneration (PLVR):

Performance Linked Variable Remuneration according to the Scheme of the Company for each of the financial years as may be decided by the Nomination and Remuneration Committee /

Board of Directors of the Company based on Profits or other parameters and other relevant factors and having regard to the performance of the Whole Time Director for each year, which shall not exceed ₹12,00,00,000/- p.a.

# iii. Flexible Compensation:

In addition to the Fixed Compensation and PLVR, the Whole Time Director shall be entitled to the following allowances, perquisites, benefits, facilities and amenities as per the Policy / Rules of the Company and subject to the relevant provisions of the Companies Act, 2013 (collectively called "perquisites and allowances").

These perquisites and allowances may be granted to the Whole Time Director in the manner as the Board may decide as per the Policy/Rules of the Company.

- Housing (i.e. Unfurnished residential accommodation OR House Rent Allowance at 85% of Basic Salary)
- Furnishing at residence;
- Supplementary Allowance;
- Leave Travel Assistance;
- Payment/reimbursement of domiciliary medical expenses for self and family;
- Payment/reimbursement of food vouchers, fuel reimbursement;
- Company cars with drivers for official use, provision of telephone(s) at residence; payment/reimbursement of expenses thereof;
- Housing Loan and contingency loan as per rules of the Company. These loans shall be subject to necessary approval(s), if any;
- Earned/privilege leave, on full pay and allowance, not exceeding 30 days in a financial year. Encashment/ accumulation of leave will be permissible in accordance with the Rules specified by the Company. Casual/Sick leave as per the rules of the Company;
- Such other perquisites and allowances as per the policy/rules of the Company in force and/ or as may be approved by the Board from time to time.

The maximum cost to the Company for the aggregate of the allowances for the Whole Time Director shall be ₹6,00,00,000/- p.a., payable monthly; plus cars (including driver's salary, fuel, maintenance and other incidental expenses); plus housing (i.e. unfurnished residential accommodation OR House Rent Allowance at 85% of Basic Salary). In addition to the above, the Whole Time Director shall be eligible for club facilities, group insurance cover, group hospitalization cover, and/or any other allowances, perquisites and facilities as per the Rules of the Company.

#### Explanation:

- a. For Leave Travel Assistance and reimbursement of medical and hospitalization expenses, 'family' means spouse, dependent children and dependent parents;
- b. Perquisites shall be evaluated at actual cost or if the cost is not ascertainable the same shall be valued as per Income Tax Rules.

# iv. Overall Remuneration:

The aggregate of salary and perquisites as specified above or paid additionally to the Whole Time Director in accordance with the rules, which the Board may in its absolute discretion pay to the Whole Time Director from time to time, shall be in compliance with the provisions of Section 197 read with Schedule V and all other applicable provisions, if any of the Companies Act, 2013 (including any statutory modification(s) or re-enactment thereof, for the time being in force). Further, the remuneration payable to Ms. Tanya Dubash, may exceed the limits prescribed under

Regulation 17(6)(e) of the Listing Regulations, in any year during the tenure of her appointment as the Whole Time Director of the Company.

#### v. Loans:

- a. Granting of loans according to Company's Scheme subject to necessary approval(s), if applicable.
- b. Continuation of Loans, if already availed.

#### Notes:

- I. Unless otherwise stipulated, for the purpose of the above, the perquisites shall be evaluated as per Income Tax Rules wherever actual cost cannot be determined.
- II. Notwithstanding the foregoing, where in any Financial Year during the currency of the tenure of the Whole Time Director, the Company has no profits or its profits are inadequate, the remuneration by way of salary, commission and perquisites shall be paid in compliance with the provisions of the Companies Act, 2013.
- III. The limits specified above are the maximum limits and the Nomination and Remuneration Committee / Board may in its absolute discretion pay to the Whole Time Director a lower remuneration and revise the same from time to time within the maximum limits stipulated above.
- IV. In the event of any re-enactment or re-codification of the Companies Act, 2013 or the Income Tax Act, 1961 or amendments thereto, the foregoing shall continue to remain in force and the reference to various provisions of the Companies Act, 2013 or the Income Tax Act, 1961 shall be deemed to be substituted by the corresponding provisions of the new Act or the amendments thereto or the Rules and notifications issued there under.
- V. If at any time the Whole Time Director ceases to be in the employment of the Company for any cause whatsoever, she shall cease to be the Whole Time Director of the Company.
- VI. The Whole Time Director is appointed by virtue of his employment in the Company and his appointment is subject to the provisions of Section 167 of the Companies Act, 2013 while at the same time the Whole Time Director is not liable to retire by rotation. The appointment is terminable by giving three months' notice in writing on either side.

The Board of Directors are of the view that the re-appointment of Ms. Tanya Dubash as the Whole Time Director of the Company will be beneficial to the operations of the Company and the remuneration payable to her is commensurate with her abilities and experience and accordingly the Board recommends the SPECIAL RESOLUTION at Item No. 4 of the accompanying Notice for approval by the Members of the Company.

In compliance with the provisions of Sections 196, 197 and other applicable provisions of the Companies Act, 2013, read with Schedule V to the Act, the terms of remuneration specified above are now being placed before the Members for their approval.

The following additional information as per item (iv) of third proviso of Section II of Part II of Schedule V to the Companies Act, 2013 is given below:

#### I. General Information:

#### 1. Nature of Industry

The Company is engaged in the business of manufacturing and marketing of oleochemicals, their precursors and derivatives, bulk edible oils, estate management and investment activities.

- 2. Date or expected date of commencement of commercial production: March, 1988.
- 3. In case of new companies expected date of commencement of activities as per project approved by financial institutions appearing in the prospectus: Not Applicable as the Company is an existing Company.

## 4. Financial Performance based on given indicators:

(₹ in Crore)

Particulars	FY 2023-24	FY 2022-23
Total Income	3,112.53	4,556.96
Expenditure other than Interest and Depreciation	2,645.78	3,767.8
Profit Before Interest, Depreciation and Tax	466.75	789.16
Interest (Net)	582.39	477.63
Profit Before Depreciation and Tax	(115.64)	311.53
Depreciation	86.88	78.96
Profit Before Tax	(202.52)	232.57
Provision for Tax	0	0
Provision for Deferred Tax	0	0
Net Profit	(202.52)	232.57

# 5. Foreign Investments and Collaborations:

The Company has not made any Foreign Investments and neither entered into any collaborations during the last Financial Year.

## II. Information about the Appointee:

#### 1. Background Details:

Ms. Tanya Dubash serves as the Executive Director and Chief Brand Officer of Godrej Industries and is responsible for the Godrej Group's brand and communications function, including guiding the Godrej Masterbrand. Tanya is a Director on the Boards of Godrej Industries Limited, Godrej Consumer Products Limited and Godrej Agrovet Limited. She also serves on the boards of Britannia, Escorts and India@75. She also served on the Board of the Bharatiya Mahila Bank between November 2013 and May 2015. Tanya was a trustee of Brown University between 2012 and 2018 and on the Watson Institute Board of Overseers between 2013 and 2016.

Tanya was recognized by the World Economic Forum as a Young Global Leader in 2007. She is AB cum laudé, Economics & Political Science, Brown University, and an alumna of the Harvard Business School.

# 2. Past remuneration:

During the Financial Year ended March 31, 2024, ₹9,18,05,572/- was paid as remuneration to Ms. Tanya Dubash.

## 3. Recognition and Awards:

Ms. Tanya Dubash was recognized by the World Economic Forum as a Young Global Leader in 2007.

# 4. Job Profile and her Suitability:

Ms. Tanya Dubash is on the board of several Godrej Group companies including Godrej Consumer Products Limited and Godrej Agrovet Limited. As an Executive Director & Chief Brand Officer, she is charged with the responsibility of enhancing the value of the Godrej Brand and evolving the Group to a more Brand driven organization. She heads the Strategic Marketing Group (SMG) that guides the Godrej Masterbrand and portfolio strategy and chairs a Marketing Council comprising of Group Marketing Heads. She also heads Corporate Communications and Media for the Group.

### 5. Remuneration Proposed:

Remuneration proposed to Ms. Tanya Dubash is in the basic scale of up to ₹3,00,00,000/- p.a., payable monthly and other perquisites, allowances, other benefits etc. respectively, as fully set out herein above.

6. Comparative remuneration profile with respect to industry, size of the Company, profile of the position and person (in case of expatriates the relevant details would be with respect to the country of her origin):

Taking into consideration the size of the Company, the profile, knowledge, skills and responsibilities shouldered by Ms. Tanya Dubash, the remuneration proposed to be paid to her is commensurate with the remuneration packages paid to their similar counterparts in other companies.

7. Pecuniary relationship directly or indirectly with the Company or relationship with the managerial personnel:

Besides the remuneration proposed to be paid to Ms. Tanya Dubash, she does not have any other pecuniary relationship with the Company or relationships with any other managerial personnel and Directors except that Ms. Tanya Dubash is the daughter of Mr. Adi Godrej, Chairman Emeritus and sibling of Mr. Pirojsha Godrej, Director.

## III. Other Information:

Reasons of loss or inadequate profits:	Godrej Industries Limited (GIL) has interest in various businesses directly and through its subsidiaries and associates. GIL including its subsidiaries and associates
Steps taken or proposed to be taken for improvement:	has presence in oleochemicals, property development, oil palm plantation, animal feeds and agroproducts, poultry, personal care and household care, etc. While GIL's investments in Group Companies are strategic investments, GIL does encash
Expected increase in productivity and profits in measurable terms:	some of the value created from time to time by sale of such investments resulting in profits on sale of investments. This profit is to be necessarily excluded from the calculations for determining the net profits under Section 198 of the Companies Act, 2013 in order to ascertain the limit for overall maximum managerial remuneration. If GIL was allowed to consider such profits (e.g. profit on sale of investments), the Company may be well within its limit.

Other than Ms. Tanya Dubash and Mr. Pirojsha Godrej (sibling of Ms. Tanya Dubash), none of the Directors, Key Managerial Personnel of the Company or their relatives are in any way, concerned or interested, financially or otherwise, in the resolution set out in Item No. 4.

The Board of Directors is of the opinion that the aforesaid proposal is in the best interest of the Company and hence, the Board recommends passing of the SPECIAL RESOLUTION set forth in ITEM NO. 4 for approval of the Members.

## ITEM NO. 5

The Board of Directors of the Company, based on recommendation of the Audit Committee, has re-appointed M/s. R. Nanabhoy & Co., Cost Accountants, Mumbai, as the "Cost Auditors" of the Company for the Financial Year 2024-25, pursuant to Section 148 and other applicable provisions of the Act, the Companies (Audit and Auditors) Rules, 2014 and the Companies (Cost Records and Audit) Rules, 2014, at its Meeting held on May 17, 2024.

In terms of the provisions of Section 148(3) of the Companies Act, 2013 read with the Companies (Audit and Auditors) Rules, 2014, the remuneration payable to the Cost Auditors must be ratified by the Members of the Company. Accordingly, consent of the Members is sought for the remuneration payable to the Cost Auditors. Therefore, pursuant to Rule 14 of the Companies (Audit and Auditors) Rules, 2014, the remuneration of ₹4,63,450/- (Rupees Four Lakh Sixty Three Thousand Four Hundred and Fifty Only) per annum, exclusive of applicable tax(es) and reimbursement of out - of - pocket expenses, if any, payable to the Cost Auditors, as recommended by the Audit Committee and approved by the Board of Directors, shall require subsequent ratification by the Members.

Based on the certification received from the Cost Auditors, it may be noted that: -

- a. the Cost Auditors do not suffer from any disqualifications as specified under Section 141(3) of the Act;
- b. their appointment is in accordance with the limits specified in Section 141(3)(g) of the Act;
- c. none of their Partners is in the whole-time employment of any Company; and
- d. they are an independent firm of Cost Accountants holding valid certificate of practice and are at arm's length relationship with the Company, pursuant to Section 144 of the Act.

None of the Directors / Key Managerial Personnel of the Company / their relatives is, in any way, concerned or interested, financially or otherwise, in the proposed Resolution set out in Item No. 5.

The Board recommends passing of the ORDINARY RESOLUTION set forth in ITEM NO. 5 for approval of the Members.

Date and Place: May 17, 2024, Mumbai

# Registered Office:

Godrej One, Pirojshanagar, Eastern Express Highway, Vikhroli (East), Mumbai-400 079, Maharashtra.

Tel.: +91 22 2518 8010 Fax: +91 22 2518 8066

Website: <a href="www.godrejindustries.com">www.godrejindustries.com</a> Email: <a href="mailto:investor@godrejinds.com">investor@godrejinds.com</a> CIN: L24241MH1988PLC097781 By Order of the Board of Directors of Godrej Industries Limited

Tejal Jariwala Company Secretary & Compliance Officer (FCS 9817)

# BRIEF RESUME OF DIRECTORS SEEKING APPOINTMENT/RE-APPOINTMENT

[Pursuant to Regulation 36(3) of the Securities and Exchange Board of India (Listing Obligations and Disclosure Requirements) Regulations, 2015 and Secretarial Standard on General Meetings (SS-2) issued by the Institute of Company Secretaries of India]

Name of the Director	Mr. Pirojsha Godrej	Ms. Tanya Dubash	Ms. Monaz Noble
DIN	00432983	00026028	03086192
Date of Birth	October 27, 1980	September 14, 1968	September 5, 1967
Age	43 years	55 years	56 years
Nationality	Indian	Indian	Indian
Date of appointment	April 1, 2022	August 1, 1996	May 1, 2020
Qualification	Bachelors' Degree in Economics, Wharton School, University of Pennsylvania.     Master's Degree in International Affairs, Columbia University's School of International & Public Affairs.     MBA, Columbia Business School, USA	AB, Economics & Political Science, Brown University, USA.,     Advanced Management Program, Harvard Business School.	Bachelor of Commerce Degree     Master of Management Studies with specialization in Finance from Mumbai University, India.     Associate Member of 'The Institute of Company Secretaries of India'     Associate Member of 'The Institute of Cost Accountants of India'
Nature of expertise in specific functional area	Management	Marketing	Finance and Governance
Relationship with other Directors, Manager and other Key Managerial Personnel of the Company inter-se	Son of Mr. Adi Godrej (Chairman Emeritus), Sibling of Ms. Tanya Dubash (Executive Director and Chief Brand Officer) and Nephew of Mr. Nadir Godrej (Chairman and Managing Director)	Daughter of Mr. Adi Godrej (Chairman Emeritus), sibling of Mr. Pirojsha Godrej (Non- Executive Director) and Niece of Mr. Nadir Godrej (Chairman and Managing Director)	None
Brief Profile / Resume of the Director	Pirojsha Godrej is the Executive Chairperson of Godrej Properties and Godrej Capital. Pirojsha graduated from the Wharton School of Business in 2002, completed his Masters in International Affairs from Columbia University in 2004, and an MBA from Columbia Business School in 2008. Pirojsha has led Godrej Properties through a phase of rapid growth culminating in it becoming the largest real estate developer in India by sales in FY 21. In 2020, 2021 and 2022, the Global Real Estate Sustainability Benchmark ranked Godrej Properties #1 globally amongst listed residential developers for its sustainability and governance practices.	Ms. Tanya Dubash serves as the Executive Director and Chief Brand Officer of Godrej Industries and is responsible for the Godrej Group's brand and communications function, including guiding the Godrej Masterbrand. Tanya is a Director on the Boards of Godrej Industries Limited, Godrej Consumer Products Limited and Godrej Agrovet Limited. She also serves on the boards of Britannia, Escorts and India@75. She also served on the Board of the Bharatiya Mahila Bank between November 2013 and May 2015. Tanya was a trustee of Brown University between 2012 and 2018 and on the Watson Institute Board of Overseers between 2013 and 2016.  Tanya was recognized by the World Economic Forum as a Young Global Leader in 2007. She is AB cum laudé, Economics & Political Science, Brown University, and an alumna of the Harvard Business School.	Monaz Noble is an accomplished finance leader with over 33 years of wide-ranging experience including on Board of listed MNC and Indian companies. She is on the Board of Ageas Federal Life Insurance Company Limited and Godrej Industries Limited as an Independent Director and as an Executive Director on the Board of Sandoz Private Limited. She works for Sandoz Private Limited as Global Competency Centre & Country Chief Financial Officer with effect from May 2023. As CFO Global Competency Centre (GCC) she is responsible to drive the finance agenda of Sandoz GCCs located at Hyderabad, Prague & Mexico and as Country CFO she is responsible to build strong governance and finance community in India. Prior to joining Sandoz, she worked with Novartis, and in her last role was CFO of Novartis Global Service Centre, Hyderabad responsible for strong financial leadership and governance.

Name of the Director	Mr. Pirojsha Godrej	Ms. Tanya Dubash	Ms. Monaz Noble
Brief Profile / Resume of the Director			She joined Novartis India Limited in 2010 and progressed through roles of increasing responsibilities in treasury, taxation, statutory audited accounts, M&A, and board governance. She was CFO of Novartis India Limited from October, 2013 to June, 2019 responsible for providing the Board and Audit Committee with guidance relating to finance and corporate governance, investor relations along with compliance to the Companies Act, Listing Agreement etc. She has been on the Board of Novartis India Limited as Whole-Time Director from June, 2016 to May, 2019 and as Non-Executive Director from June, 2019 to November, 2022. Monaz has also worked with Cadbury India Limited where she was the Company Secretary and held various responsibilities in treasury, tax, integrated portfolio management, board governance, investor relations, financial planning and international business development. Monaz started her career with Godrej Soaps Limited as management trainee where she worked in different capacities in the finance function. Throughout her career, she has led various M&A and legal entity structuring assignments, which has given her rich experience on the perspectives of regulators, management, and investors. She holds a Bachelor of Commerce Degree and Master of Management Studies with specialization in Finance from Mumbai University, India. She is also an Associate Member of The Institute of Company Secretaries of India and The Institute of Cost Accountants of India.
Terms and Conditions of appointment	Mr. Pirojsha Godrej is a 'Non - Executive Director' of the Company, liable to retire by rotation.  The other terms and conditions of his appointment will be as per the Nomination and Remuneration Policy of the Company.	Ms. Tanya Dubash is being re-appointed as "Whole Time Director" for a period of 3 (three) years commencing from April 1, 2025 to March 31, 2028.  The other terms and conditions of re-appointment forms part of the explanatory statement to the Notice of the 36 <sup>th</sup> Annual General meeting and are as per the Nomination and Remuneration Policy of the Company.	Ms. Monaz Noble is being re-appointed as a "Non-Executive Independent Director" for the second term commencing from May 1, 2025, to April 30, 2030.  The other terms and conditions of appointment forms part of the explanatory statement to the Notice of the 36 <sup>th</sup> Annual General meeting and are as per the Nomination and Remuneration Policy of the Company.
Directorship in Other listed entities	Godrej Properties Limited     Godrej Agrovet Limited     Godrej Consumer Products Limited	Godrej Agrovet Limited     Godrej Consumer Products Limited     Britannia Industries Limited     Escorts Kubota Limited	None
Directorship in Other Companies (excluding Listed Entities, Foreign Companies and Section 8 Companies)	Public Company: Godrej Housing Finance Limited Godrej Capital Limited Godrej Finance Limited  Private Companies: Godrej Fund Management and Investment Advisers Private Limited Ceres Developers Private Limited	Public Company: - Go Airlines (India) Limited - Godrej Seeds & Genetics Limited  Private Companies: - Godrej Holdings Private Limited - Innovia Multiventures Private Limited	Public Company:  - Ageas Federal Life Insurance Company Limited  Private Company: - Sandoz Private Limited

Name of the Director	Mr. Pirojsha Godrej	Ms. Tanya Dubash	Ms. Monaz Noble
Directorship in Other Companies (excluding Listed Entities, Foreign Companies and Sec- tion 8 Companies)	Private Companies: - Praviz Developers Private Limited - Karukachal Developers Private Limited - Eranthus Developers Private Limited - Swaddle Projects Private Limited - Swaddle Studios Private Limited		
Chairpersonships / Memberships of Committees held in Committees of Other Companies	Godrej Properties Limited  - Chairperson of Risk Management Committee  - Chairperson of Corporate Social Responsibility Committee  - Chairperson of Allotment Committee  - Chairperson of Environmental, Social and Governance Committee  - Member of Stakeholders' Relationship Committee  - Member of Management Committee  - Member of Management Committee  Godrej Agrovet Limited  Member of Management Committee  - Chairperson of Stakeholders' Relationship Committee  - Chairperson of Stakeholders' Relationship Committee  - Chairperson of Credit Committee  - Member of Nomination and Remuneration Committee  - Member of Asset Liability Management Committee  Godrej Finance Limited  - Chairperson of Credit Committee  - Chairperson of Stakeholders' Relationship Committee  - Member of Nomination and Remuneration Committee  - Member of Asset Liability Management Committee  Godrej Finance Limited  - Chairperson of Asset Liability Management Committee  - Chairperson of Asset Liability Management Committee  Godrej Fund Management and Investment Advisors Private Limited  - Member of Corporate Social Responsibility Committee  - Chairperson of Remuneration Committee	Godrej Consumer Products Limited:  - Member of Corporate Social Responsibility Committee  - Member of Management Committee  - Member of Stakeholders' Relationship Committee  - Member of ESG Committee  Escorts Kubota Limited:  - Member of Corporate Social Responsibility Committee  - Member of Nomination and Remuneration Committee  Britannia Industries Limited: Member of Strategy and Innovation Steering Committee  Godrej Seeds & Genetics Limited: Chairperson of Corporate Social Responsibility Committee	Ageas Federal Life Insurance Company Limited - Chairperson of Corporate Social Responsibility Committee & ESG Committee - Chairperson of Nomination and Remuneration Committee - Member of Audit Committee - Member of Policyholder Protection Committee
Names of the listed entities from which Director has resigned in the past 3 (Three) years	Mr. Pirojsha Godrej has not resigned from any Listed Company in the past 3 (Three) years.	Ms. Tanya Dubash has not resigned from any Listed Company in the past 3 (Three) years.	Ms. Monaz Noble has resigned from directorship of Novartis India Limited with effect from November 22, 2022.
No. of shares held by Director:			
By Self:	7,41,758 Equity Shares	7,41,755 Equity Shares	Nil
As a beneficial owner of:	1,15,07,016 Equity Shares (as Trustee of ABG Family Trust) 1,11,91,318 Equity Shares (as Trustee of PG Family Trust) 1,19,34,517 Equity Shares (as Trustee of TAD Family Trust) 1,19,34,518 Equity Shares (as Trustee of NG Family Trust) 1 Equity Share (as Trustee of PG Lineage Trust) 1 Equity Share (as Trustee of PG Children Trust) 1 Equity Share (as Trustee of NG Children Trust) 1 Equity Share (as Trustee of TAD Children Trust)	1,15,07,016 Equity Shares (as Trustee of ABG Family Trust) 1,19,34,517 Equity Shares (as Trustee of TAD Family Trust) 1 Equity Share (as Trustee of TAD Children Trust)	Nil

Name of the Director	Mr. Pirojsha Godrej	Ms. Tanya Dubash	Ms. Monaz Noble
Skills and abilities required for the Role as an Inde- pendent Director			Strategy & Business expertise, Market Expertise, Governance, Diversity of Prospectives
Justification for the Manner in which proposed appointee meets requirement (only in case of re-appointment of Independent Direc- tors)^	Not Applicable^	Not Applicable^	Given the vast experience and expertise possessed by Ms. Monaz Noble, the Nomination and Remuneration Committee and the Board of Directors have recommended her re-appointment for the second term.
Summary of Performance Evaluation Report (only in case of re-appointment of Independent Directors)^			The re-appointment of Ms. Monaz Noble as an Independent Director is based on the positive feedback received from the Individual Board Member Feedback Report which was generated as a part of the Board Effectiveness and Evaluation Process.
			The re-appointment is based on the recommendation of the Nomination and Remuneration Committee and Board of Directors.
Remuneration last drawn (in ₹)	Sitting Fees: ₹5,00,000/-	Managerial Remuneration: ₹9,18,05,572/-	Sitting Fees: ₹12,00,000/- Commission: ₹10,00,000/-
(during Financial Year 2023-24)			
Remuneration to be paid	Sitting fees for attending Board and Committee Meetings.	Please refer Explanatory Statement annexed to Notice of 36th AGM.	Sitting fees for attending Board and Committee Meetings and Commission.
Number of Meetings of the Board attended during the year (Financial Year 2023-24)	5 (Five)	4 (Four)	5 (Five)
Number of Meetings of the Board attended during the year (Financial Year 2024-25, i.e., up to May 17, 2024)	1(One)	1(One)	1(One)

<sup>^</sup> In accordance with para 1.2.5 of Secretarial Standard -2 on General Meetings issued by the Institute of Company Secretaries of India, the said details shall form part of explanatory statement only in case of re-appointment of Independent Directors.



# Board's Report

To the Members,

Your Company's Directors have pleasure in presenting the Board's Report along with the Audited Financial Statements for the Financial Year ended March 31, 2024.

# Review of Operations / Financial Summary

Your Company's performance during the Financial Year as compared with that during the previous Financial Year is summarized below:

	(₹ in Crore)	(₹ in Crore)
Particulars	2023-24	2022-23
Revenue from Operations	3,017.72	4,487.96
Other Income	94.81	69.00
Total Income	3,112.53	4,556.96
Total Expenditure other than Finance Costs and Depreciation and Amortisation	2,645.78	3,767.80
Profit before Finance Costs, Depreciation and Amortisation	466.75	789.16
Depreciation and Amortisation	86.88	78.96
Profit before Finance Costs, exceptional items and Tax	379.87	710.20
Finance Costs (net)	582.39	477.63
Exceptional Item	=	-
Profit / (Loss) before Tax	(202.52)	232.57
Provision for Current Tax	-	
Provision for Deferred Tax	-	
N . D . C . ( / / )	(222 = 2)	200 ==
Net Profit / (loss)	(202.52)	232.57
Surplus brought forward	632.85	400.28
Profit after Tax available for appropriation	430.33	632.85
Appropriation		
Dividend on Equity Shares		
Tax on Distributed Profit	-	
Transfer to General Reserve	-	
Surplus Carried Forward	430.33	632.85

# **Share Capital**

The Paid-up Equity Share Capital as on March 31, 2024, was ₹33,66,90,741/- (Rupees Thirty-Three Crore Sixty-Six Lakh Ninety Thousand Seven Hundred Forty-One Only) divided into 33,66,90,741 (Thirty-Three Crore Sixty-Six Lakh Ninety Thousand Seven Hundred Forty-One) Equity Shares of Face Value of ₹1/- (Rupee One Only) each. During the Financial Year under review, your Company has allotted 52,484 (Fifty-Two Thousand Four Hundred and Eighty-Four) Equity Shares of Face Value of ₹1/- (Rupee One Only) each pursuant to exercise of Options by the employees of the Company under Godrej Industries Limited - Employee Stock Grant Scheme, 2011 (ESGS 2011).

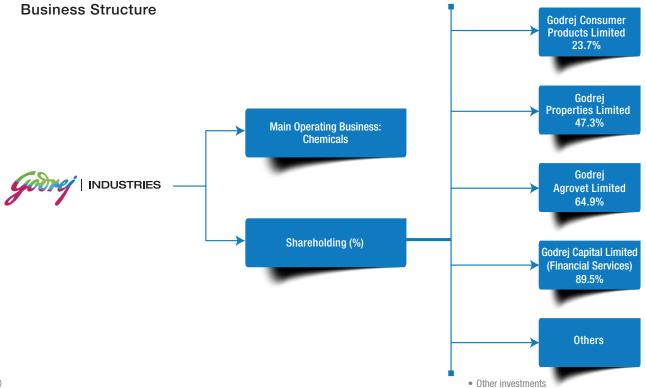
#### **Debentures**

Your Company has privately placed Non-Convertible Debentures of ₹1,400 Crore (Rupees One Thousand Four Hundred Crore Only) in tranches [1 tranche of ₹400 Crore (Rupees Four Hundred Crore Only) and 2 tranche of ₹500 Crore (Rupees Five Hundred Crore Only) each] during the Financial Year 2023-24, which are listed on the Wholesale Debt Segment of the National Stock Exchange of India Limited. Further, your Company is in compliance with the SEBI Circular having reference number SEBI/HO/DDHS/P/CIR/2021/613 dated August 10, 2021, as may be amended, updated and modified from time to time.

As on March 31, 2024, your Company has outstanding in aggregate, Non-Convertible Debentures of ₹4,200 Crore (Rupees Four Thousand Two Hundred Crore Only).

During the year under review, the Meetings of Debenture Holders of the Company for ISIN INE233A08030 and INE233A08048 were duly convened on December 18, 2023, to approve certain amendment(s) to the terms / conditions and other related matters thereto. Accordingly, the ISIN INE233A08030 and ISIN INE233A08048 stand suspended with effect from January 10, 2024, and new ISIN INE233A08105 and ISIN INE233A08097 stand listed on NSE from January 11, 2024, respectively.

The Non-Convertible Debentures of the Company issued under ISIN INE233A08105 stand redeemed and extinguished at maturity on April 26, 2024.



# **Dividend / Dividend Distribution Policy**

Your Company has not declared Dividend for the Financial Year 2023-24. Further, in terms of Regulation 43A of the SEBI (Listing Obligations and Disclosure Requirements) Regulations, 2015 ("Listing Regulations"), the Dividend Distribution Policy of the Company is made available on the website of the Company and the same can be accessed on <a href="https://www.godrejindustries.com/investors/listing-compliance">https://www.godrejindustries.com/investors/listing-compliance</a>

# **Industry Structure and Development**

The World Economic Outlook (WEO) forecasts global growth at 3.2% during 2024 and 2025, at the same pace as in 2023. A slight acceleration for advanced economies—where growth is expected to rise from 1.6% in 2023 to 1.7% in 2024 and 1.8% in 2025. The forecast for global growth five years from now at 3.1% is at its lowest in decades. Global inflation is forecast to decline steadily, from 6.8% in 2023 to 5.9% in 2024 and 4.5% in 2025, with advanced economies returning to their inflation targets sooner than emerging market and developing economies. Core inflation is generally projected to decline more gradually. The global economy has been surprisingly resilient, despite significant central bank interest rate hikes to restore price stability.

The Indian economy is projected to grow at 7.5% in 2024, the World Bank has said, revising its earlier projections for the same period by 1.2%. Overall, growth in South Asia is expected to be strong at 6.0% in 2024, driven mainly by robust growth in India and recoveries in other South Asian countries.

In India, inflation has remained within the Reserve Bank of India's 2%-6% target range since a spike in mid-2023, and the policy rate has remained unchanged since February 2023. Food price inflation has been elevated, partly reflecting weak harvest due to El Nino effect.

Looking ahead, an expected normal south-west monsoon should support agricultural activity. Manufacturing is expected to maintain its momentum on the back of sustained profitability. Services activity is likely to grow above the pre-pandemic trend. Private consumption should gain steam with further pick-up in rural activity and steady urban demand. A rise in discretionary spending expected by urban households, as per the Reserve Bank's consumer survey, and improving income levels augur well for the strengthening of private consumption.

#### Real Estate Sector

Indian residential real estate sector has been witnessing a strong turn-around of the sectoral landscape over the past two to three years. There has been substantial boost in both demand and pricing with higher consumer propensity towards paying a premium for a superior product proposition. With interest rate being stable, the home buying intent and sales momentum remained robust with FY24 being the best-ever year in terms of sales booking for the industry. Consolidation in the residential real estate sector has only accelerated over the last few years amid regulatory changes like demonetisation, RERA apart from NBFC liquidity crisis, leading to an increase in the market share of branded organized players such as your Company.

# Agri Sector

Agriculture and allied sectors continue to remain one of the most important sectors of the Indian economy and is the main source of livelihood for ~55% of India's population.

The agriculture and allied sectors have remained resilient throughout the pandemic and geopolitical conflicts and is estimated to have grown by 0.7% in Financial Year 2023-24, as per second advance estimates by Central Statistical Office (CSO).

Foodgrains production declined in kharif season due to deficient and unevenly distributed rainfall (both spatially and temporally) along with depleting reservoir levels. Foodgrains production for 2023-24 is estimated at 3,093.5 lakh tonnes, 1.3% lower than the final estimates of last year (as per Second Advance estimates by CSO). Among major crops, the output of rice declined while that of wheat rose. Pulses production dropped with a sharp decline recorded during the kharif season. Among commercial crops, the output of oilseeds, cotton and sugarcane registered a sharp decline vis-à-vis last year.

#### Chemicals Sector

FY2023-24 was a difficult year for Oleochemicals industry. The Oleochemicals industry experienced robust growth in FY2022-23, but by mid-2023 started facing the headwind. Several chemical companies significantly revised their expectations downwards. Multiple factors contributed to the sluggish demand for chemicals globally, including a recession in Europe, inflation in the United States, and a smaller-than-expected rebound in demand from China. In addition, over-ordering in 2021 and 2022 resulted in high inventory levels, leading to months of destocking. Geopolitical issues like Russia-Ukraine war, Israel-Gaza conflict, Red Sea issue, reduction in volume of export, increase in transit time and increase in freight. All the above factors impacted the Chemicals industry.

# Management Discussion and Analysis Report

The Management Discussion and Analysis Report on the operations of the Company, as required under the Listing Regulations, 2015 is appended as 'Annexure A' to this Report.

# Subsidiary and Associate Companies:

# **GODREJ AGROVET LIMITED (GAVL)**

Godrej Agrovet Limited (GAVL) recorded consolidated revenue from operations of ₹9,561 Crore in FY24 as against ₹9,374 Crore in FY23. While the revenues were flat, FY24 augured well in terms of a strong resurgence in profitability. Profit before tax (including share of Profits from Associates) improved to ₹473 Crore as compared to ₹378 Crore in FY23.

This growth in profitability was primarily driven by exceptional performance of domestic crop protection business, structural turnaround of dairy business, market share gains in Animal Feed and robust volume & margin growth in branded products in our poultry business.

During the year, GAVL also commissioned Crude Palm Oil Refinery & Solvent Extraction Plant in Andhra Pradesh. GAVL's subsidiary, Astec LifeSciences Limited, will be commissioning a new state-of-the-art herbicide plant and is expected to be operational by end of Q1- FY25.

#### ANIMAL FEED BUSINESS

During the Financial Year 2023-24, the profitability of animal feed segment improved considerably by 31.2% over FY23 on account of higher volumes and realisations in cattle feed category and softened commodity prices. Cattle feed segment continued to record robust volume growth of 11% year-on-year through portfolio of new products launched over the last few years. Fish feed category also delivered strong volume growth of 19% year-on-year.



#### **CROP PROTECTION BUSINESS**

GAVL's Standalone crop protection business delivered a stellar performance during the year and segment profitability improved sharply and was 3.4 times of FY23. Segment revenue also improved significantly and was higher by 37% year-on-year. Sales growth and improvement in margin profile was led by in-house and in-licensed product portfolio. The segment achieved substantial improvement in working capital position with continued focus on channel hygiene during the year.

# **VEGETABLE OIL BUSINESS**

Segment revenues and margins were adversely impacted by lower end-product prices. Average prices for crude palm oil and palm kernel oil fell by 20% and 28% year-on-year which constrained growth in revenue and profitability. While revenue was lower by 6% year-on-year, segment margins were lower by 30% over high base of FY23.

#### Review of Operations / State of Affairs of the Subsidiaries of GAVL:

GAVL has interests in several businesses including dairy products, poultry, value-added vegetarian and non-vegetarian products, cattle breeding and dairy farming, through its Subsidiaries, Joint Ventures and other Associates.

#### **GODVET AGROCHEM LIMITED**

Godvet Agrochem Limited ("Godvet") is a wholly owned subsidiary of GAVL. During the Financial Year 2023-24, Godvet recorded Profit Before Tax of ₹1.41 Crore as compared to Profit Before Tax of ₹0.99 Crore in the Financial Year 2022-23.

#### ASTEC LIFESCIENCES LIMITED

Astec LifeSciences Limited ("Astec"), manufactures agrochemical active ingredients (technical), bulk and formulations, intermediate products and sells its products in India as well as exports them to approximately 24 countries. During the Financial Year 2023-24, Astec recorded consolidated total income of ₹ 463.82 Crore

as compared to ₹641.22 Crore in the previous year. For the year under review, Astec reported a loss of ₹61.74 Crore before exceptional items and tax as compared to a profit of ₹34.95 Crore in the previous year. Decline in total income and profitability in Financial Year 2023-24 was attributable to unprecedented drop in volumes as well as realisations in respect of key enterprise products.

GAVL holds 64.8% of the total Paid-up Equity Share Capital of Astec as on March 31, 2024.

#### CREAMLINE DAIRY PRODUCTS LIMITED

Creamline Dairy Products Limited ("CDPL") is one of the leading private dairy companies in southern India and its products are sold under the brand name '**Godrej Jersey**'. During the Financial Year 2023-24, CDPL achieved significant turnaround in its profitability and recorded a profit of ₹10.73 Crore as compared to a loss of ₹56.27 Crore in the previous financial year. The significant improvement in profitability was led by operational efficiencies and favourable milk spread. Revenues for the year at ₹1,576.69 Crore were higher by 5% over previous year.

#### GODREJ TYSON FOODS LIMITED

Godrej Tyson Foods Limited ("GTFL") is engaged in the manufacturing of processed poultry and vegetarian products through its brands 'Real Good Chicken' and 'Yummiez'. GTFL is also engaged in the sale of live birds in the market. GAVL currently holds a 51.00% equity stake in GTFL. During the Financial Year 2023-24, GTFL has achieved excellent growth in profitability and recorded a profit before exceptional items & tax of ₹49.87 Crore vis-à-vis ₹13.20 Crore in the previous financial year. Growth in profitability was primarily due to sustained operational efficiencies and consistent performance in branded products.

#### GODREJ CATTLE GENETICS PRIVATE LIMITED

Godrej Cattle Genetics Private Limited ("GCGPL" formerly known as Godrej Maxximilk Private Limited) is engaged in in-vitro production of high-yielding cows that aid dairy farmers produce top-quality milk, thereby increasing their yield significantly. GCGPL is a 100% owned subsidiary of GAVL. For the Financial Year 2023-24, GCGPL has reported a Loss Before Tax of (₹5.34 Crore) as compared with a Loss Before Tax of (₹4.70 Crore) in the previous year.

## Joint Venture of GAVL:

#### ACI GODREJ AGROVET PRIVATE LIMITED, BANGLADESH

Godrej Agrovet's 50:50 joint venture with Advanced Chemical Industries Limited (ACI), Bangladesh, named ACI Godrej Agrovet Private Limited ("ACIGAVPL"). ACIGAVPL recorded revenues of ₹1,954.02 Crore during the Financial Year 2023-24 as compared to ₹1,946.70 Crore during Financial Year 2022-23. ACIGAVPL continues to remain amongst top players in all the feed categories it operates in Bangladesh.

## **GODREJ PROPERTIES LIMITED (GPL)**

#### **OVERVIEW OF OPERATIONS**

Godrej Properties Limited (GPL) delivered another record year in FY 2023-24 by achieving the highest sales in its history, surpassing the industry growth. This was driven by continued focus across bringing better products with consumer centric approach, delivering best in class quality consistently and enhancing customer's trust on the brand.



\*Artist's impression, not actual site photo

GPL achieved a sales volume of 20 million square feet and booking value of ₹22,527 Crore in FY 2023-24, resulting in a growth of 84% Year-on-Year. This is the highest ever annual sales reported by a listed developer in India until date.

GPL launched 26 new projects / phases in FY 2023-24, of which, 4 projects namely Godrej Zenith (NCR), Godrej Reserve (MMR), Godrej Aristocrat (NCR) and Godrej Tropical Isle (NCR), achieved booking value of more than ₹2,000 Crore each on launch. These remained amongst the most successful residential project launches for GPL.

GPL added ten new projects with saleable potential of around 18.93 million sq. ft. to its portfolio during the year, 4 in NCR, 2 each in Bengaluru and Hyderabad, 1 in Kolkata and 1 in Nagpur.

On the operational front, GPL successfully delivered ~12.5 million sq. ft across projects. With this, GPL has now successfully delivered ~47 million sq. ft. since FY 2018. The Company's delivery record demonstrates its ability to operate at a large scale and keep pace with accelerating sales. Separately, GPL focused on exploring advanced construction technologies, improving Net Promoter Score (NPS) and design standardization.

GPL, among the most respected real estate developers in India, received 96 awards in FY24. Accolades include Euromoney's Global Real Estate Awards 2023 (Winner - Best Residential Developer - India), India Workplace Equality Index 2023 (Silver Winner - Top Employer), Asia Money Outstanding Company Poll, 2023 (Joint Winner - Outstanding Companies: Real estate category), Aon NASSCOM DEI Champions Award 2023 (Winner - DEI Champion - LGBTQIA+, Non -Tech), Bombay Chambers DEI Awards 2023 (Winner - LGBTQIA+ Inclusion).

For the financial year under review, on a consolidated basis, GPL's total income stood at ₹4,334 Crore,

EBITDA was ₹1,197 Crore and net profit after tax and minority interest of ₹725 Crore.

#### PROSPECTS AND OUTLOOK

Indian residential real estate sector has been witnessing a strong turn-around of the sectoral landscape over the past two to three years. There has been substantial boost in both demand and pricing with higher consumer propensity towards paying a premium for a superior product proposition. With interest rate being stable, the home buying intent and sales momentum remained robust with FY24 being the best-ever year in terms of sales booking for the industry. Home buying is long-term asset where a strong affordability and financial strength (which is still better than pre-Covid levels) shall supersede the natural rate-cycle, especially if demand is driven by self-consumptions.

Consolidation in the residential real estate sector has only accelerated over the last few years amid regulatory changes like demonetisation, RERA apart from NBFC liquidity crisis, leading to an increase in the market share of branded organized players such as GPL. Given the pace of urbanization, rising per capita disposable incomes, and income distribution shifting from pyramid to diamond shape, GPL remains optimistic about the long-term prospects in real estate. Consumer sentiments have remained robust, which will result in a multi-year residential real estate upcycle, provided price increase is disciplined. GPL is poised for a high growth trajectory with a strong brand, pan-India presence, demonstrated track record and robust marketing capabilities.

In post pandemic era, the customer focus on product proposition and quality is strongest ever. Increasingly, there has been disproportionate focus by the large organised developers on better design as per customer preference, best in class experience and superior quality.

GPL shall seek to drive profitability, improve customer experience, and continue to adopt digital technologies. Moreover, operational momentum for your company is likely to be sustained by its healthy Balance Sheet and robust project pipeline.

GODREJ CONSUMER PRODUCTS LIMITED (GCPL)



Godrej Consumer Products Limited (GCPL) is a leading emerging markets company. As part of the 127-year young Godrej Group, the company is fortunate to have a proud legacy built on the strong values of trust, integrity, and respect for others. At the same time, it's growing fast and has exciting, ambitious aspirations. GCPL ranks among the largest Household Insecticide and Hair Care players in emerging markets. In Household Insecticides, it is the leader in India and Indonesia and is expanding its footprint in Africa. GCPL is the leader in serving the Hair Care needs of women of African descent, the number one player in Hair Colour in India and Sub-Saharan Africa, and among the leading players in Latin America. It ranks number two in Personal Wash and Hygiene in India and is the number one player in Air Fresheners in India and Indonesia and Wet Tissues in Indonesia. GCPL is confident that with its clear strategic focus, differentiated product portfolio, superior execution, and an agile and high-performance culture, it will continue to deliver industry leading results in the future.

# **GODREJ CAPITAL LIMITED (GCL)**

Godrej Capital Limited (GCL), a subsidiary of your Company, is a Non-Banking Finance Company – Core Investment Company (NBFC-CIC) (exempt from registration). In FY 2022-23, post requisite approvals, Godrej Housing Finance Limited (GHFL), a Non-Banking Finance Company – Housing Finance Company and Godrej Finance Limited (GFL), a Non-Banking Finance Company became wholly owned subsidiaries of GCL. The Consolidated Total Income of GCL for FY 2023-24 is ₹889 Crore as compared to ₹346 Crore in the previous year.

#### Other Subsidiaries

Godrej International Trading & Investments Pte Ltd (GITI) is registered and located in Singapore and trades palm and soya oil as well as by-products.

Godrej International Limited (GINL) is incorporated in the Isle of Man and is also a wholly owned subsidiary of the Company.

FY 2023-24 began with an expectation of the drought related weather phenomenon called EL Nino



predicted for South East Asia. Prices of palm and vegetable oils rose on this expectation during the first half of the year. The actual EL Nino turned out to be very mild and had very little impact on the production of palm oil during 2023, as a result, prices declined. However, from the end of February 2024, prices began to strengthen as greater demand for biofuels and slower production of palm oil made an impact. Our companies suffered lower turnover and profitability during the period of flat prices in most of 2023. They recovered somewhat in the final weeks of the year as they correctly predicted the onset of a new bull market. The environment remains challenging for small commodity traders as more business tends to be concentrated either in the hands of large plantation linked companies or giant multi-national traders.

#### **Financial Position**

The Net Debt Position at the end of the Financial Year stands at ₹7,241 Crore as compared to ₹6,009 Crore in the previous year. Your Company continues to hold the topmost rating of [ICRA] A1+ from ICRA & "CRISIL A1+" from CRISIL for its commercial paper program (₹3,500 Crore) (previous year ₹2,500 Crore). Instruments with these ratings are considered to have very strong degree of safety regarding timely payment of financial obligations. Such securities carry lowest credit risk. For the Non-Convertible Debentures (NCD) programme of ₹4,750 Crore (previous year ₹5,000 Crore).

CRISIL has assigned "CRISIL AA" and ICRA has assigned "ICRA AA" with stable outlook. This rating is considered to have high degree of safety regarding timely servicing of financial obligations. Such securities carry very low credit risk. ICRA has also reaffirmed an [ICRA] A1+ / AA(Stable) rating for our short term/long term banking facilities (₹2,140 Crore), (previous year ₹2,140 Crore).

## Report on Performance and Financial Position of Subsidiary Companies:

Report on Performance and Financial Position of each of the Subsidiaries, Associates, Joint Venture companies in Form AOC-1, forms a part of the Consolidated Financial Statements.

# Loans, Guarantees & Investments

As required to be reported pursuant to the provisions of Section 186 and Section 134(3)(g) of the Companies Act, 2013, the particulars of loans, guarantees or investments by the Company under the aforesaid provisions during the Financial Year 2023-24, have been provided in the Notes to the Standalone Financial Statements.

#### **Related Party Transactions**

In compliance with the Listing Regulations, the Company has a policy on Materiality of Related Party Transactions and dealing with Related Party Transactions (RPT Policy). The RPT Policy can be accessed on the website of the Company, viz. <a href="https://www.godrejindustries.com/investors/listing-compliance">https://www.godrejindustries.com/investors/listing-compliance</a>.

All Related Party Transactions entered into by your Company during the Financial Year 2023-24, were on an arm's length basis and were in the ordinary course of business. There were no materially significant Related Party Transactions entered into by the Company with Promoters, Directors, Key Managerial Personnel or other related parties which may have a potential conflict with the interest of the Company. Requisite prior approval of the Audit Committee of the Board of Directors was obtained for Related Party Transactions. Therefore, disclosure of Related Party Transactions in Form AOC-2 as per the provisions of Section 134(3)(h) and Section 188 of the Companies Act, 2013 read with the Rule 8(2) of the Companies (Accounts) Rules, 2014 is not applicable. Attention of Members is also drawn to the disclosure of transactions with related parties set out in Note No.41 of Standalone Financial

Statements, forming part of the Annual Report. None of the Directors had any pecuniary relationships or transactions vis-à-vis the Company. Further, the Company has not entered into any transactions with any person or entity belonging to the promoter/promoter group which hold(s) 10% or more shareholding in the Company during the Financial Year 2023-24.

## Manufacturing Facilities

Your Company has manufacturing units at Ambernath, Valia and Dombivli.

Your Company continues to invest in Research and Development to drive innovation and sustainability. The Nadir Godrej Centre for Science, Technology and Applications Research ("NGSTAR") is a testament to our commitment. Equipped with advanced analytical instruments and best-in-class safety features, NGSTAR facilitates innovation, product development, and strengthens our commitment to green and sustainable



practices under our Green, Efficient, and Milder (GEM) strategy at the Ambernath facility, leveraging cutting-edge technology.

Our dedication to safety and sustainability is deeply ingrained in our operations. At GIL Chemicals, safety is paramount, and we have implemented the "Aim for Zero" initiative to foster a safety-first environment.

Our efforts to enhance production capabilities and expand our product portfolio remain ongoing. We recently commissioned a new 5TPH Sulphonation Plant, inaugurated the AOS Needle unit at Ambernath and AOS Facility at Valia, and erected and commissioned our Alkyl



Polyglucoside (APG) plant at Ambernath.

The majority of our C16-C18 alcohol grades are covered under COSMOS certification. The certification helps labelling the product as natural or organic. The majority of the finished products at both locations are Kosher certified, HALAL certified and some are also REACH registered to meet the EU regulation. We have registered our 12 products majorly fatty alcohol and Behenic acid for China NMPA (National Medical Products Administration).

Additionally, we have undergone third-party verification audits for energy, GHG emissions, water, and waste at both Valia and Ambernath units. Our commitment to sustainability extends beyond our operations to global initiatives. We are proud to be part of the Roundtable on Sustainable Palm Oil (RSPO) and Action of Sustainable Derivatives (ASD), enabling sustainable production and sourcing of



Valia Factory

palm oil derivatives. Our dedication has significantly improved our Palm Oil Buyers Scorecard 2024 rating, reaching 13.47 out of 24. Our journey towards a better, greener future continues.

The Dombivli unit has flexibility of producing multiple value-added products, mainly fatty esters and amide, used in personal and home care products.

## Research and Development (R&D)

R&D has continued its quest for innovations with sustainability and Green as important pillars. Many new concept ingredients/blends with multiple applications are introduced, thus securing newer avenues and customers for existing as well as new product ranges. Our applications target areas are also widened

to include Food & Beverages, Paints and Coatings, Agricultural besides the earlier existing sectors of Home & Personal Care, Metal working fluids, Oil & Gas etc.

In collaborative efforts with some excellent research institutes of Council of Scientific & Industrial Research (CSIR), we also have associated with some industrial experts in different applications areas and some industrial partners for fostering the innovation efforts. Our emphasis on Green and Sustainable products was further strengthened by extensive research in Fermentation technology and Biocatalysis. We also are developing our flow



chemistry and mechanochemistry lab in terms of manpower and technology resources. Our effort is to convert our batch chemical processes to either continuous processes or green processes, wherever possible, over the next 5 years. This will be highly sustainable due to better yields, better throughputs, low process temperatures, better kinetics and lower impurities. The optimization and standardizing of these will be a challenging task. For Sophorolipid, we are trying to develop applications with use case studies and more marketing efforts with focused customers. New products in the Probiotics and prebiotics space are also being researched.

## **Human Resource Development and Industrial Relations**

Throughout the review period, positive industrial relations prevailed across all plant locations. Our ongoing commitment to workers' welfare was evident through the creation of a supportive work environment using various approaches. Proactive measures, including the Grievance Handling Mechanism, were

implemented to address workers' diverse needs effectively.

In terms of Human Resource Development, initiatives were undertaken to engage employees and enhance their performance. We provided innovative learning platforms, utilizing both digital and classroom methods, to facilitate continuous growth and development. Concurrently, we prioritized the health and wellbeing of our workforce, organizing sessions and webinars focusing on mental and physical



wellness. Efforts to strengthen our organizational culture were underscored by amplifying the voices of employees and stakeholders and undertaking necessary actions based on feedback.

Consistent and transparent leadership communication played a pivotal role in cultivating a high-performance culture throughout the year. Additionally, employee contributions were duly acknowledged

and celebrated in various internal and external forums. These collective endeavors aimed to bolster employee motivation, enrich their experience, and ultimately drive exceptional business outcomes.

As of March 31, 2024, the total number of employees in our company was 1,050.

# Business Responsibility and Sustainability Report

The Business Responsibility and Sustainability Report highlighting your Company's sustainability initiatives is hosted on the website of the Company at <a href="https://www.godrejindustries.com/investors/annual-reports">https://www.godrejindustries.com/investors/annual-reports</a>. The Report describes the initiatives taken by the Company from an environmental, social, sustainability and governance perspective.

#### Employee Stock Grant Scheme 2011 (ESGS)

The details of the grants allotted under Godrej Industries Limited - Employee Stock Grant Scheme, 2011 (ESGS 2011), as also the disclosures in compliance with the Securities and Exchange Board of India (Share Based Employee Benefits and Sweat Equity) Regulations, 2021, have been uploaded on the website of the Company at <a href="https://www.godrejindustries.com">www.godrejindustries.com</a>.

The Nomination and Remuneration Committee of the Board of Directors administers and monitors the ESGS 2011. The Board of Directors confirm that the ESGS 2011 has been implemented in accordance with the Securities and Exchange Board of India (Share Based Employee Benefits and Sweat Equity) Regulations, 2021 and the resolution passed by the Members. The Board further confirms that there have been no changes in the ESGS 2011 Scheme during the Financial Year 2023-24. The Certificate, obtained from M/s. A.N. Ramani & Co LLP, Practising Company Secretary in this regard, shall be kept open for inspection by the Members at / during the ensuing 36th (Thirty Sixth) Annual General Meeting.

#### **Fixed Deposits**

The details of deposits covered under Chapter V of the Companies Act, 2013, i.e., deposits within the meaning of Rule 2(1)(c) of the Companies (Acceptance of Deposits) Rules, 2014 during the Financial Year 2023-24 are as follows:

Sr. No.	Particulars	Details (₹ in Crore)
(i)	Deposits accepted during the Year	Nil
(ii)	Deposits remained unpaid or unclaimed during the Year: Matured Deposits with the Company	0.00*
(iii)	Whether there has been any default in repayment of deposits or payment of interest thereon during the Year and if so, number of such cases and total amount involved: a. At the beginning of the Year: b. Maximum during the Year: c. At the end of the Year:	Nil NII Nil
(iv)	Details of deposits which are not in compliance with the requirements of Schedule V of the Companies Act	Nil

<sup>\*</sup>negligible

Your Company is currently not accepting public deposits and has not accepted any deposits from its Directors during the Financial Year 2023-24.

#### **Directors**

## (a) Appointment / Retirement of Whole Time Directors

Mr. Nitin Nabar, "Executive Director and President (Chemicals)" superannuated from directorship of the Company with effect from close of business hours on April 30, 2024.

During the year under review, upon recommendation of the Nomination and Remuneration Committee of the Board of Directors, the Board of Directors approved the appointment of Mr. Vishal Sharma, Chief Executive Officer – GIL Chemicals, as the "Whole Time Director" [Additional Director (Executive, Non-Independent Director)] of the Company, designated as the "Executive Director & Chief Executive Officer (Chemicals)", with effect from May 1, 2024 up to March 31, 2027, subject to approval of Shareholders of the Company.

Necessary resolution for regularisation of his directorship is being moved through Postal Ballot for the approval of the Shareholders, the results of which will be declared on or before June 26, 2024.

The Nomination and Remuneration Committee and the Board of Directors of the Company at their Meetings held on May 17, 2024, have approved the re-appointment of Ms. Tanya Dubash (DIN: 00026028) as the "Whole Time Director" of the Company, to be designated as "Executive Director and Chief Brand Officer", who will hold the office for a period of 3 (Three) years commencing from April 1, 2025, up to March 31, 2028, subject to approval of the Shareholders of the Company.

## (b) Appointment / Re-appointment / Resignation of Non-Executive Directors

Mr. Jamshyd Godrej, Non-Executive Non-Independent Director (DIN: 00076250) resigned from directorship of the Company having attained the age of 75 (Seventy-Five) years with effect from January 24, 2024.

The Nomination and Remuneration Committee and the Board of Directors of the Company at their Meetings held on May 17, 2024, have approved the re-appointment of Ms. Monaz Noble (DIN: 03086192) as the Independent Director (Non-Executive Director) of the Company for her second term starting from May 1, 2025 upto April 30, 2030.

The above re-appointment of Independent Director is subject to approval of the Shareholders of the Company.

#### (c) Directors liable to retire by rotation

In accordance with the provisions of Section 152(6) of the Companies Act, 2013 and the Company's Articles of Association, Mr. Pirojsha Godrej, Non-Executive Non-Independent Director (DIN: 00432983) of the Company is liable to retire by rotation at the ensuing 36<sup>th</sup> (Thirty Sixth) AGM, and being eligible, has offered himself for re-appointment.

#### (d) Resolutions to be passed at the ensuing AGM

Appropriate resolutions for re-appointment of Ms. Tanya Dubash (DIN: 00026028) as the Whole Time Director of the Company, Ms. Monaz Noble (DIN: 03086192) as the Independent Director of the Company and Mr. Pirojsha Godrej (DIN: 00432983), Director liable to retire by rotation are being moved at the ensuing 36<sup>th</sup> (Thirty Sixth) AGM, which the Board recommends for your approval.

## (e) Composition of Board of Directors

As on the date of this Board's Report, i.e., as on May 17, 2024 your Company's Board of Directors comprises of the following Directors:

Name of the Director	Director Identification Number (DIN)	Category
Mr. Nadir Godrej	00066195	Chairman & Managing Director
Mr. Pirojsha Godrej	00432983	Non-Executive Non-Independent Director
Ms. Tanya Dubash	00026028	Executive Director & Chief Brand Officer
Mr. Vishal Sharma	00085416	Executive Director & Chief Executive Officer (Chemicals)
Mr. Mathew Eipe	00027780	Non-Executive Independent Director
Dr. Ganapati Yadav	02235661	Non-Executive Independent Director
Ms. Monaz Noble	03086192	Non-Executive Independent Director
Ms. Shweta Bhatia	03164394	Non-Executive Independent Director
Mr. Sandeep Murthy	00591165	Non-Executive Independent Director
Mr. Ajaykumar Vaghani	00186764	Non-Executive Independent Director

## (f) Declaration of Independence from Independent Directors

Your Company has received declarations from all the Independent Directors of the Company confirming that they meet the criteria of independence as prescribed under Section 149(6) of the Companies Act, 2013 and Regulation 16(b) of the Securities and Exchange Board of India (Listing Obligations and Disclosure Requirements) Regulations, 2015. In terms of provisions of Section 134(3)(d) of the Companies Act, 2013, the Board of Directors of your Company have taken note of these declarations of independence received from all the Independent Directors and have undertaken due assessment of the veracity of the same. The Board of Directors is of the opinion that the Independent Directors of your Company possess requisite qualifications, experience, expertise (including proficiency) and they hold the highest standards of integrity that enables them to discharge their duties as the Independent Directors of your Company. Further, in compliance with Rule 6(1) of the Companies (Appointment and Qualification of Directors) Rules, 2014, all Independent Directors of the Company have registered themselves with the Indian Institute of Corporate Affairs.

#### (g) Board Meetings

The Meetings of the Board of Directors are pre-scheduled and intimated to all the Directors in advance in order to help them plan their schedule. However, in case of special and urgent business needs, approval is taken either by convening Meetings at a shorter notice with consent of the Directors or by passing resolutions through circulation.

5 (Five) Meetings of the Board of Directors were held during the Financial Year 2023-24 (i.e. on May 19, 2023, August 11, 2023, October 25, 2023, November 8, 2023, and February 9, 2024). The maximum gap between two Board Meetings did not exceed 120 (One Hundred and Twenty) days. The details of Board Meetings and the attendance record of the Directors are provided in the Report on Corporate Governance section of the Annual Report.

All the Board Meetings during the year were conducted through Video Conferencing.

## (h) Performance Evaluation of the Board of Directors, its individual members, and its Committees

In terms with the Policy for Evaluation of the Performance of the Board of Directors of the Company, we conducted a formal Board Effectiveness Review, as part of our efforts to evaluate the performance of our Board and identify areas that need improvement, in order to enhance the effectiveness of the Board, its Committees, and Individual Directors. This was in line with the requirements of the Companies Act, 2013 and the Securities and Exchange Board of India (Listing Obligations and Disclosure Requirements) Regulations, 2015.

The Corporate HR team of Godrej Industries Limited and Associate Companies (GILAC) worked directly with the Chairperson and the Nomination and Remuneration Committee of the Board to design and execute this process. It was later adopted by the Board. Each Board Member completed a confidential online questionnaire, sharing vital feedback on how the Board currently operates and how its effectiveness could be improved. The survey comprised of below sections and compiled feedback and suggestions on:

- Board Processes (including Board composition, strategic orientation and team dynamics);
- Individual Committees;
- Individual Board Members;
- the Chairperson and
- Declaration of independence from Independent Directors

The criteria for Board processes included Board composition, strategic orientation and team dynamics.

Evaluation of each of the Board Committees covered whether they have well-defined objectives, the correct composition, and whether they achieved their objectives. The criteria for Individual Board Members included skills, experience, level of preparedness, attendance, extent of contribution to Board debates and discussion, and how each Director leveraged their expertise and networks to meaningfully contribute to the Company. The criteria for the Chairperson's evaluation included leadership style and conduct of Board Meetings.

The following reports were created as part of the evaluation:

- Board Feedback Report;
- Individual Board Member Feedback Report;
- Chairman's Feedback Report

Further, the performance evaluation criteria for Independent Directors included a check on their fulfilment of the independence criteria and their independence from the management.

The overall Board and Committee Feedback Report was tabled in NRC meeting and insights were noted to further improve board effectiveness. Individual Board Member feedback was shared separately with respective directors.

#### (i) Nomination and Remuneration Policy

The Company's Nomination and Remuneration Policy for Directors, Key Managerial Personnel, and other employees can be accessed on the Company's website at <a href="https://www.godrejindustries.com/investors/listing-compliance">https://www.godrejindustries.com/investors/listing-compliance</a>. The Company's total rewards framework aims at holistically using

elements such as fixed and variable compensation, long-term incentives, benefits and perquisites, and non-compensation elements (career development, work-life balance, and recognition). The Non-Executive Directors receive sitting fees in accordance with the provisions of the Companies Act, 2013.

On the recommendation of the Nomination and Remuneration Committee, the Board had framed a policy for selection and appointment of Directors, Senior Management and their remuneration. The details of the Board Appointment Policy are stated below:

## **Board Appointment Policy - Godrej Industries Limited (the "Company")**

The Company is committed to equality of opportunity in all aspects of its business and does not discriminate on the grounds of nationality, race, colour, religion, caste, gender, gender identity or expression, sexual orientation, disability, age or marital status.

The Company recognises merit and continuously seeks to enhance the effectiveness of its Board. The Company believes that for effective corporate governance, it is important that the Board has the appropriate balance of skills, experience and diversity of perspectives.

Board appointments will be made on merit basis and candidates will be considered against objective criteria with due regard for the benefits of diversity on the Board. The Board believes that such merit-based appointments will best enable the Company to serve its stakeholders.

The Board will review this Policy on a regular basis to ensure its effectiveness.

## Talent Management and Succession Planning

Our Company has the talent management process in place with an objective of developing a robust talent pipeline for the organization which includes the senior leadership team.

As part of our Talent Management Process called Total Talent Management, we identify critical positions and assess the succession coverage for them annually. During this process, we also review the supply of talent, identify high potential employees and plan talent actions to meet the organization's talent objectives. We continue to deploy leadership development initiatives to build succession for key roles.





## **Total Rewards Philosophy**

The policy of your Company on director's appointment and remuneration of the Directors, Key Managerial Personnel and other employees including criteria for determining qualifications, positive attributes is stated below:

# TOTAL REWARDS PHILOSOPHY GODREJ INDUSTRIES LIMITED (the "Company")

Our Total Rewards Framework aims at holistically utilizing elements such as fixed and variable compensation, long-term incentives, benefits and perquisites and non-compensation elements (career development, work life balance and recognition).

## Highlights

The rewards framework offers flexibility to customize different elements, on the basis of need. It is also integrated with our performance and talent management processes and is designed to ensure sharply differentiated rewards for our best performers.

The total compensation for a given position is influenced by three factors: position, performance and potential. As a broad principle, for our high performers and potential employees, we strive to deliver total compensation between 66<sup>th</sup> to 75<sup>th</sup> percentile of the market for senior leadership.

## **Total Compensation**

The total compensation has three components:

- 1. 'Fixed Compensation' comprises of basic salary and retirement benefits, like provident fund and gratuity.
- 2. 'Flexible Compensation' is a fixed pre-determined component of the compensation.
- 3. Variable Compensation consists of
  - Performance Linked Variable Remuneration Rewards one for delivering superior business
    results and individual performance in the year. It is designed to provide significant upside
    earning potential without cap for over-achieving business results. It has a 'Collective'
    component, which is linked to the achievement of specified business results, measured by
    relevant metrics, relative to the target set for the given financial year and an 'Individual'
    component, based on the performance, as measured by the performance management
    process.
  - Long Term Incentives These rewards select employees for their continued contribution to long term success of the company. These are granted in the form of ESGS (Employee Stock Grant Scheme) and other business performance linked long term incentives. ESGS grants are awarded to select senior employees basis criticality and performance.

# (j) Familiarisation Programmes

Familiarisation programme for the Independent Directors was conducted during the Financial Year 2023-24. Apart from this, business presentations were made by the Management to the Independent Directors. The details of familiarization programmes pursuant to Regulation 25(7) of the Listing Regulations is uploaded on the Company's website, viz. <a href="https://www.godrejindustries.com/investors/listing-compliance">https://www.godrejindustries.com/investors/listing-compliance</a>.

## **Key Managerial Personnel**

There have been no changes in the Key Managerial Personnel of the Company during the Financial Year 2023-24.

# Details of Directors / Key Managerial Personnel who were appointed or have resigned during the Financial Year 2023-24

Name of the Director	Date of appointment / resignation / retirement
Mr. Jamshyd Godrej	Resigned from directorship of the Company having attained the age of 75 (Seventy-Five) years with effect from January 24, 2024.

## Auditors and Auditors' Report

#### **Statutory Auditors**

The Audit Committee and the Board of Directors at their Meetings held on May 27, 2022 had approved and recommended appointment of M/s. Kalyaniwalla & Mistry LLP, Chartered Accountants (Firm Registration No: 104607W/W100166) as the Statutory Auditors of the Company to hold office from the conclusion of the 34<sup>th</sup> (Thirty Fourth) AGM, till the conclusion of the 39<sup>th</sup> (Thirty Ninth), at a remuneration as may be decided by the Board of Directors. Their appointment was approved by the Shareholders of the Company at the last 34<sup>th</sup> (Thirty Fourth) AGM held on August 12, 2022.

The Statutory Auditor's Report on the Financial Statements for the Financial Year ended on March 31, 2024, does not contain any qualification, reservation, adverse remark or disclaimer.

#### **Cost Auditors**

M/s. R. Nanabhoy & Co., Cost Accountants, Mumbai (Firm Registration No.: 000010) were appointed by the Board of Directors as the Cost Auditors of the Company for all the applicable products pursuant to the provisions of Section 148 of the Companies Act, 2013 and the Companies (Cost Records and Audit) Rules, 2014, for the Financial Year 2023-24. They are required to submit the report within 180 (One Hundred and Eighty) days from the end of the accounting year.

Further, upon recommendation of the Audit Committee, the Board of Directors at their Meetings held on May 17, 2024, have approved re-appointment of M/s. R. Nanabhoy & Co., Cost Accountants, being eligible, as the Cost Auditors of the Company for the Financial Year 2024-25 at a remuneration of ₹4,63,450/- (Rupees Four Lakh Sixty Three Thousand Four Hundred Fifty Only) plus applicable taxes and reimbursement of out of pocket expenses, subject to ratification of the said remuneration by the Members at the ensuing 36<sup>th</sup> (Thirty Sixth) Annual General Meeting pursuant to Section 148 of the Companies Act, 2013.

The Company has maintained the necessary accounts and records as specified by the Central Government under sub-section (1) of Section 148 of the Companies Act, 2013 pertaining to Cost Audit.

## Secretarial Auditors

Pursuant to provisions of Section 204 of the Companies Act, 2013 and the Companies (Appointment and Remuneration of Managerial Personnel) Rules, 2014, your Company's Board of Directors had appointed M/s. A. N. Ramani & Co LLP., Practicing Company Secretaries (Firm Registration No. L2024MH015700), to conduct Secretarial Audit of the Company for the Financial Year 2023-24.

The Secretarial Audit Report issued by M/s. A. N. Ramani & Co LLP., Secretarial Auditors for the Financial Year ended March 31, 2024, is annexed herewith marked as 'Annexure B' to this Report. The Secretarial Audit Report does not contain any qualification, reservation or adverse remark.

The Secretarial Audit Report of Godrej Capital Limited, being material unlisted subsidiary of your Company is annexed herewith marked as 'Annexure B1' to this Report in compliance with provisions of Regulation 24A of the SEBI (Listing Obligations and Disclosure Requirements) Regulations, 2015.

## Vigil Mechanism / Whistle Blower Policy

Your Company is focused on ensuring that integrity and ethics continue to be the bedrock of its corporate operations. It is committed to conducting its business in accordance with the highest standards of professionalism and ethical behavior. Your Company has a vigil mechanism policy named "Whistle Blower Policy" to deal with instance of fraud and mismanagement, if any. This initiative was taken to encourage employees to report irregularities in operations, besides complying with the statutory requirements under Companies Act, 2013. All employees of the Company can avail this mechanism. If the whistle blower is not satisfied with the actions taken, necessary steps to escalate the same can be taken. Through the process, the mechanism considers and extends complete protection to the whistle blower and direct access to the Chairperson of the Audit Committee, in appropriate or exceptional cases.

#### Committees of Board of Directors

## (a) Audit Committee

Pursuant to the provisions of Section 177(8) of the Companies Act, 2013, Rule 6 of the Companies (Meetings of Board & its Powers) Rules, 2014 and Regulation 18 read with Part C of Schedule II of the Listing Regulations, your Company has constituted an Audit Committee of the Board of Directors.

The composition of the Audit Committee during the Financial Year 2023-24 was as under:

Name of the Member	Designation
Mr. Mathew Eipe	Chairperson (Independent Director)
Mr. Nitin Nabar\$	Member [Executive Director & President (Chemicals)]
Ms. Monaz Noble	Member (Independent Director)
Dr. Ganapati Yadav	Member (Independent Director)
Mr. Sandeep Murthy	Member (Independent Director)
Mr. Vishal Sharma^	Member [Executive Director & Chief Executive Officer (Chemicals)]

<sup>§</sup> Mr. Nitin Nabar retired as Director of the Company with effect from close of business hours on April 30, 2024.

The Statutory Auditors, Internal Auditors and Chief Financial Officer attend the Audit Committee Meetings as invitees. The Company Secretary and Compliance Officer acts as Secretary to the Audit Committee. All observations and recommendations made by the Audit Committee to the Board of Directors, were duly noted and accepted by the Board.

4 (Four) Meetings of the Audit Committee were held during the Financial Year 2023-24 (i.e., May 19, 2023, August 11, 2023, November 8, 2023, and February 9, 2024).

## (b) Risk Management Committee

Pursuant to the provisions of Regulation 21 of Listing Regulations, your Company has constituted a Risk Management Committee of the Board of Directors.

The composition of the Risk Management Committee during the Financial Year 2023-24 was as under:

Name of the Member	Designation
Mr. Nadir Godrej	Chairperson (Chairman & Managing Director)
Mr. Nitin Nabar\$	Member [Executive Director & President (Chemicals)]
Mr. Mathew Eipe	Member (Independent Director)
Dr. Ganapati Yadav	Member (Independent Director)

<sup>^</sup>Appointed as a Member with effect from May 1, 2024.

Name of the Member	Designation
Mr. Clement Pinto	Member (Chief Financial Officer)
Mr. Vishal Sharma^	Member [Executive Director & Chief Executive Officer (Chemicals)]

<sup>\$</sup> Mr. Nitin Nabar retired as Director of the Company with effect from close of business hours on April 30, 2024. ^Appointed as a Member with effect from May 1, 2024.

3 (Three) Meetings of the Risk Management Committee were held during the Financial Year 2023-24 (i.e., May 19, 2023, October 25, 2023, and February 9, 2024).

The Risk Management Committee consists of the Managing Director, Whole Time Director, Independent Directors and Chief Financial Officer. The Committee identifies, evaluates business risks and opportunities. This Committee has formulated and implemented a policy on risk management to ensure that the Company's reporting system is reliable and that the Company complies with relevant laws and regulations. The Board of Directors of your Company are of the opinion that, at present, there are no elements of risks which may threaten the existence of the Company.

## (c) Corporate Social Responsibility Committee

Pursuant to the provisions of Section 135 of the Companies Act, 2013, your Company has constituted a Corporate Social Responsibility Committee of the Board of Directors.

The composition of the Corporate Social Responsibility Committee during the Financial Year 2023-24 was as under:

Name of the Member	Designation
Mr. Nadir Godrej	Chairperson (Chairman & Managing Director)
Ms. Tanya Dubash	Member (Executive Director & Chief Brand Officer)
Mr. Nitin Nabar\$	Member [Executive Director & President (Chemicals)]
Mr. Mathew Eipe	Member (Independent Director)
Mr. Vishal Sharma^	Member [Executive Director & Chief Executive Officer (Chemicals)]

<sup>§</sup> Mr. Nitin Nabar retired as Director of the Company with effect from close of business hours on April 30, 2024.

1 (One) Meeting of the Corporate Social Responsibility Committee was held during the Financial Year 2023-24 (i.e. on February 9, 2024).

# Areas of CSR Expenditure:

Your Company is committed to the Godrej Group's 'Good & Green' vision of creating a more inclusive and greener India. Your Company's strategic Corporate Social Responsibility (CSR) Projects, undertaken as part of its overall sustainability framework, actively work towards the Godrej Group's Good & Green goals and have helped the Company carve out a reputation for being one of the most committed and responsible companies in the industry.

The CSR Policy of your Company is available on the website of the Company viz. www.godrejindustries.com.

## Amount of CSR Spending and Annual Report on CSR Activities:

During the Financial Year 2023-24, your Company was not required to spend towards CSR activities in terms of the provisions of Section 135 of the Companies Act, 2013 and the Companies (Corporate Social Responsibility Policy) Rules, 2014. The Annual Report on CSR Activities of your Company for the Financial Year 2023-24 is annexed herewith as "Annexure C".

<sup>^</sup>Appointed as a Member with effect from May 1, 2024.

## The Sexual Harassment of Women at Workplace (Prevention, Prohibition, and Redressal) Act, 2013

We are dedicated to fostering an environment where employees can collaborate without facing any form of sexual harassment, exploitation, or intimidation. Our commitment to preventing sexual harassment at the workplace is reflected in the reinforcement of our existing policy. Each employee is briefed on the company's staunch stance against sexual harassment, emphasizing that such behaviour is not only unlawful but also contrary to the principles of our Godrej Group.

To enhance awareness regarding workplace harassment, we have implemented an online training module accessible to all employees, along with in-person sessions conducted across our various facilities. These training sessions cover legislative updates, details regarding the Internal Complaints Committee, and procedures for addressing grievances.

In line with legal requirements, we have established two distinct committees—one overseeing the Head Office, Maharashtra factories, and branches across India, and the other specifically for the Valia factory in Gujarat. Ms. Divya Murthy presides over both committees. While the law applies primarily to female employees, our company policy extends protection to all employees and premises nationwide.

To facilitate the reporting and tracking of complaints related to sexual harassment, we have introduced an online platform called "Conduct." Despite no complaints being filed during the review period, we remain vigilant in our compliance efforts. As per Section 22 of the Sexual Harassment of Women at Workplace (Prevention, Prohibition, and Redressal) Act, 2013, the committee has prepared a report indicating zero complaints received.

#### **Directors' Responsibility Statement**

The Board of Directors have laid down Internal Financial Controls within the meaning of the explanation to Section 134(5)(e) ("IFC") of the Companies Act, 2013. The Board believes the Company has sound IFC commensurate with the nature and size of its business. Business is however dynamic. The Board is seized of the fact that IFC are not static and will evolve over time as the business, technology and possibly even fraud environment changes in response to competition, industry practices, legislation, regulation and current economic conditions. There might therefore be gaps in the IFC as Business evolves. Your Company has a process in place to continuously identify such gaps and implement newer and / or improved controls wherever the effect of such gaps might have a material effect on the Company's operations.

Pursuant to the provisions contained in sub-sections (3)(c) and (5) of Section 134 of the Companies Act, 2013, the Directors of your Company, based on the representation received from the Operating Management and after due enquiry confirm the following:

- a) In the preparation of the annual accounts for the Financial Year 2023-24, the applicable accounting standards have been followed along with proper explanation relating to material departures, if any;
- b) The Directors have selected such accounting policies and applied consistently, and made judgments and estimates that are reasonable and prudent so as to give a true and fair view of the state of affairs of the Company at the end of the Financial Year (i.e. March 31, 2024) and of the profit and loss of the Company for that period (i.e. the Financial Year 2023-24);
- c) The Directors have taken proper and sufficient care for the maintenance of adequate accounting records in accordance with the provisions of the Companies Act, 2013 for safeguarding the assets of the Company, for preventing and detecting fraud and other irregularities;
- d) The Directors have prepared the Annual Accounts for the Financial Year ended March 31, 2024 on a going concern basis;

- e) The Directors have laid down internal financial controls to be followed by the Company and such internal financial controls are adequate and operating effectively; and
- f) The Directors have devised proper systems to ensure compliance with all laws applicable to the Company and such systems are adequate and operating effectively.

#### **Corporate Governance**

As required by the existing Regulation 34(3) read with Schedule V of the Listing Regulations, a detailed report on Corporate Governance is included in the Annual Report.

M/s. A. N. Ramani & Co LLP, Practicing Company Secretaries have certified the Company's compliance of the requirements of Corporate Governance in terms of Regulation 34(3) read with Schedule V of the Listing Regulation and their compliance certificate is annexed to the Report on Corporate Governance.

## Conservation of Energy, Technology absorption and Foreign Exchange Earnings and Outgo

The information in respect of matters pertaining to conservation of energy, technology absorption and foreign exchange earnings and outgo, as required under Section 134(3)(m) of the Companies Act, 2013 and Rule 8(3) of the Companies (Accounts) Rules, 2014 is appended as 'Annexure D' to this Report.

#### **Annual Return**

In compliance with provisions of Section 134(3)(a) of the Companies Act, 2013, the Annual Return as per Section 92(3) of the Companies Act, 2013 has been hosted on the website of the Company, viz. www.godrejindustries.com.

#### Managerial Remuneration and Remuneration Particulars of Employees

The remuneration paid to Executive Directors and Key Managerial Personnel and the employees of the Company during the Financial Year 2023-24 was in accordance with the Nomination and Remuneration Policy of the Company.

Disclosures with respect to the remuneration of Directors and employees as required under Section 197 of the Companies Act, 2013 and Rule 5(1) of the Companies (Appointment and Remuneration of Managerial Personnel) Rules, 2014, has been appended as 'Annexure E' to this Report.

The information required pursuant to Section 197 of the Act read with Rule 5(2) and 5(3) of the Companies (Appointment and Remuneration of Managerial Personnel) Rules, 2014 in respect of employees of your Company are available to Shareholders for inspection on request. If any Member is interested in obtaining a copy thereof, such Member may write to the Company Secretary, on <a href="mailto:investor@godrejinds.com">investor@godrejinds.com</a>, whereupon a copy would be sent.

# Material changes and commitments since the Financial Year end

There have been no material changes and commitments affecting the financial position of the Company which have occurred between the March 31, 2024, and the date of this Boards' Report (i.e. May 17, 2024).

#### Fraud Reporting

There have been no instances of frauds reported by the Auditors under Section 143(12) of the Companies Act, 2013 and the Rules framed thereunder, either to the Company or to the Central Government.

# Policies of the Company

Listing Regulations have mandated the formulation of certain policies for all listed companies. As per provisions of Listing Regulations, certain Policies are hosted on the Company's website viz; <a href="https://www.godrejindustries.com">www.godrejindustries.com</a>.

The key policies that have been adopted by the Company pursuant to the provisions of the Companies Act, 2013 and the Rules framed thereunder, the Listing Regulations and other applicable laws are as follows:

Name of the Policy	Brief Particulars of the Policy
Risk Management Policy	The Company has in place, a Risk Management Policy which is framed by the Board of Directors of the Company. This Policy deals with identifying and assessing risks such as operational, strategic, financial, security, property, regulatory, reputational, cyber security and other risks and the Company has in place an adequate Risk Management infrastructure capable of addressing these risks.
Corporate Social Responsibility Policy	The Corporate Social Responsibility (CSR) Committee has formulated and recommended to the Board and the Board has approved a Corporate Social Responsibility Policy (CSR Policy), which outlines the Company's strategy to bring about a positive impact on society through various CSR activities and programmes.
Policy for determining Material Subsidiaries	This Policy is used to determine the material subsidiaries and material non-listed Indian subsidiaries of the Company in order to comply with the requirements of Regulation 16(1) (c) and Regulation 24 of the Securities and Exchange Board of India (Listing Obligations and Disclosure Requirements) Regulations, 2015. The Company has the following Material Subsidiaries as on March 31, 2024:  1) Godrej Properties Limited (Listed Subsidiary) 2) Godrej Agrovet Limited (Listed Subsidiary) 3) Godrej Capital Limited (Unlisted Subsidiary)
Nomination and Remuneration Policy	This Policy formulates the criteria for determining qualifications, competencies, positive attributes and independence of a Director (Executive / Non-Executive) and also the criteria for determining the remuneration of the Directors, Key Managerial Personnel and other Senior Management Employees.
Whistle Blower Policy / Vigil Mechanism	Your Company has a Vigil Mechanism / Whistle Blower Policy which provides adequate safeguards against victimization of persons who use Whistle Blower mechanism and make provision for direct access to the Chairperson of the Audit Committee, in appropriate or exceptional cases.
Anti-Sexual Harassment Policy	Your Company has in place an Anti-Sexual Harassment Policy, which provides for a proper mechanism for redressal of complaints of sexual harassment and thereby encourages employees to work together without fear of sexual harassment, exploitation or intimidation.
Policy on Materiality of Related Party Transaction and dealing with Related Party Transaction	This Policy regulates all transactions between the Company and its Related Parties.
Code of Conduct for the Board of Directors and Senior Management Personnel	Your Company has in place, a Code of Conduct for the Board of Directors and Senior Management Personnel which reflects the legal and ethical values to which your Company is strongly committed.
Code of Conduct for Insider Trading	This Policy sets up an appropriate mechanism to curb Insider Trading in accordance with Securities and Exchange Board of India (Prohibition of Insider Trading) Regulations, 2015.
Policy on Criteria for determining Materiality of Events	This Policy applies to disclosures of material events affecting the Company. This Policy warrants disclosure to investors and has been framed in compliance with the requirements of Regulation 30 of the Listing Regulations.
Policy for Maintenance and Preservation of Documents	The purpose of this Policy is to specify the type of documents and time period for preservation thereof based on the classification mentioned under Regulation 9 of the Listing Regulations. This Policy covers all business records of the Company, including written, printed and recorded matter and electronic forms of records.

Name of the Policy	Brief Particulars of the Policy
Archival Policy	This Policy is framed pursuant to the provisions of the Listing Regulations. As per this Policy, your Company is required to disclose on its website, all such events or information which have been disclosed to the Stock Exchanges where the securities of the Company are listed. Further, such disclosures shall be hosted on the website of the Company for a minimum period of 5 (five) years and thereafter as per Archival Policy of the Company.
Dividend Distribution Policy	This Policy is framed by the Board of Directors in terms of the Listing Regulations. The focus of the Company is to have a Policy on distribution of dividend so that the investor may know as to when and how much dividend they may expect.

#### Disclosures as per the Companies (Accounts) Rules, 2014

Change in nature of business, if any	None
Names of Companies which have become or have ceased to be its Subsidiaries, Joint Ventures or Associate Companies during the Financial Year 2023-24	None
Details of Significant and Material Orders passed by the Regulators or Courts or Tribunals, impacting the going concern status and the Company's opera- tions in future	During the Financial Year 2023-24, there were no significant and material orders passed by the regulators or Courts or Tribunals which could adversely impact the going concern status of the Company and its operations in future.

#### Secretarial Standards

Your Company is in compliance with the Secretarial Standards on Meetings of the Board of Directors (SS-1) and Secretarial Standards on General Meetings (SS-2) issued by the Institute of Company Secretaries of India (ICSI).

#### Transfer to Investor Education and Protection Fund

In terms of the provisions of Investor Education and Protection Fund (Accounting, Audit, Transfer and Refund) Rules, 2016, Investor Education and Protection Fund (Awareness and Protection of Investors) Rules, 2001, ₹6,88,591/- (Rupees Six Lakh Eighty Eight Thousand Five Hundred Ninety One Only) unpaid / unclaimed dividends and 25,718 (Twenty Five Thousand Seven Hundred and Eighteen) Equity Shares were transferred during the Financial Year 2023-24 to the Investor Education and Protection Fund (IEPF).

The Company has appointed a Nodal Officer under the provisions of IEPF, the details of which are available on the website of the Company. The same can be accessed on <a href="www.godrejindustries.com">www.godrejindustries.com</a>. The Company has uploaded the details of unpaid and unclaimed amounts lying with the Company as on August 11, 2023 (date of last AGM) on the Company's website which can be accessed on <a href="www.godrejindustries.com">www.godrejindustries.com</a> and of the Ministry of Corporate Affairs website at <a href="www.iepf.gov.in">www.iepf.gov.in</a>.

# **Depository System**

Your Company's Equity Shares are available for dematerialization through National Securities Depository Limited and Central Depository Services (India) Limited. As of March 31, 2024, 99.93% of the Equity Shares of your Company were held in demat form.

You Company has issued Commercial Papers and Non-Convertible Debentures in demat mode only.

#### Listing

The Equity Shares of your Company are listed on the BSE Limited (BSE) and the National Stock Exchange of India Limited (NSE). The applicable annual listing fees have been paid to the Stock Exchanges before the due dates. The Equity Shares of your Company were not suspended from trading on BSE and NSE at any point of time during the Financial Year 2023-24.

Your Company's Non-Convertible Debentures are listed on the National Stock Exchange of India Limited (NSE). The applicable annual listing fees have been paid to the Stock Exchange before the due date.

# Disclosure Requirement in accordance with Regulation 30(A) of SEBI (Listing Obligations and Disclosure Requirements) Regulations, 2015 read with Schedule III to the Regulations

The Company has been informed by way of a family letter dated April 30, 2024, issued jointly by Mr. Adi Godrej (ABG), Mr. Nadir Godrej (NBG), Mrs. Smita Vijay Crishna (SVC) and Mr. Jamshyd Godrej (JNG) that the Godrej Family Members have entered into a Family Settlement Agreement and a brand & non-compete agreement on April 30, 2024. The Company is not a party to these agreements.

The settlement contemplates a realignment of *inter alia* the shareholding of the Company, subject to applicable regulatory approvals. Pursuant to the realignment, the management and control of the Company will continue with the ABG / NBG family, and the JNG / SVC family will not be involved in the management and operations of the Company.

Currently, there are no members of the JNG / SVC Family who are directors on the Board of Directors of the Company. The weblink to access detailed public intimation in this regard is as under: <a href="https://www.godrejindustries.com/public/uploads/listing\_compliance/GILReg30FSAF.pdf">https://www.godrejindustries.com/public/uploads/listing\_compliance/GILReg30FSAF.pdf</a>

#### Additional Information

The additional information required to be given under the Companies Act, 2013 and the Rules framed thereunder, has been laid out in the Notes attached to and forming part of the Accounts. The Notes to the Accounts referred to the Auditors' Report are self-explanatory and therefore do not call for any further explanation. The Consolidated Financial Statements of our Company form a part of the Annual Report. Accordingly, this Annual Report of your Company does not contain the Financial Statements of its Subsidiaries. The Audited Annual Accounts and related information of the Company's Subsidiaries will be made available upon request. These documents including the Subsidiary Companies' documents will be available for inspection on the Company's website, viz., www.godrejindustries.com.

#### Designated Person to provide information to Registrar

In accordance with Rule 9 of the Companies (Management and Administration) Rules, 2014 as amended vide the Companies (Management and Administration) Second Amendment Rules, 2023, and such other applicable provisions of the Companies Act, 2013 and the Rules framed thereunder, the Company Secretary of the Company is the deemed 'Designated Person' and has been authorized for furnishing, and extending co-operation for providing, information to the Registrar or any other authorized officer with respect to Beneficial Interest in shares of the Company.

## Acknowledgement

Your Directors thank the Union Government, the Governments of Maharashtra and Gujarat as also all the Government Agencies, Banks, Financial Institutions, Shareholders, Customers, Fixed Deposit Holders, Vendors and other Business Associates, who, through their continued support and co-operation, have helped as partners in your Company's progress. Your Directors also express their warm appreciation to all the employees of the Company for their unstinted commitment and continued contribution to the growth of the Company.

For and on behalf of the Board of Directors of Godrej Industries Limited

Nadir Godrej Chairman & Managing Director (DIN: 00066195)

Date: May 17, 2024 Place: Mumbai

## MANAGEMENT DISCUSSION AND ANALYSIS

FINANCIAL PERFORMANCE WITH RESPECT TO OPERATIONAL PERFORMANCE The highlights of overall performance are as follows:

		(₹ in Crore)
Particulars	2023-24	2022-23
Sales	3,017.72	4,487.96
Total Income	3,112.53	4,556.96
Profit / (Loss) Before Taxation	(202.52)	232.57
Profit / (Loss) After Current Taxation	(202.52)	232.57
Profit / (Loss) After Current & Deferred Taxation	(202.52)	232.57
Earnings per Equity Share (₹) - Basic	(6.02)	6.91
Earnings per Equity Share (₹) - Diluted	(6.01)	6.91
Profitability Ratios		
PBDIT/Total Income	15%	17%
PBT/Total Income	-7%	5%
PAT/Total Income	-7%	5%
Return on Capital Employed	4%	8%
Return on Net Worth	-13%	15%
Financial Risk Ratios		
Debt / Equity	4.78	3.50
Debtors Turnover	7.62	10.67
Inventory Turnover	3.73	5.09
Current Ratio	0.38	0.40
Interest Coverage	0.79	1.69

#### Reasons for significant change in ratio:

**Debt Equity Ratio:** Company has borrowed long term fund of ₹1,400 Crore at competitive rate. The fund is utilized for strategic investment in subsidiary.

Interest Coverage Ratio: Company has borrowed long term fund of ₹1,400 Crore during the year and ₹550 Crore in previous year. The fund is utilized for strategic investment in Subsidiary Companies. Interest expense has increased due to incremental borrowing. The return on investment will accrue in future years by way of Dividend Income and increase in value of Investment. The market value of quoted investment has increased by ₹24,517.04 Crore during the year.

Operating Margin: Operating Margin of Chemicals Division of the Company has reduced significantly due to unfavorable market conditions. This year Chemical Industry as a whole is facing strong headwinds and has faced low Demand and de-growth, majorly due to destocking by all major customers across end use industries. The Chemicals Division of the Company has performed relatively better than Industry.

Net Profit Margin: Net profit margin has been impacted due to lower margin in the Chemicals Division. Also, the company has borrowed long term fund of ₹1,400 Crore during the year at a competitive rate. As a result, there was increase in Finance Costs. The fund is utilized for strategic investment in subsidiary. The return on investment will accrue in future years by way of Dividend Income and increase in value of Investment. The market value of quoted investment has increased by ₹24,517.04 Crore during the year.

**Return on Equity / Networth:** Reduced Operating Margin of Chemicals Division due to unfavorable market conditions and increase in Finance Costs due to incremental borrowings has reduced the profitability of the Company.

Return on capital employed: Reduced Operating Margin of Chemicals Division due to unfavorable market conditions has reduced the profitability of the Company.



## **CHEMICALS DIVISION**

We are a leading manufacturer of Oleo-Chemicals, Surfactants and Derivatives of Oleo-Chemicals.

The Chemicals Business has state-of-the-art manufacturing facilities at Ambernath (near Mumbai, Maharashtra) and Valia (Near Ankelshwar, Gujarat). Our Ambernath Factory is a "Responsible Care" certified factory and our Valia Factory is a "Greenco Platinum" certified factory. Our Valia Factory has also been recognized by Union of Japanese Scientists & Engineers (JUSE) for 5S Workplace Management system.


The Chemicals Business, as part of the Godrej Group culture, believes in profitable and sustainable growth. Our Chemicals Business recorded a Total Income of ₹2,697 Crore, and an Operating Profit (PBIT) of ₹261 Crore. This year Chemical Industry as a whole is facing strong headwinds. The Chemicals Business has a good global presence and exports to over 62 countries. In Fiscal Year 2023-24, the Chemicals Business recorded an export sales of ₹771 Crore. The business faced several challenges like an increase in ocean freight rates due to tension in Red Sea and other export logistical issues. Exports now account for 29% of our overall sales.

The Chemicals Business is one of the largest consumers of domestically procured Rapeseed oil and imported Palm based fatty acids. The Business has a robust procurement and risk mitigation framework to protect itself against market volatility in terms of price and availability.

Let's review product category wise performance:

# **Fatty Acids**

Fatty Acid portfolio has Palm fatty acid-based products and Rapeseed oil based products. Palm fatty acid-based products are mainly used in Tyre industry and FMCG sector. Rapeseed oil-based products are mainly used as ingredient for specialty chemicals and also in Oil and Gas Industry. The Fatty Acid



portfolio accounts for 41% of turnover of the division. The division has maintained it's presence in Oil and Gas Sector. Operating Margin has reduced due to stagnant demand and over supply situation.

# **Fatty Alcohol**

Fatty Alcohol portfolio has mix of mid chain Alcohol and Long chain alcohol. Fatty alcohol contributes to 31% of the turnover of the division. Operating Margin has significantly reduced due to low demand in international market.

#### Surfactants

Surfactant portfolio has product based on Lauryl Alcohol like Sodium Lauryl Ether Sulphate (SLES), Sodium Lauryl Sulphate (SLS) and Alpha Olefin Sulfonate (AOS). The products are mainly used in Detergents & Cleaners and Personal Care. Surfactants contributes to 22% of the turnover of the division. Demand from home and personal care industry remained stable in current fiscal year. The division enjoys product approval from several multinational companies which helps in participation in Global Sourcing Programme. There was increase in volume, however, had reduction margin as compared to previous financial year.

# Glycerin

Glycerine is used in Pharmaceutical and Personal Care industry. Glycerine accounted for 6% of the turnover of this division. Demand for Glycerine in the country is higher than the domestic manufacturing capacity. The Gap is filled up by import of Refined Glycerine. Portfolio is also having inverted duty structure and there was increase in Imports of Refined Glycerine. The portfolio had increase in volume, however, had reduction margin as compared to previous financial year.

#### **Derivatives**

Division is manufacturing Oleo Chemicals based derivatives. Derivatives business accounted for 7% of the turnover of this division. Concentrated effort on Research and Development, the division is introducing products with new applications which helps in increasing sales and margin. Division is also having emphasis on chemicals based on bio fermentation route. Focus on value added chemicals which have steady margins has helped division in de-risking the business.

## Other Initiatives

For achieving the ambition of growing at a faster pace, your Company understands the importance of investing in Research and Innovation. Your Company has invested in Nadir Godrej Centre for Science, Technology and Applications Research (NGSTAR), an 8,000 sq. ft. state-of-the-art center located at Ambernath factory. The facility is well equipped with advanced analytical instruments, best-in-class safety features and applications and microbiology lab, which will serve us well as we innovate and develop new and improved products and applications. It will also help us strengthen our green and sustainable product range, in line with our Green, Efficient and Milder (GEM) strategy.

Your Company accords very high importance to safety and ensures that people and business processes are safe. Your Company has launched "Aim for Zero" a safety initiative to drive a safety-first environment at the factory. Valia and Ambernath Factory installed a fixed fall protection system that is helpful during tanker loading and unloading operations. Additionally, women employees at the factory underwent a special firefighting training.

Your Company is committed to working environment which encourages Diversity and Inclusion. As part of our commitment to fostering diversity across all levels, Ambernath Factory has onboarded women employees in production operations. All necessary statutory and regulatory approvals have been granted and we have successfully integrated women into second and third shift operations also. We will continue to onboard more women in different areas of our business.

Your Company continues to focus on the use of renewable energy. We achieve this by use of biomass briquettes, Solar roof top, wind energy, and other initiatives. We also have a cogeneration plant which runs on biomass briquette & contributes to increase in our renewable energy as well as in GHG reduction.

## Outlook

Geopolitical tension in Russia-Ukraine region and Israel-Hamas conflict, increase in Non-Tariff barriers in international trade will have an impact on increase in Fuel cost and also on logistics cost and time. This will also have an inflationary trend in the country. Interest rates remained high during current fiscal and is expected to remain at the same level. While this may adversely impact the sales performance and margin, we continue to closely monitor the situation and take appropriate action. The division has in-house expert for commodities and also has strong risk management policy which will protect the operating margin. The division will also closely monitor the logistics and supply chain situation and will ensure timely delivery of goods to the customer.

#### Finance and Investments

During the year, your Company continued to earn return from its investments in the form of Dividend of ₹240 Crore (previous year ₹118 Crore). Your Company is looking at expanding and diversifying its business activities. It believes that there is a strong potential for housing finance and non-banking finance (NBFC) business in our country with a decent return on investments. Looking at the opportunity in the housing finance sector and NBFC business, to nurture the finance business under the umbrella of your Company being the flagship company of the Group, your Company has further invested ₹902 Crore in Godrej Capital Limited. Godrej Capital Limited, being the Holding Company of Godrej Housing Finance Limited & Godrej Finance Limited, has invested in its both the subsidiaries. Entering the financial services business has diversified the business of the Company and would lead to overall value creation for the stakeholders of the Company in the future.

# Veg Oils

The veg oils division was in existence for close to 3(three) decades having manufacturing and packing operation at located in Wadala, Mumbai. The vegetable oil is a low margin and low profitability industry and having to deal with constant and significant fluctuations in the prices of the raw material (vegetable oils). The veg oils Division had recorded losses in past 2(two) decades.

The Management of the Company on August 11, 2023, decided to close the operations of the Veg-oils Division (Company's Factory situated at Wadala, Mumbai, Maharashtra) given the consistent losses. The Board also took note of the fact that the Company does not foresee any significant change in this situation and hence, in the best interest of the Company and its stakeholders, the operations of the Veg-oils Division have been closed during the year under review. The impact of the closure on the financial statements was not material.

## Human Resource Development and Industrial Relations

Throughout the review period, positive industrial relations prevailed across at all plant locations. Our ongoing commitment to workers' welfare was evident through the creation of a supportive work environment using various approaches. Proactive measures, including the Grievance Handling Mechanism, were implemented to address workers' diverse needs effectively.

In terms of Human Resource Development, initiatives were undertaken to engage employees and enhance their performance. We provided innovative learning platforms, utilizing both digital and classroom methods, to facilitate continuous growth and development. Concurrently, we prioritized the health and wellbeing of our workforce, organizing sessions and webinars focusing on mental and physical wellness. Efforts to strengthen our organizational culture were underscored by amplifying the voices of employees and stakeholders and undertaking necessary actions based on feedback.

Consistent and transparent leadership communication played a pivotal role in cultivating a high-performance culture throughout the year. Additionally, employee contributions were duly acknowledged and celebrated in various internal and external forums. These collective endeavors aimed to bolster employee motivation, enrich their experience, and ultimately drive exceptional business outcomes.

As of March 31, 2024, the total number of employees in our company was 1,050.

# Policy to Prevent Sexual Harassment at the Work Place

We are dedicated to fostering an environment where employees can collaborate without facing any form of sexual harassment, exploitation, or intimidation. Our commitment to preventing sexual harassment at the workplace is reflected in the reinforcement of our existing policy. Each employee is briefed on the Company's staunch stance against sexual harassment, emphasizing that such behavior is not only unlawful but also contrary to the principles of our Godrej Group.

To enhance awareness regarding workplace harassment, we have implemented an online training module accessible to all employees, along with in-person sessions conducted across our various locations. These training sessions cover legislative updates, details regarding the Internal Complaints Committee, and procedures for addressing grievances.

In line with legal requirements, we have established two distinct committees—one overseeing the Head Office, Maharashtra factories, and branches across India, and the other specifically for the Valia factory in Gujarat. Ms. Divya Murthy presides over both committees. While the law applies primarily to female employees, our Company policy extends protection to all employees and premises nationwide.

To facilitate the reporting and tracking of complaints related to sexual harassment, we have introduced an online platform called "Conduct." Despite no complaints being filed during the review period, we remain vigilant in our compliance efforts. As per Section 22 of the Sexual Harassment of Women at Workplace (Prevention, Prohibition, and Redressal) Act, 2013, the committee has prepared a report indicating zero complaints received.

# Internal Control Systems and their Adequacy

Your Company has a proper and adequate system of Internal Controls, to ensure that all assets are safeguarded and protected against loss from unauthorized use or disposal and that transactions are authorized, recorded and reported correctly. Your Company's Corporate Audit and Assurance Department, issues well documented operating procedures and authorities with adequate built-in controls at the beginning of any activity and revised procedures, if there is any major change. The internal control is supplemented by an extensive programme of internal, external audits and periodic review by the management. The system is designed to adequately ensure that financial and other records are reliable for preparing financial information and other data and for maintaining accountability of assets. Corporate Audit & Assurance Department during the year, facilitated a review of your Company's risk management programme. The risks and mitigation measures were reviewed by your Company's Risk Committee and corrective measures initiated. During the year the Corporate Audit & Assurance Department carried out various reviews and provided assurance on compliances to lay down policies, processes and internal controls.

# Information Security

In the realm of Information Security, your Company has remained steadfast in its commitment to fortify its digital defenses, adapting to both Indian regulatory requirements and the global best practices. Over the past year, Company has achieved significant milestones in its Information Security endeavors, reflecting a proactive approach to safeguarding its digital assets and maintaining the trust of its stakeholders. Central to these achievements has been the enhancement of Company's Information Security framework, aligning it with stringent Indian regulations and the global standards. Additionally, Company has prioritized the cultivation of a cybersecurity-aware culture among its employees, fostering responsible security behavior and bolstering overall resilience. The organization has also made notable strides in incident response capabilities, integrating various event and incident sources to streamline responses and mitigate security threats more effectively.

Building upon these accomplishments, Company has embarked on several strategic initiatives in the current year to further strengthen its Information Security posture. Notably, the attainment of ISO 27001 certification stands as a testament to Company's adherence to international standards for Information Security Management Systems. Furthermore, the implementation of Data Leak Prevention measures underscores Company's proactive stance in safeguarding sensitive information and mitigating the risk of unauthorized data exposure. Work on ensuring compliance with the Digital Personal Data Protection Act 2023 has commenced, emphasizing Company's commitment to protecting personal data and privacy rights. The deployment of a Governance, Risk, and Compliance (GRC) tool has enhanced Company's ability to manage and mitigate risks effectively while ensuring regulatory compliance.

In tandem with these initiatives, Company has focused on elevating its BitSight score to 800, indicative of the organization's proactive approach to risk management and maintaining a high level of cybersecurity posture. Moreover, achieving a NIST maturity level of 3.5 reflects Company's continuous improvement in Information Security processes and practices aligned with the NIST Cybersecurity Framework. Collectively, these efforts underscore Company's unwavering dedication to Information Security excellence, positioning the organization to navigate the evolving cybersecurity landscape with resilience, agility, and a steadfast commitment to safeguarding its digital assets and maintaining stakeholder trust.

# **Opportunities and Threats**

The Geopolitical tension in Russia-Ukraine and Israel-Gaza region has increased the logistics cost of export from India to Europe and America. This has also resulted in higher transit time in exports. Customers from these regions prefer to import from nearby countries / regions. This will adversely impact export business. At the same time, continued China + one policy of international customers, political stability in India, Government focus on 'make in India' is generating demand in Domestic as well as International market.

#### Risks and Concerns

Your Company had put a risk management framework in place post a comprehensive review of its risk management process. The review involved understanding the existing risk management initiatives, zero-based identification and assessment of risks in our business as also the relative control measures and arriving at the desired counter measures keeping in mind the risk appetite of the organization. The Risk Committee has periodically reviewed the risks in the business and recommended appropriate risk mitigating actions.

The Commodity based businesses are likely to be affected by vagaries of the weather, demand for edible oil, oilseed production, etc. The business is exposed to commodity price risks relating to raw materials which account for the largest portion of the costs of Chemicals businesses.

The Chemicals business growth will also depend on the growth of end user industries like polymer, detergent, cosmetic and personal care. As a significant employer and chemicals producer, to ensure occupational safety, employment standards, production safety, and environmental protection, your Company maintains strict safety, health, environmental protection and quality control programs to monitor and control these operational risks.

Macro-economic factors including economic and political developments, natural calamities which affect the industrial sector generally would also affect the businesses of your Company. Legislative changes resulting in a change in the taxes, duties and levies, whether local or central, also impact business performance and relative competitiveness of the businesses.

# **Cautionary Statement**

Some of the statements in this Management Discussion and Analysis Report describing the Company's objectives, projections, estimates and expectations may be 'forward looking statements' within the meaning of applicable laws and regulations. Actual results might differ substantially or materially from those expressed or implied. Important developments that could affect the Company's operations include a downtrend in industry, significant changes in political and economic environment in India and abroad, tax laws, import duties, litigation and labour relations.

#### Form No. MR - 3

# SECRETARIAL AUDIT REPORT FOR THE FINANCIAL YEAR ENDED MARCH 31, 2024

[Pursuant to Section 204(1) of the Companies Act, 2013 and Rule No. 9 of the Companies (Appointment and Remuneration of Managerial Personnel) Rules, 2014]

To, The Members, Godrej Industries Limited

We have conducted the secretarial audit of the compliance of applicable statutory provisions and the adherence to good corporate practices by Godrej Industries Limited (hereinafter called the 'Company'). The Secretarial Audit was conducted in a manner that provided us a reasonable basis for evaluating the corporate conducts/statutory compliances and expressing our opinion thereon.

Based on our verification of the Company's books, papers, minute books, forms and returns filed and other records maintained by the Company as well as the information provided by the Company, its officers, agents and authorised representatives during the conduct of secretarial audit, we hereby report that in our opinion, the Company has, during the audit period covering the Financial Year ended on March 31, 2024, complied with the statutory provisions listed hereunder and also that the Company has proper Board processes and compliance mechanism in place to the extent, in the manner reported and subject to the reporting made hereinafter:

We have examined the books, papers, minute books, forms and returns filed and other records maintained by the Company for the Financial Year ended on March 31, 2024, according to the provisions of:

- (i) The Companies Act, 2013 (the Act) and the rules made thereunder;
- (ii) The Securities Contracts (Regulation) Act, 1956 ('SCRA') and the rules made thereunder;
- (iii) The Depositories Act, 1996 and the Regulations and Bye-laws framed thereunder;
- (iv) Foreign Exchange Management Act, 1999 and the rules and regulations made thereunder to the extent of Foreign Direct Investment, Overseas Direct Investment and External Commercial Borrowings;
- (v) The following Regulations and Guidelines prescribed under the Securities and Exchange Board of India Act, 1992 ('SEBI Act') wherever applicable:-
  - (a) The Securities and Exchange Board of India (Substantial Acquisition of Shares and Takeovers) Regulations, 2011;

- (b) The Securities and Exchange Board of India (Prohibition of Insider Trading) Regulations, 2015;
- (c) The Securities and Exchange Board of India (Issue of Capital and Disclosure Requirements) Regulations, 2018;
- (d) The Securities and Exchange Board of India (Share Based Employee Benefits and Sweat Equity ) Regulations, 2021;
- (e) The Securities and Exchange Board of India (Issue and Listing of Non-Convertible Securities) Regulations, 2021;
- (f) The Securities and Exchange Board of India (Registrars to an Issue and Share Transfer Agents) Regulations, 1993, regarding the Companies Act and dealing with clients; Not applicable during the year under review;
- (g) The Securities and Exchange Board of India (Delisting of Equity Shares) Regulations, 2021; Not applicable during the year under review; and
- (h) The Securities and Exchange Board of India (Buyback of Securities) Regulations, 2018; Not applicable during the year under review.

We have also examined compliance with the applicable clauses of the following:

- (i) Secretarial Standards issued by The Institute of Company Secretaries of India.
- (ii) The SEBI (Listing Obligations and Disclosure Requirements) Regulations, 2015 / the Listing Agreements entered into by the Company with BSE Limited and The National Stock Exchange of India Limited.

During the period under review the Company has complied with the provisions of the Acts, Rules, Regulations, Guidelines, Standards, etc. mentioned above.

The following laws, are specifically applicable to the Company as per the representation given by the Company:

- a. The Food Safety and Standards Act, 2006 & Food Safety and Standards (Food Products Standards and Food Additives) Regulations, 2011;
- b. The Boilers Act, 1923 & the Boiler Attendant's Rules, 2011.

We report that, having regard to the compliance system prevailing in the Company and on examination of the relevant documents and records in pursuance thereof on test check basis, the Company has complied with the above laws applicable specifically to the Company.

## We further report that,

The Board of Directors of the Company is duly constituted with a proper balance of Executive Directors, Non-Executive Directors and Independent Directors. The changes in the composition of the Board of Directors that took place during the period under review were carried out in compliance with the provisions of the Act.

Adequate notice is given to all Directors to schedule the Board Meetings; the agenda and related detailed notes on agenda were sent at least seven days in advance. Furthermore, a system exists for seeking and obtaining further information and clarifications on the agenda items before the meeting for meaningful participation at the meeting.

All the decisions were passed by majority in the meetings of the Board and there were no dissenting views from the Board members.

We further report that there are adequate systems and processes in the Company, commensurate with the size and operations of the Company, to monitor and ensure compliance with applicable laws, rules, regulations and guidelines.

We further report that during the audit period the Company has:

- 1. Issued shares upon exercise of options under Employee Stock Grant Scheme, 2011.
- Passed Special Resolution to approve raising of funds by way of issuance of Unsecured Non-Convertible Debentures (NCDs) / Bonds / Other Instruments aggregating to ₹1,500 Crore (Rupees One Thousand Five Hundred Crore) and to delegate the powers to the Management Committee in this regard.
- 3. Passed Special Resolution for Increase in borrowing powers of the Company under Section 180 (1)(c) of the Companies Act, 2013.
- 4. Approved enhancement of limit for issuing Commercial Papers to ₹3,500 (Rupees Three Thousand Five Hundred Crore Only).
- 5. Passed Special Resolution for approval of further Investment of up to ₹900 Crore (Rupees Nine Hundred Crore) in Godrej Capital Limited, subsidiary company.
- 6. Passed Special Resolution for re-appointment of Mr. Mathew Eipe and Dr. G. D. Yadav as Independent Directors of the Company.
- 7. Issued and listed Commercial Papers and Unsecured Non-Convertible Debentures with National Stock Exchange of India Limited.

For A. N. Ramani & Co. LLP Company Secretaries UNIQUE CODE - L2024MH015700 PEER REVIEW CERT. NO.-616/2019

Place: - Thane Date: - May 17, 2024

Bhavana Khatri Partner FCS - 8636, COP - 9577 UDIN: F008636F000394197

Note: This report is to be read with our letter of even date which is annexed as Annexure A and forms an integral part of this report.

#### Annexure A

To, The Members, Godrej Industries Limited

Our report of even date is to be read along with this letter.

- 1. Maintenance of Statutory and other records are the responsibility of the management of the company. Our responsibility is to express an opinion on these records based on our audit.
- 2. We have followed the audit practices and processes as were appropriate to obtain reasonable assurances about the correctness of the contents of the records. The verification was done on test basis to ensure that correct facts are reflected in records. We believe that the processes and practices we followed, provide a reasonable basis for our opinion.
- 3. We have not verified the correctness and appropriateness of the financial records and books of Accounts of the company. We have relied on the report of the Statutory Auditor in respect of the same as per the guidance of the Institute of Company Secretaries of India.
- 4. We have conducted our audit on the basis of details / documents provided by company through email and/or other digital mode. We have visited to the client office for certain clarifications.
- 5. Wherever required, we have obtained the management representation about the compliance of laws, rules and regulations and happening of events etc.
- 6. The Company is following a system of obtaining reports from various departments to ensure compliance with applicable laws. The Company is following an electronic compliance management system for compliance management to ensure compliance with applicable laws, rules, regulations and guidelines.
- 7. The compliance of the provisions of Corporate and other applicable laws, rules, regulations and standards is the responsibility of the management. Our examination was limited to the verification of procedures on test basis.
- 8. The Secretarial Audit Report is neither an assurance as to the future viability of the company nor of the efficacy or effectiveness with which the management has conducted the affairs of the company.

For A. N. Ramani & Co LLP Company Secretaries UNIQUE CODE – L2024MH015700

Bhavana Khatri Partner

FCS - 8636, COP - 9577

Place: - Thane Date: - May 17, 2024

# FORM NO. MR-3 SECRETARIAL AUDIT REPORT

[Pursuant to Section 204(1) of the Companies Act, 2013 and Rule No. 9 of the Companies (Appointment and Remuneration of Managerial Personnel) Rules, 2014]

## FOR THE FINANCIAL YEAR ENDED MARCH 31, 2024

To The Members Godrej Capital Limited Godrej One, Pirojshanagar, Eastern Express Highway, Vikhroli (East), Mumbai - 400079

Dear Sirs,

We have conducted the Secretarial Audit of the compliance of applicable statutory provisions and the adherence to good corporate governance practices by Godrej Capital Limited (hereinafter called "the Company"). Secretarial Audit was conducted in a manner that provided us a reasonable basis for evaluating the corporate conducts/statutory compliances and expressing our opinion thereon.

Based on our verification of the Company's books, papers, minutes books, forms and returns filed and other records maintained by the Company and also the information provided by the Company, its officers, agents and authorized representatives during the conduct of secretarial audit, we hereby report that in our opinion, the Company has, during the audit period covering the financial year ended on 31st March, 2024, complied with the statutory provisions listed hereunder and also that the Company has proper Board processes and compliance mechanism in place to the extent, in the manner and subject to the reporting made hereinafter:

- We have examined the books, papers, minute books, forms and returns filed and other records maintained by the Company as given in **Annexure I**, for the financial year ended on 31<sup>st</sup> March, 2024, according to the provisions of:
- (i) The Companies Act, 2013 ("the Act") and the rules made there under to the extent applicable;
- (ii) The Depositories Act, 1996 and the Regulations and Bye laws framed thereunder;
- (iii) Foreign Exchange Management Act, 1999 and the rules and regulations made there under Overseas Direct Investment and External Commercial Borrowings; (applicable to the extent of Foreign Direct Investment);

- 2. Provisions of the following Regulations and Guidelines prescribed under the Securities and Exchange Board of India Act, 1992 ("SEBI Act") were not applicable to the Company during the audit period under report viz.:
  - i. The Securities Contracts (Regulation) Act, 1956 ('SCRA') and rules made thereunder;
  - ii. The Securities and Exchange Board of India (Prohibition of Insider Trading) Regulations, 2015;
  - iii. The Securities and Exchange Board of India (Listing Obligations and Disclosure Requirements) Regulations, 2015;
  - iv. The Securities and Exchange Board of India (Issue and Listing of Non- Convertible Securities) Regulations, 2021;
  - v. The Securities and Exchange Board of India (Substantial Acquisition of Shares and Takeovers) Regulations, 2011;
  - vi. The Securities and Exchange Board of India (Issue of Capital and Disclosure Requirements) Regulations, 2018;
  - vii. The Securities and Exchange Board of India (Delisting of Equity Shares) Regulations, 2021;
  - viii. The Securities and Exchange Board of India (Buyback of Securities) Regulations, 2018;
  - ix. The Securities and Exchange Board of India (Registrars to an Issue and Share Transfer Agents)
    Regulations, 1993, regarding dealing with client; and
  - x. The Securities and Exchange Board of India (Share Based Employee Benefits and Sweat Equity) Regulations, 2021;
- 3. We further report that, having regard to the compliance system prevailing in the Company and on examination of the relevant documents and records in pursuance thereof on test- check basis, no other Acts, Laws and Regulations are applicable specifically to the Company.

We have also examined compliance with the applicable clauses of Secretarial Standards – 1 and 2 issued by The Institute of Company Secretaries of India under the provisions of Companies Act, 2013.

During the financial year under report, the Company has complied with the provisions of the Act, Rules, Regulations, Guidelines, Standards, etc. mentioned above.

## We further report that:

The Board of Directors of the Company is duly constituted with proper balance of Non- Executive Directors, Executive Director and Independent Director. The changes in the composition of the Board of Directors that took place during the year under review were carried out in compliance with the provisions of the Act.

Adequate notice is given to all directors to schedule the Board Meetings, agenda and detailed notes on agenda were sent at least seven days in advance, and a system exists for seeking and obtaining further information and clarifications on the agenda items before the meeting and for meaningful participation at the meeting.

None of the directors have communicated dissenting views, in the matters/agenda proposed from time to time for consideration of the Board and its Committees thereof, during the year under the report, hence were not required to be captured and recorded as part of the minutes.

We further report that there are adequate systems and processes in the Company commensurate with the size and operations of the Company to monitor and ensure compliance with applicable laws, rules, regulations and guidelines.

As regards, events/actions having a major bearing on the Company's affairs in pursuance of the above referred laws, rules, regulations, guidelines, standards, etc;

i. The following Equity Shares of the face value of ₹10/- each on Rights basis, ranking pari passu with the existing Equity Shares of the Company, at a premium of ₹1,08,546/- per Equity Share to the existing Shareholders of the Company:

Date of Allotment	No. of Equity Shares	Issue price (including Premium) per Share (in ₹)	Total Consideration (In ₹)
02.06.2023	30,635	1,08,556	3,32,56,13,060
08.06.2023	1,607	1,08,556	17,44,49,492
21.09.2023	26,251	1,08,556	2,84,97,03,556
28.09.2023	1,380	1,08,556	14,98,07,280
29.02.2024	27,609	1,08,556	2,99,71,22,604
Total	87,482		9,49,66,95,992

ii. The Shareholders of the Company, at the Annual General Meeting (AGM) held on 29<sup>th</sup> May, 2023 approved, Amendment to the Articles of Association of the Company for amending the existing Article of Association of the Company by introducing Part B-Amending Articles i.e. Article 90 to 99.

For RATHI & ASSOCIATES COMPANY SECRETARIES

Date: April 30, 2024 Place: Mumbai

PARTNER
M. No. FCS 8568
C.P. No. 10286

UDIN: F008568F000271369 P.R. Certificate No.: 668/2020

## **ANNEXURE - I**

#### List of documents verified

- 1. Memorandum & Articles of Association of the Company.
- 2. Annual Report for the financial year ended 31st March 2023.
- 3. Minutes of the meetings of the Board of Directors and Committees held during the financial year under report along with Attendance Register.
- 4. Proof of circulation & Delivery of notice for Board meetings and Committee Meetings.
- 5. Proof of circulation of draft Board and Committee meetings minutes as per Secretarial Standards.
- 6. Various policies made under the Companies Act, 2013.
- 7. Copies of Notice, Agenda and Notes to Agenda submitted to all the directors / members for the Board Meetings and Committee Meetings as well as resolutions passed by circulation.
- 8. Minutes of General Body Meetings held during the financial year under report.
- 9. Statutory registers applicable to the Company under the Companies Act, 2013.
- 10. Agenda papers submitted to all the Directors/members for the Board Meetings.
- 11. Declarations/Disclosures received from the Directors/ Chief Financial Officer of the Company pursuant to the provisions of Section 184(1) and Section 164(2) of the Companies Act, 2013.
- 12. E-Forms filed by the Company from time to time under applicable provisions of the Companies Act, 2013 and attachments thereof during the financial year under report.
- 13. Statement of Related Party Transactions entered into by the Company during the financial year under report.
- 14. Details of Sitting Fees paid to all Non-Executive Directors for attending the Board Meetings and Committees.

## ANNEXURE - II

To The Members Godrej Capital Limited Mumbai

Dear Sirs,

Our report of even date is to be read along with this letter.

- 1. Maintenance of Secretarial record is the responsibility of the management of the Company. Our responsibility is to express an opinion on these secretarial records based on our audit.
- 2. We have followed the audit practices and processes as were appropriate to obtain reasonable assurance about the correctness of the contents of the Secretarial records. The verification was done on test check basis to ensure that correct facts are reflected in secretarial records. We believe that the processes and practices that we followed provide a reasonable basis for our opinion.
- 3. We have not verified the correctness and appropriateness of financial records and Books of Accounts of the Company.
- 4. Wherever required, we have obtained the Management Representation about the compliance of laws, rules and regulations and happening of events etc.
- 5. The compliance of the provisions of Corporate and other applicable laws, rules, regulations, standards is the responsibility of management. Our examination was limited to the verification of procedures on test basis.
- 6. The Secretarial Audit report is neither an assurance as to the future viability of the Company nor of the efficacy or effectiveness with which the management has conducted the affairs of the Company.

For RATHI & ASSOCIATES COMPANY SECRETARIES

Place: Mumbai Date: April 30, 2024

PARTNER
M. No. FCS 8568
C.P. No. 10286

UDIN: F008568F000271369 P.R. Certificate No.: 668/2020

r.m. Gertificate No..

ANNUAL REPORT ON CORPORATE SOCIAL RESPONSIBILITY (CSR) ACTIVITIES FOR FINANCIAL YEAR 2023-24

# 1. Brief Outline on CSR Policy of the Company:

Godrej Industries Limited (GIL) is committed to the Godrej Group's 'Good & Green' vision of creating a more inclusive and greener India. Our strategic Corporate Social Responsibility (CSR) initiatives actively work towards the Good & Green Goals and have helped us carve out a reputation for being one of the most socially and environmentally responsible companies in India.

The CSR Policy defines the approach to be adopted to achieve the goals set by the Company and helps identify the areas of intervention in where the company would undertake projects.

## 2. Composition of CSR Committee as on March 31, 2024:

Name of Director	Designation / Nature of Directorship	Number of Meetings of CSR Committee held during the year	Number of Meetings of CSR Committee attended during the year
Mr. Nadir Godrej	Chairman & Managing Director and Chairperson of the Committee		1
Ms. Tanya Dubash	Executive Director and Chief Brand Officer and Member of the Committee	1	0
Mr. Nitin Nabar^	Executive Director and President (Chemicals) and Member of the Committee		1
Mr. Mathew Eipe	Independent Director and Member of the Committee		1

<sup>^</sup>Mr. Nitin Nabar retired as Director of the Company w.e.f close of business hours on April 30, 2024, and accordingly ceased to be a Member of the CSR Committee. As on the date of this report, Mr. Vishal Sharma has been appointed as a Member of the CSR Committee w.e.f. May 1, 2024.

- 3. Web-link where Composition of CSR committee, CSR Policy and CSR projects approved by the Board are disclosed on the website of the Company: <a href="https://www.godrejindustries.com">https://www.godrejindustries.com</a>
- 4. Details of Impact Assessment of CSR Projects carried out in pursuance of Rule 8(3) of the Companies (Corporate Social Responsibility Policy) Rules, 2014, if applicable: Not Applicable
- 5. Details of the amount available for set off in pursuance of Rule 7(3) of the Companies (Corporate Social Responsibility Policy) Rules, 2014 and amount required for set off for the Financial Year, if any: Not Applicable
- 6. Average Net Profit / (Net Loss) of the Company as per Section 135(5): (₹1,00,35,97,836.50)
- 7. (a) Two percent of Average Net Profit / (Net Loss) of the Company as per Section 135(5): (₹2,00,71,956.73)

- (b) Surplus arising out of the CSR projects or programmes or activities of the Previous Financial Years: Nil
- (c) Amount required to be set off for the Financial Year, if any: Nil
- (d) Total CSR obligation for the Financial Year (7a+7b-7c): Nil
- 8. (a) CSR amount spent or unspent for the Financial Year: Not Applicable

Total Amount	Amount Unspent (in ₹)					
Spent for the Financial Year (in ₹)	Total Amount transferred to Unspent CSR Account as per Section 135(6)		Amount transferred to any fund specified under Schedule VII as per second proviso to Section 135(5)			
	Amount (in ₹)	Date of Transfer	Name of the Fund	Amount (in ₹)	Date of Transfer	
-	-	-	-	-	-	

(b) Details of CSR amount spent against ongoing Projects for the Financial Year: Not Applicable

	_										
1	2	3		4	5	6	7	8	9		10
Name of the Project	Item from the list of activities in Schedule VII to the Act	Local area (Yes/ No)	Location of the	Project District	Project duration.	Amount allocated for the project (in ₹)	Amount spent in the Current Financial Year (in ₹)	Amount transferred to Unspent CSR Account for the project as per Section 135(6) (in ₹)	Mode of im- plementation Direct (Yes/No)	Mode of imple Through Imple Agency Name	
-	-	-	-	-	-	-	-	-	-	-	-
Total											

# (c) Details of CSR amount spent against other than Ongoing Projects for the Financial Year: Not Applicable

1	2	3	4		5	6		7
Name of the Project	Item from the list of activities in	Local area (Yes/ No)			Amount spent for the Project (₹ in Lakh)	plementation	lementation   Implementing Agency	
	Schedule VII to the Act		State	District		Direct (Yes/No)	Name	CSR Registration number
Total								

- (d) Amount spent in Administrative Overheads: None
- (e) Amount spent on Impact Assessment, if applicable: Not Applicable
- (f) Total Amount spent for the Financial Year (8b + 8c+ 8d + 8e): Not Applicable

(g) Excess amount for set off, if any:

SI. No.	Particulars	Amount (in ₹)
(i)	Two percent of Average Net profit / (Net Loss) of the Company as per Section 135(5)	(₹2,00,71,956.73)
(ii)	Total Amount Spent for the Financial Year	Nil
(iii)	Excess Amount Spent for the Financial Year [(ii)-(i)]	Not Applicable
(iv)	Surplus arising out of the CSR projects or programmes or activities of the previous Financial Years, if any	Nil
(v)	Amount available for set off in succeeding Financial Years [(iii)-(iv)]	Not Applicable

- 9. (a) Details of Unspent CSR amount for the preceding three Financial Years: Not Applicable as the Company was not required to spend amounts towards CSR activities in the past years as per applicable laws.
  - (b) Details of CSR amount spent in the Financial Year for Ongoing Projects of the Preceding Financial Year(s): Not Applicable
- 10. In case of creation or acquisition of capital asset, furnish the details relating to the asset so created or acquired through CSR spent in the Financial Year: Not Applicable

(asset-wise details)

- (a) Date of creation or acquisition of the capital asset(s).
- (b) Amount of CSR spent for creation or acquisition of capital asset.
- (c) Details of the entity or public authority or beneficiary under whose name such capital asset is registered, their address etc.
- (d) Provide details of the capital asset(s) created or acquired (including complete address and location of the capital asset).
- 11. Specify the reason(s), if the Company has failed to spend two per cent of the average Net Profit as per Section 135(5):

Not Applicable since the Company was not required to spend amounts on CSR activities as compared to the actual prescribed CSR expenditure for the year.

For and on behalf of the Board of Directors of Godrej Industries Limited

Nadir Godrej Chairman & Managing Director Chairperson - CSR Committee DIN: 00066195

> Place: Mumbai Date: May 17, 2024

Information pursuant to Section 134(3)(m) of the Companies Act, 2013, read with Rule 8 of the Companies (Accounts) Rules, 2014 in respect of Conservation of Energy, Technology Absorption and Foreign Exchange Earnings and Outgo for the Financial Year 2023-24

# A. Conservation of Energy and Water

I. Steps taken or impact on conservation of energy and water:

#### Valia:

- The Condensate Heat Recovery System has enabled us to reclaim and reuse heat from steam condensate, resulting in an energy savings of 4,900 KWH/Day and a notable enhancement in our overall energy efficiency.
- 2. Installation of Heat exchanger with shell and tube type has boosted production capacity from 250 MT to 300 MT while significantly reducing LP steam consumption in our Fat Splitting plant.

#### Ambernath:

- 1. Installation of the Spray Dryer Plant, incorporating steam air heaters, has significantly reduced power consumption by 20 KWH/MT, while contributing to a notable decrease in emissions of carbon dioxide, sulphur dioxide, nitrogen oxides, and particulate matter.
- 2. Heat recovery through exchangers in our Hydrogen Plant has resulted in a notable 25% reduction in steam consumption. The daily reduction in carbon emissions stands at 0.72 tons of  $CO_2$ .
- 3. Installation of an advanced  $H_2$  gas compressor enables us to recover approximately 200 Nm3 of gas.
- 4. Conducted thermography to assess the electrical panel's efficiency and identify potential energy losses.
- 5. Installed a 500 LPD solar water heater, replacing an old system. This initiative reduces reliance on conventional energy sources for water heating.
- 6. Implemented motion sensors for lighting control, this technology ensures that lighting is only active when needed, minimizing energy wastage.
- 7. We replaced old air conditioning units using R22 refrigerant with new units utilizing R32 refrigerant having HFC with low global warming potential.

# II. Steps taken by company to utilise alternate sources of energy:

Our efforts to increase our renewable energy portfolio include utilization of manufacturing by-products in energy production, use of biomass briquettes instead of Natural gas and Solar energy. In 2023-24, close to 56% of energy we consumed has been derived from renewable sources. Use of Solar energy in the form of solar roof top and use of pitch as fuel in place of furnace oil continues.

We also have our windmills in the State of Maharashtra, and we are wheeling our wind energy for our Ambernath plant. We have used 41 lakh wind units of electricity in FY 2023-24. 24% of plant's electrical consumption is from wind energy.

#### **Material Conservation**

We reduced our dependence on imported catalyst by adoption of Indigenous Catalyst in Crude Alcohol Synthesis plant and achieved substantial material conservation.

Efficiently decreased specific consumption of Catalyst in Stearic acid hydrogenation, optimizing resource usage.

## III. Capital Investment on Energy Conservation Equipments:

Your Company made capital investments amounting to ₹294.8 Crore during the Financial Year 2023-24 on energy conservation equipments.

# B. Technology Absorption

I. Efforts made towards Technology absorption / Specific areas in which R&D carried out by the Company:

During the year under review, Research & Development efforts in the following areas strengthened our Company's operations through technology absorption, adaptation and innovation:

- · Vegetable Oils & Fatty Acids & Fatty Alcohols.
- Biosurfactants & other Surfactants.
- Other Biotechnology products and Enzymatic processes.
- Glycerin & its ester derivatives for various applications.
- Applications development and Performance Evaluation for new products marketed and performance evaluation support for the existing product range.
- Derivatives of Fatty acids and Fatty alcohols, designed for Personal and Home care industries.
- Derivatives of Fatty acids and Glycerine for Metal working Fluids, Refining and Lube industry.
- Derivatives of Fatty acids, Ethoxylates and phosphate-based application in Agricultural and related areas.
- Customer centric support for Home, Personal and Oral Care Products, as well as Oilfield and agricultural applications.

# II. Benefits derived like product improvement, cost reduction, product development or import substitution

Benefits derived as a result of the above R&D:

- Manufacture of high value, fractionated fatty acids and fatty alcohols, specifically for the lubricant, oilfield, paper and polymer industries.
- Value added fatty alcohol and fatty acid derivatives commensurate to the newer market trends, so as to enter niche markets and wider applications including the animal nutrition.
- Understanding the impact of raw material quality and manufacturing process on the quality of the finished goods.
- Premium quality fatty acids and fatty alcohols from alternate raw materials.

III. In case of imported technology (imported during the last three years reckoned from the beginning of the financial year):

The Company has not imported any technology during the last 3 (three) years.

#### IV. Future Plan of Action:

- Value-added chemicals, derived from Glycerin, Fatty Acids and Fatty Alcohols so as to enter niche markets in the field of Personal Care, Agri products, Petro refining, Metal working Fluids and Lubricants, Paints & coatings and other industrial applications.
- Tailor-made value-added fatty acids & blends for Oil and Gas applications so as to reduce dependance on a particular feedstock.
- In an effort to make ingredients from our portfolio Green and sustainable, we will be trying to convert many of our ingredients processes to enzymatic route.
- Many new ingredients to be tried through Fermentation process.
- New applications to be developed with Soporolipid as an ingredient to create differentiation in terms of performance and IPR.
- Exploring the Castor oil chemistry and derivatives and applications.
- New Technology platforms to be developed with advanced technologies like Ozonolysis, Flow chemistry etc.
- Applications laboratory is being expanded in terms of facilities and manpower expertise.

## V. Expenditure on R&D:

(₹ in Crore)

Particulars	2023-24	2022-23
(a) Capital	3.84	5.96
(b) Recurring	5.08	6.40
Total	8.92	12.36
Total R&D expenditure as a percentage of total sales turnover	0.30%	0.28%

# C. Foreign Exchange Earnings and Outgo:

The Chemicals Division's exports were ₹771 Crore in the current year as compared to ₹1,383 Crore in the previous year. The Company continues to export fatty alcohol, fatty acid and other chemicals to over 62 countries including U.S.A., Japan, South Korea, Mexico, Brazil, China, France, Russian Federation, South Africa, U.A.E., & other countries.

(₹ in Crore)

Particulars	2023-24	2022-23
Foreign Exchange used	709.76	733.91
Foreign Exchange earned	752.91	1,326.64

Information pursuant to Section 197 of the Companies Act, 2013 read with Rule 5 of the Companies (Appointment and Remuneration of Managerial Personnel) Rules, 2014

Note: The information provided below is on standalone basis for Indian Listed entity.

1. Ratio of the remuneration of each Director to the median remuneration of all the employees of the Company for the Financial Year 2023-24:

Sr. No.	Name of Director	Ratio
1	Mr. Nadir Godrej, Chairman & Managing Director	139:1
2	Ms. Tanya Dubash, Whole Time Director	140:1
3	Mr. Nitin Nabar, Whole Time Director	181:1

Note: All the Independent Directors of the Company were paid Commission for the Financial Year 2023-24, in terms of the approval granted by the Shareholders of the Company.

Sitting fees have been paid to Non-Executive Directors for attending the Meetings of the Board of Directors and Committees thereof held during Financial Year 2023-24.

2. The percentage increase in remuneration of each director, Chief Financial Officer, Chief Executive Officer, Company Secretary or Manager, if any, in the Financial Year 2023-24:

The percentage increase in the remuneration of Directors and Key Managerial Personnel(s) receiving remuneration during the Financial Year 2023-24 was as stated hereunder:

Name	% change in remuneration in FY 2023-24 Increase / (Decrease)
Mr. Nadir Godrej, Managing Director	9.05%
Ms. Tanya Dubash, Whole Time Director	6.72%
Mr. Nitin Nabar, Whole Time Director	(45.06%)
Mr. Clement Pinto, Chief Financial Officer	(49.60%)
Ms. Tejal Jariwala, Company Secretary	44.86%

3. The percentage increase of median remuneration of employees in the Financial Year 2023-24 was 6.6%\*.

- 4. The number of permanent employees on the rolls of company as on March 31, 2024 was 1,050.
- 5. Average percentile increase already made in the salaries of employees other than the managerial personnel in the last Financial Year and its comparison with the percentile increase in the managerial remuneration and justification thereof and point out if there are any exceptional circumstances for increase in the managerial remuneration:

Average increase in salary of Company's employees other than the managerial personnel was 30.9%\* in the last Financial Year. On the other hand, managerial remuneration increased by 37.3%\*. The total managerial remuneration comprises of remuneration of the Managing Director and Executive Directors. The remuneration to Managerial personnel is as approved by the Members under the provisions of Companies Act, 2013 and necessary approvals are being obtained, wherever necessary.

6. Remuneration paid to Directors, Key Managerial Personnel and other Employees during the Financial Year 2023-24 was as per the Nomination and Remuneration policy of the company.

<sup>\*</sup> Based on actual Salary Payouts



# Report on Corporate Governance

In accordance with the provisions of Regulation 34(3) read with Schedule V and other applicable provisions of the Securities and Exchange Board of India (Listing Obligations and Disclosure Requirements) Regulations, 2015 ("the Listing Regulations"), the Directors of Godrej Industries Limited ("the Company") have pleasure in presenting the Company's Report on Corporate Governance for the Financial Year 2023-24.

# 1. THE COMPANY'S PHILOSOPHY

The Company is a part of the Godrej Group, which has an established reputation of honesty, integrity and sound governance over the years. The Company is, therefore, committed to maintaining the highest standards of Corporate Governance in its conduct towards Shareholders, employees, regulators, customers, suppliers, lenders and other Stakeholders. The Company's philosophy of corporate governance is to achieve business excellence by enhancing the long-term welfare of all its Stakeholders. The Company believes that corporate governance is about creating organisations that succeed in the marketplace with the right approach and values. This will enhance the value for all its Stakeholders.

## 2. BOARD OF DIRECTORS

# a) Board Structure

The Board of Directors is the apex body constituted by the Shareholders for overseeing the Company's overall functioning. The Board provides and evaluates the Company's strategic directions, management policies and their effectiveness, and ensures that Shareholders' long-term interests are being served.

The Company has an optimal combination of Executive, Non-Executive and Independent Directors to maintain the independence of the Board from the management, which is in conformity with the requirement of Section 149(4) of the Companies Act, 2013 ("the Act") and Regulation 17 of the Listing Regulations. The Board of Directors of the Company comprised of 10 (Ten) Directors as on March 31, 2024, which includes the Chairman & Managing Director and 2 (Two) Whole-Time Executive Directors. The remaining 7 (Seven) are Non-Executive Directors, of which 6 (Six) were Independent Directors. Since the Chairman of the Company, an Executive Director is a Promoter of the Company, more than half of the Board of Directors is comprised of Independent Directors. Below was the composition of the Board of Directors as on March 31, 2024:

Category	Name of Director	Director Identification Number (DIN)
Chairman and Managing Director	Mr. Nadir Godrej	00066195
Executive Directors:  Executive Director and Chief Brand Officer  Executive Director and President (Chemicals)	Ms. Tanya Dubash Mr. Nitin Nabar	00026028 06521655
Non-Executive Non-Independent Director	Mr. Pirojsha Godrej	00432983
Non-Executive Independent Directors	Mr. Mathew Eipe Dr. Ganapati Yadav Ms. Monaz Noble Ms. Shweta Bhatia Mr. Sandeep Murthy Mr. Ajaykumar Vaghani	00027780 02235661 03086192 03164394 00591165 00186764

#### Note:

- 1. Mr. Jamshyd Godrej (Non-Executive, Non-Independent Director) has resigned from directorship upon attaining the age of 75 (seventy-five) years with effect from January 24, 2024.
- 2. Mr. Mathew Eipe (Non-Executive, Independent Director) was re-appointed as an "Independent Director" for the second consecutive term commencing from May 13, 2024 up to June 6, 2027.
- 3. Dr. Ganapati Yadav (Non-Executive, Independent Director) was re-appointed as an "Independent Director" for the second consecutive term commencing from May 13, 2024 up to September 13, 2027.
- 4. As on the date of this report, Mr. Nitin Nabar has retired as a 'Director' of the Company with effect from close of business hours on April 30, 2024, and Mr. Vishal Sharma has been appointed as the 'Whole Time Director' (Additional-Executive, Non-Independent) designated as "Executive Director & Chief Executive Officer (Chemicals)" with effect from May 1, 2024.

None of the Directors of the Company is:

- (a) a Director in more than 10 (Ten) public limited companies As per Section 165 of the Act;
- (b) an Independent Director in more than 7 (Seven) listed companies OR 3 (Three) listed companies (in case he / she serves as a Whole Time Director in any listed Company As per Regulation 17A of the Listing Regulations;
- (c) a Member of more than 10 (Ten) Committees and Chairman / Chairperson of more than 5 (Five) Committees across all the Indian public limited companies in which he / she is a Director As per Regulation 26 of the Listing Regulations.

#### Inter se relationship amongst Directors

As on March 31, 2024, except Ms. Tanya Dubash and Mr. Pirojsha Godrej being siblings, no other Director was related to any other Director on the Board in terms of the definition of "relative" given under the Act.

# b) Board meetings held and Directors' attendance record

The Board meets at least once in a quarter to consider among other businesses, quarterly performance of the Company and Financial Results. To enable the Board to discharge its responsibilities effectively and take informed decisions, necessary information is made available to the Board. The maximum time gap between any 2 (Two) Meetings of the Board is not more than 120 (One Hundred and Twenty) days. The agenda of the Board is circulated in advance and contains all the relevant information. The Board periodically reviews compliance reports of all laws applicable to the Company. During the Financial Year 2023-24, 5 (Five) Board Meetings were held (i.e., on May 19, 2023, August 11, 2023, October 25, 2023, November 8, 2023 and February 9, 2024). The Board had accepted all the recommendations of all the Committees of the Board of Directors during the Financial Year 2023-24.

The names and categories of the Directors on the Board, number of Board Meetings held during the Financial Year under review and their attendance at Board Meetings and at the last Annual General Meeting (AGM), as also the number of Directorships and Committee positions held by them in other companies during the Financial Year ended March 31, 2024, are given hereunder:

Names of Director	Category of Directorship	Board Meetings held/ attended during the	Attendance at last AGM held on August 11, 2023	Directorships held in other public companies incorporated in India as at the	Number of Chairmanship/ Membership in Board Committees in other public companies as at the year- end#	
		year	2023	year-end <sup>s</sup>	Chairmanship	Membership
Mr. Nadir Godrej	Chairman & Managing Director, Promoter	5/5	Yes	6(4)	1	-
Mr. Jamshyd Godrej <sup>®</sup>	Non-Executive, Promoter	4/1	Yes	-	-	-
Mr. Pirojsha Godrej	Non-Executive	5/5	Yes	6(3)	1	1
Mr. Mathew Eipe	Non-Executive, Independent	5/5	Yes	2(0)	-	-
Dr. Ganapati Yadav	Non-Executive, Independent	5/5	Yes	3(3)	-	3
Ms. Monaz Noble	Non-Executive, Independent	5/5	Yes	1(0)	-	1
Ms. Shweta Bhatia	Non-Executive, Independent	5/4	No	0(0)	-	-
Mr. Sandeep Murthy	Non-Executive, Independent	5/5	Yes	2(0)	-	-
Mr. Ajaykumar Vaghani	Non-Executive, Independent	5/5	Yes	1(0)	-	-
Ms. Tanya Dubash	Executive, Whole-time	5/4	Yes	6(4)	-	1
Mr. Nitin Nabar	Executive, Whole-time	5/5	Yes	0(0)	-	-

#### Notes:

- 1. \$Alternate Directorships and Directorships in Private Companies, Section 8 Companies, Foreign Companies are excluded.
- 2. Figures in () denote Listed Companies.
- 3. \*Represents Chairmanships / Memberships of Audit Committee and Stakeholders' Relationship Committee of Indian Companies.
- 4. <sup>®</sup>Mr. Jamshyd Godrej, resigned from the directorship of the Company with effect from January 24, 2024. Accordingly, he was entitled to attend only 4 (four) board meetings of the Financial Year 2023-24.
- 5. Mr. Nadir Godrej, Chairman and Managing Director and Mr. Nitin S. Nabar, Executive Director are not Independent Directors of any other listed company and Ms. Tanya Dubash, Executive Director is an Independent Director of 2 (Two) Listed Companies.
- 6. Mr. Vishal Sharma has been appointed as Whole Time Director (Additional -Executive, Non-Independent) of the Company, designated as "Executive Director & Chief Executive Officer (Chemicals)" for a period starting from May 1, 2024 up to March 31, 2027. Necessary resolution for his appointment is being moved through postal ballot for approval of Shareholders.

# c) Details of Directors holding Directorship in other Listed Entities and the category of their Directorship as on March 31, 2024:

Name of Director	Name of Listed Entity where Directorship is held	Category of Directorship
	Godrej Consumer Products Limited	Non-Executive, Non-Independent
Mu Naciiu Caduai	Godrej Properties Limited	Non-Executive, Non-Independent
Mr. Nadir Godrej	Godrej Agrovet Limited	Non-Executive, Non-Independent
	Astec LifeSciences Limited	Non-Executive, Non-Independent
	Meghmani Organics Limited	Non-Executive, Independent
Dr. Ganapati Yadav	Bhageria Industries Limited	Non-Executive, Independent
	Clean Science and Technology Limited	Non-Executive, Independent
	Godrej Consumer Products Limited	Non-Executive, Non-Independent
	Godrej Agrovet Limited	Non-Executive, Non-Independent
Ms. Tanya Dubash	Britannia Industries Limited	Non-Executive, Independent
	Escorts Kubota Limited	Non-Executive, Independent
	Godrej Consumer Products Limited	Non-Executive, Non-Independent
Mr. Pirojsha Godrej	Godrej Properties Limited	Executive, Non-Independent
	Godrej Agrovet Limited	Non-Executive, Non-Independent

Note: Mr. Mathew Eipe, Ms. Shweta Bhatia, Ms. Monaz Noble, Mr. Sandeep Murthy, Mr. Ajaykumar Vaghani and Mr. Nitin Nabar, Directors of the Company were not holding the office of a Director in any other Listed Entity during the Financial Year 2023-24.

# d) Chart / Matrix of Skills / Expertise / Competence of the Board of Directors in context to Company's business and sector:

We recognize the importance of having a Board comprising of Directors who have a range of experiences, capabilities and diverse points of view. This helps us create an effective and well-rounded Board. The capabilities and experiences sought in the Board of Directors of our Company are outlined as below:

## Skills / Expertise / Competence

Strategy & Business – Is or has been the Chief Executive Officer, Chief Operating Officer or held any other leadership position in an organization leading to significant experience in strategy or business management. Brings ability to identify and assess strategic opportunities and threats in the context of the business.

Industry Expertise – Expertise with respect to the sector the organization operates in. Has an understanding of the 'big picture' in the given industry and recognizes the development of industry segments, trends, emerging issues and opportunities.

Market Expertise – Expertise with respect to the geography the organization operates in. Understands the macro-economic environment, the nuances of the business, consumers and trade in the geography, and has the knowledge of the regulations & legislations of the market/(s) the business operates in.

**Technology & Future Readiness Perspective** – Expertise with respect to business specific technologies such as in the field of R&D, Operations etc. Has experience and adds perspective on the future ready skills required by the organization such as Digital, Sustainability etc.

#### Skills / Expertise / Competence

People & Talent Understanding – Experience in human resource management such that they bring in a considered approach to the effective management of people in an organization.

Governance, Finance & Risk – Has an understanding of the law and application of corporate governance principles in a commercial enterprise of similar scale. Capability to provide inputs for strategic financial planning, assess financial statements and oversee budgets for the efficient use of resources. Ability to identify key risks for the business in a wide range of areas including legal and regulatory.

Diversity of Perspective – Provides a diversity of views to the board that is valuable to manage our customer, consumer, employee, key stakeholder or shareholders.

#### Name of the Director possessing the skills / expertise / competence:

Director Names / Skills	Strategy & Expertise	Industry Expertise	Market Expertise	Technology Perspective	People & Talent Understanding	Governance, Finance & Risk	Diversity of Perspective
Nadir Godrej	~	~	~	~		<b>~</b>	
Pirojsha Godrej	~		<b>~</b>			<b>~</b>	~
Tanya Dubash	~		<b>~</b>			<b>~</b>	~
Nitin Nabar	~	~	<b>~</b>		<b>~</b>	<b>~</b>	
Mathew Eipe	<b>V</b>	~	<b>~</b>		~	<b>~</b>	
Ganapati Yadav				<b>✓</b>		<b>~</b>	~
Monaz Noble	~		<b>~</b>			~	~
Shweta Bhatia	<b>V</b>		<b>~</b>			<b>~</b>	~
Sandeep Murthy	~		<b>~</b>			<b>~</b>	~
Ajaykumar Vaghani	~		<b>~</b>	<b>~</b>			~

# e) Independent Directors

A separate meeting of Independent Directors was held on February 9, 2024, which was attended by all the Independent Directors of the Company.

All the Independent Directors of the Company have given declarations that they meet the criteria of independence as prescribed under Section 149(6) of the Act read with Regulation 16(1)(b) of the Listing Regulations. The Board of Directors of the Company hereby confirms that in their opinion, all the Independent Directors of the Company fulfil the conditions specified in the Listing Regulations and are independent of the management of the Company.

All Independent Directors of the Company have been appointed / re-appointed as per the provisions of the Act. Formal letters of appointment / re-appointment have been issued to the Independent Directors. The terms and conditions of their appointment / re-appointment are disclosed on the Company's website, viz. <a href="https://www.godrejindustries.com">www.godrejindustries.com</a>.

## Familiarisation Programmes for Independent Directors

The Company has conducted the familiarisation program for Independent Directors during the year. The Program aims to provide insights into the Company to enable the Independent Directors to understand its business in depth, to acclimatise them with the processes, businesses and functionaries of the Company and to assist them in performing their role as Independent

Directors of the Company. The Company's Policy of conducting the Familiarisation Program has been disclosed on the website of the Company, viz. www.godrejindustries.com.

# f) Information supplied to the Board

Among others matters, this includes:

- Annual operating plans and budgets, capital budgets, and any updates thereon.
- Quarterly results of the Company.
- Minutes of meetings of Audit Committee and other committees of the Board of Directors.
- Information on recruitment and remuneration of senior officers just below the Board level.
- Materially important show cause, demand, prosecution and penalty notices.
- Fatal or serious accidents or dangerous occurrences, any materially significant effluent or pollution problems.
- Any materially relevant default in financial obligations to and by the Company or substantial non-payment for goods sold by the Company.
- Any issue which involves possible public or product liability claims of a substantial nature.
- Details of any joint venture or collaboration agreement.
- Transactions that involve substantial payment towards goodwill, brand equity or intellectual property.
- Significant labour problems and their proposed solutions.
- Significant development in the human resources and industrial relations front.
- Sale of material nature of investments, subsidiaries, assets, which is not in the normal course
  of business.
- Quarterly details of foreign exchange exposure and the steps taken by management to limit the risks of adverse exchange rate movement.
- Non-compliance of any regulatory, statutory nature or listing requirements as well as shareholder services such as non-payment of dividend and delays in share transfer.

### 3. COMMITTEES OF THE BOARD

## (A) AUDIT COMMITTEE

In terms of Regulation 18 of the Listing Regulations and Section 177 of the Act, the Audit Committee of the Board of Directors, as on March 31, 2024, comprised of 5 (Five) Directors. The details of composition of the Audit Committee and the details of Meetings attended by the Directors during the Financial Year under review was as under:

Names of Committee Members	Category of Directorship	No. of Meetings attended
Mr. Mathew Eipe, Chairperson		4
Ms. Monaz Noble, Member	Non-Executive,	4
Dr. Ganapati Yadav, Member	Independent	4
Mr. Sandeep Murthy, Member		4
Mr. Nitin Nabar, Member*	Executive	4
Mr. Vishal Sharma, Member\$	Executive	Not Applicable

- \*Mr. Nitin Nabar retired as 'Director' of the Company w.e.f. close of business hours on April 30, 2024.
- \$Mr. Vishal Sharma has been inducted as a Member of the Audit Committee w.e.f. May 1, 2024.

All the Members of the Audit Committee possess the requisite qualification for being Members of the Audit Committee and also possess sound knowledge of finance, accounting practices and internal controls.

The Audit Committee invites such of the executives, as it considers appropriate (and particularly the head of the finance function) to be present at its Meetings. The representatives of the Statutory Auditors and Internal Auditors are invited to attend the Audit Committee Meetings. They have attended all the Meetings during the Financial Year and have shared their observations to the Audit Committee.

Ms. Tejal Jariwala, Company Secretary & Compliance Officer acts as the Secretary for the Audit Committee Meetings.

There were 4 (Four) Audit Committee Meetings held during the Financial Year 2023-24 (i.e. on May 19, 2023, August 11, 2023, November 8, 2023 and February 9, 2024) and the gap between 2 (Two) Meetings did not exceed 120 (One Hundred and Twenty) days. The necessary quorum was present for all the Meetings.

In terms of the Companies (Cost Records and Audit) Rules, 2014 read with the Companies (Audit and Auditors) Rules, 2014, the Company has maintained cost records in its books of accounts for the Financial Year 2023-24. The Cost Audit Report issued by the Cost Auditor of the Company is placed for review to the Audit Committee and the same is recommended to the Board of Directors for approval.

The terms of reference of the Audit Committee are as follows:

- a) Oversight of the Company's financial reporting process and the disclosure of its financial information to ensure that the financial statement is correct, sufficient and credible;
- b) To recommend the appointment, remuneration and terms of appointment of Auditors of the Company as may be applicable;
- c) To approve payment to Statutory Auditors for any other services rendered by the Statutory Auditors;
- d) To review and monitor the Auditors' independence and performance, and effectiveness of audit process;
- e) To examine / review the financial statement and the Auditors' Report thereon with the Management, before submission to the board of directors for approval, with particular reference to:
  - i. matters required to be included in the Director's Responsibility Statement to be included in the Board's Report in terms of clause (c) of sub-section (3) of Section 134 of the Companies Act:
  - ii. changes, if any, in accounting policies and practices and reasons for the same;
  - iii.major accounting entries involving estimates based on the exercise of judgment by management;
  - iv. significant adjustments made in the financial statements arising out of audit findings;
  - v. compliance with listing and other legal requirements relating to financial statements;

- vi. disclosure of any related party transactions; and
- vii. modified opinion(s) in the draft audit report.
- f) Reviewing, with the Management, the quarterly financial statements before submission to the Board of Directors for approval;
- g) To grant approval for or any subsequent modification of transactions of the Company with related parties;
- h) To scrutinize inter-corporate loans and investments;
- i) To consider valuation of undertakings or assets of the Company, wherever it is necessary;
- j) To evaluate internal financial controls and risk management systems;
- k) Reviewing, with the Management, the statement of uses / application of funds raised through an issue (public issue, rights issue, preferential issue, etc.), the statement of funds utilized for purposes other than those stated in the offer document / prospectus / notice and the report submitted by the monitoring agency monitoring the utilization of proceeds of a public or rights issue, and making appropriate recommendations to the Board of Directors to take up steps in this matter;
- I) To monitor the end use of funds raised through public offers and related matters;
- m) Reviewing, with the Management, performance of Statutory and Internal Auditors, adequacy of the internal control systems;
- Reviewing the adequacy of internal audit function, including the structure of the internal audit department, staffing and seniority of the official heading the department, reporting structure coverage and frequency of internal audit;
- o) Discussion with Internal Auditors of any significant findings and follow up there on;
- p) Reviewing the findings of any internal investigations by the Internal Auditors into matters where there is suspected fraud or irregularity or a failure of internal control systems of a material nature and reporting the matter to the Board of Directors;
- q) Discussion with Statutory Auditors before the audit commences, about the nature and scope of audit as well as post-audit discussion to ascertain any area of concern;
- r) To look into the reasons for substantial defaults in the payment to the depositors, debenture holders, shareholders (in case of non-payment of declared dividends) and creditors;
- s) To review the functioning of the whistle blower mechanism;
- t) To approve of appointment of Chief Financial Officer after assessing the qualifications, experience and background, etc. of the candidate;
- u) To investigate into any above matter or referred to it by the Board of Directors and for this
  purpose, it to have full access to information contained in the records of the Company and
  external professional advice, if necessary;
- v) To mandatorily review the following information:
  - Management Discussion and Analysis of financial condition and results of operations;
  - > Statement of significant related party transactions (as defined by the audit committee), submitted by management;
  - Management letters / letters of internal control weaknesses issued by the Statutory Auditors;

- Internal Audit Reports relating to internal control weaknesses;
- > Review of the appointment, removal and terms of remuneration of the Chief Internal Auditor;
- Statements of deviations: quarterly statement of deviation(s) including report of monitoring agency, if applicable, submitted to stock exchange(s) in terms of Regulation 52 of the Listing Regulations; and
- w) Reviewing the utilization of loans and/ or advances from/investment by the holding company in the subsidiary exceeding rupees 100 crore or 10% of the asset size of the subsidiary, whichever is lower including existing loans / advances / investments existing as on the date of coming into force of this provision;
- x) Consider and comment on rationale, cost-benefits and impact of schemes involving merger, demerger, amalgamation etc., on the listed entity and its shareholders;
- y) To perform such other functions and duties as may be required to be performed by the Audit Committee under the applicable provisions of the Companies Act and/or the Rules made thereunder and/or the Listing Regulations, including any amendment(s) thereto as may be made from time to time.

## (B) NOMINATION AND REMUNERATION COMMITTEE

In terms of Regulation 19 of the Listing Regulations and Section 178 of the Act, the Nomination and Remuneration Committee, as on March 31, 2024, comprised of 4 (Four) Directors. The details of composition of the Nomination and Remuneration Committee and the details of Meetings attended by the Directors during the Financial Year under review was as under:

Names of Committee Members	Category of Directorship	No. of Meetings attended
Mr. Mathew Eipe, Chairperson		3
Ms. Monaz Noble, Member	Non-Executive,	3
Ms. Shweta Bhatia, Member	Independent	2
Mr. Sandeep Murthy, Member		2

This Committee looks at all matters pertaining to the appointment and remuneration of the Managing Director, Executive Directors, Key Managerial Personnel and Senior Management Personnel and administration of the Employee Stock Option Scheme of the Company, i.e. Godrej Industries Limited - Employee Stock Grant Scheme, 2011 (ESGS 2011).

Ms. Tejal Jariwala, Company Secretary & Compliance Officer acts as the Secretary for the Nomination and Remuneration Committee Meetings.

There were 3 (Three) Nomination and Remuneration Committee Meetings held during the Financial Year 2023-24 (i.e. on May 19, 2023, January 3, 2024 and February 9, 2024). The necessary quorum was present at the Meetings.

The terms of reference of the Nomination and Remuneration Committee are as follows:

a. For every appointment of an Independent Director, the Nomination and Remuneration Committee shall evaluate the balance of skills, knowledge and experience on the Board and

on the basis of such evaluation, prepare a description of the role and capabilities required of an Independent Director. The person recommended to the Board for appointment as an Independent Director shall have the capabilities identified in such description.

For the purpose of identifying suitable candidates, the Committee may:

- a. use the services of an external agencies, if required;
- b. consider candidates from a wide range of backgrounds, having due regard to diversity; and
- c. consider the time commitments of the candidates
- b. Formulation of the criteria for determining qualifications, positive attributes and independence of a director and recommend to the Board of Directors a policy relating to, the remuneration of the directors, key managerial personnel and other employees.
- c. To identify persons who are qualified to become directors and persons who may be appointed in Senior Management Position including Key Managerial Personnel in accordance with the criteria laid down and recommend to the Board of Directors their appointment and removal.
- d. Formulation of criteria for evaluation of performance of Independent Directors and the Board of Directors.
- e. To recommend to the Board of Directors, qualifications, appointment, remuneration and removal of directors, key managerial personnel and persons in senior management positions in accordance with the Nomination and Remuneration policy.
- f. To devise a policy on diversity of Board of Directors.
- g. To carry out performance evaluation of every Director in accordance with the Nomination and Remuneration policy.
- h. To consider grant of stock options to eligible Directors, to formulate detailed terms and conditions of Employee Stock Grant Scheme (ESGS) and to administer and exercise superintendence over ESGS.
- i. Whether to extend or continue the term of appointment of the Independent Director, on the basis of the report of performance evaluation of independent directors.
- j. Recommend to the board, all remuneration, in whatever form, payable to senior management.

The Committee is also responsible for recommending to the Board a policy relating to the appointment of the Directors, Key Managerial Personnel, Senior Management and their remuneration. In line with this requirement, the Board has adopted the 'Board Appointment Policy', 'Total Rewards Philosophy of Godrej Industries Limited' and the 'Nomination and Remuneration Policy'. These Policies outline the appointment criteria and qualifications, the term/tenure of the Directors on the Board of Godrej Industries Limited and the matters related to remuneration of the Directors, KMPs and Senior Management. The Nomination and Remuneration Policy has been put up on the website of the Company, viz. <a href="https://www.godrejindustries.com">www.godrejindustries.com</a>.

Commission, in addition to the sitting fees, of an amount of ₹10,00,000/- (Rupees Ten Lakh Only) was paid to each Independent Director of the Company for the Financial Year 2023-24 in terms of the approval granted by the Shareholders of the Company.

Details of Sitting Fees and Commission paid to Non-Executive Directors during the Financial Year 2023-24

(Amount in ₹)

Names of Directors	Sitting fees	Commission
Mr. Jamshyd Godrej*	1,00,000	Not Applicable
Mr. Pirojsha Godrej	5,00,000	Not Applicable
Mr. Mathew Eipe	24,00,000	10,00,000
Dr. Ganapati Yadav	16,00,000	10,00,000
Ms. Monaz Noble	12,00,000	10,00,000
Ms. Shweta Bhatia	8,00,000	10,00,000
Mr. Sandeep Murthy	15,00,000	10,00,000
Mr. Ajaykumar Vaghani	5,00,000	10,00,000

<sup>\*</sup> Resigned w.e.f January 24, 2024

#### Remuneration to Executive Directors

The remuneration of the Managing Director and Executive Directors is in consensus with the Company's size, industry practice and overall performance of the Company. The Nomination and Remuneration Committee submits its recommendation to the Board, which after considering the recommendation takes decision on the remuneration payable to the Managing Directors and Executive Directors (which also includes annual increments and performance bonus) in accordance with the provisions of the Companies Act, 2013, subject to approval of the Members, wherever required.

The details of remuneration packages of the Executive Directors is given herein below:

(Amount in ₹)

Names of Directors	Designation	Salary and Allowances	Perquisites	Retirement Benefits	Total
Mr. Nadir Godrej	Chairman & Managing Director	7,84,10,051	38,00,245	39,84,726	8,61,95,022
Ms. Tanya Dubash	Executive Director & Chief Brand Officer	7,98,25,826	91,45,731	28,34,015	9,18,05,572
Mr. Nitin Nabar	Executive Director & President (Chemicals)	4,63,98,314	1,18,57,909	16,54,328	5,99,10,551

# Notes:

The service contract of Mr. Nadir Godrej is for a period of 3 (Three) years from April 1, 2023 up to March 31, 2026. The service contract of Ms. Tanya Dubash is for a period of 3 (Three) years beginning from April 1, 2022 up to March 31, 2025. The Agreements may be terminated by either party giving to the other party 3 (Three) months' notice in writing. There is no separate provision for payment of severance fees.

The service contract of Mr. Nitin Nabar ended on April 30, 2024.

# Directors with materially significant Related Party Transactions, pecuniary or business relationship with the Company

Except for drawing remuneration by the Managing Director and the Executive Directors and payment of Sitting Fees & Commission to Non-Executive Directors, none of the Directors have any other material significant Related Party Transactions, pecuniary or business relationship with the Company. Attention of the Members is drawn to the disclosures of transactions with Related Parties as set out in Note No. 41 to the Standalone Financial Statement forming a part of the Annual Report.

In preparation of the Financial Statements, your Company has adopted accounting policies which are in line with the Indian Accounting Standards notified under Section 133 of the Companies Act, 2013 read together with the Companies (Indian Accounting Standards) Rules, 2015. The significant accounting policies, which are consistently applied, have been set out in the Notes to the Accounts. Suitable disclosure as required by the Indian Accounting Standards (Ind-AS 24) has been made in the Notes to the Financial Statements.

Number of shares and convertible instruments held by Non-Executive Directors as on March 31, 2024 is given below:

Names of Non-Executive Directors	Equity Shares	Convertible Instruments
Mr. Mathew Eipe	82,434	Nil
Mr. Pirojsha Godrej	7,41,758	Nil

**Note:** No other Non-Executive Director of the Company is holding Equity Shares / Convertible Instruments of the Company.

#### Stock Options to Directors

The Company has not granted any Stock Options to any of its Promoter Directors / Independent Directors during the Financial Year 2023-24.

Mr. Nitin Nabar, Executive Director & President (Chemicals) was allotted 14,370 Equity Shares under Godrej Industries Limited- Employee Stock Grant Scheme, 2011 (ESGS 2011) during the Financial Year 2023-24.

## Performance Evaluation Criteria for Independent Directors

Performance evaluation of Directors is carried out through a structured questionnaire which was prepared after taking into consideration various aspects of the Board's functioning, composition of the Board and its Committees, culture, execution and performance of specific duties, obligations and governance.

In particular, an Independent Director shall be a person who shall:

- i. uphold ethical standards of integrity and probity;
- ii. act objectively and constructively while exercising his duties;
- iii. exercise his responsibilities in a bona fide manner in the interest of the Company;
- iv. devote sufficient time and attention to his professional obligations for informed and balanced decision making;
- not allow any extraneous considerations that will vitiate his exercise of objective independent judgment in the paramount interest of the Company as a whole, while concurring in or dissenting from the collective judgment of the Board of Directors in its decision making;

- vi. not abuse his position to the detriment of the Company or its Shareholders or for the purpose of gaining direct or indirect personal advantage or advantage for any associated person;
- vii. refrain from any action that would lead to loss of his independence;
- viii. where circumstances arise which make an Independent Director lose his independence, the Independent Director must immediately inform the Board accordingly;
- ix. assist the Company in implementing the best corporate governance practices.

# (C) STAKEHOLDERS' RELATIONSHIP COMMITTEE

In terms of Regulation 20 of the Listing Regulations and Section 178 of the Act, the Stakeholders' Relationship Committee, as on March 31, 2024, comprised of 5 (Five) Directors. The details of composition of the Stakeholders' Relationship Committee and the details of Meetings attended by the Directors during the Financial Year under review was as under:

Names of Committee Members	Category of Directorship	No. of Meetings attended	
Mr. Mathew Eipe, Chairperson	Non Everytive Independent	4	
Ms. Shweta Bhatia, Member	Non-Executive, Independent	2	
Mr. Nadir Godrej, Member		4	
Ms. Tanya Dubash, Member		2	
Mr. Nitin Nabar, Member*	Executive	4	
Mr. Vishal Sharma, Member <sup>\$</sup>		Not Applicable	

<sup>- \*</sup>Mr. Nitin Nabar retired as 'Director' of the Company w.e.f. close of business hours on April 30, 2024.

The functioning and the terms of reference of the Committee are as prescribed and in due compliance with Regulation 20 read with Part D of Schedule II to the Listing Regulations and Section 178 of the Act, as applicable, and include reviewing existing investor redressal system, redressing Shareholder complaints like delay in transfer of shares, non-receipt of Annual Report, non-receipt of dividend warrants, complaints from debenture holders etc. and suggesting improvements in investors' relations.

There were 4 (Four) Stakeholders' Relationship Committee Meetings held during the Financial Year 2023-24 (i.e. on May 19, 2023, August 11, 2023, October 25, 2023 and February 9, 2024). The necessary quorum was present for all the Meetings.

## Name and Designation of Compliance Officer:

Ms. Tejal Jariwala, Company Secretary is the Compliance Officer of the Company.

Details of Shareholder's complaints received and disposed off during the Financial Year 2023-24:

Complaints outstanding as on April 1, 2023	Nil
Complaints received during the year ended March 31, 2024	39
Complaints resolved during the year ended March 31, 2024	39
Complaints outstanding as on March 31, 2024	Nil

<sup>- \$</sup>Mr. Vishal Sharma has been inducted as a Member of the Stakeholders' Relationship Committee w.e.f. May 1, 2024.

The terms of reference of the Stakeholders' Relationship Committee are as follows:-

- To specifically look into various aspects of interest of shareholders, debenture holders and other security holders.
- Resolve the grievances of the security holders of the listed entity including complaints related to transfer/transmission of shares, non-receipt of annual report, non-receipt of declared dividends, issue of new/duplicate certificates, general meetings etc.
- Review the measures taken for effective exercise of voting rights by shareholders.
- Review the adherence to the service standards adopted by the Company in respect of various services being rendered by its Registrar & Share Transfer Agent.
- Review the various measures and initiatives taken by the Company for reducing the quantum of unclaimed dividends and ensuring timely receipt of dividend warrants/annual reports/statutory notices by the shareholders of the company.
- Consider any other duties or obligations as may be referred to it by the Board of Directors.

# (D) RISK MANAGEMENT COMMITTEE

In terms of Regulation 21 of the Listing Regulations, the Risk Management Committee, as on March 31, 2024, comprised of 5 (Five) Members. The details of composition of the Risk Management Committee and the details of Meetings attended by the Directors during the Financial Year under review was as under:

Names of Committee Members	Category of Directorship	No. of Meetings attended
Mr. Nadir Godrej, Chairperson	Executive Directors	3
Mr. Nitin Nabar, Member*	Executive Directors	3
Mr. Mathew Eipe, Member	Non Everything Independent	3
Dr. Ganapati Yadav, Member	Non Executive, Independent	3
Mr. Clement Pinto, Member	Chief Financial Officer	3
Mr. Vishal Sharma, Member <sup>\$</sup>	Executive	Not Applicable

<sup>- \*</sup>Mr. Nitin Nabar retired as 'Director' of the Company w.e.f. close of business hours on April 30, 2024.

There were 3 (Three) Risk Management Committee Meetings held during the Financial Year 2023-24 (i.e. on May 19, 2023, October 25, 2023 and February 9, 2024) and the gap between 2 (Two) meetings did not exceed 180 (One Hundred and Eighty) days. The necessary quorum was present for all the Meetings.

The Company's Risk Management Committee has the following role, duties, responsibilities and authority:

- 1. To formulate a detailed Risk Management Policy which shall include:
  - (a) A framework for identification of internal and external risks specifically faced by the Company, in particular including financial, operational, sectoral, sustainability (Particularly, ESG related risks), information, cyber security risks or any other risk as may be determined by the Committee.
  - (b) Measures for risk mitigation including systems and processes for internal control of identified risks.
  - (c) Business continuity plan.

<sup>- §</sup>Mr. Vishal Sharma has been inducted as a Member of the Risk Management Committee w.e.f. May 1, 2024.

- 2. To ensure that appropriate methodology, processes and systems are in place to monitor and evaluate risks associated with the business of the Company;
- 3. To monitor and oversee implementation of the risk management policy, including evaluating the adequacy of risk management systems;
- 4. To periodically review the risk management policy, at least once in two years, including by considering the changing industry dynamics and evolving complexity;
- 5. To keep the Board of Directors informed about the nature and content of its discussions, recommendations and actions to be taken;
- 6. The appointment, removal and terms of remuneration of the Chief Risk Officer (if any) shall be subject to review by the Risk Management Committee.
- 7. The Risk Management Committee shall coordinate its activities with other committees, in instances where there is any overlap with activities of such committees, as per the framework laid down by the Board of Directors.
- 8. The Risk Management Committee shall have powers to seek information from any employee, obtain outside legal or other professional advice and secure attendance of outsiders with relevant expertise, if it considers necessary.
- This Committee shall be responsible to monitor and review the risk management plan of the Company and the existing Forex Committee and the Business Risk Committee of the Company shall report to this Committee.
- 10. The Committee shall monitor and review the Risk Management Plan periodically.
- 11. Ensuring appropriate risk management systems and controls are in place and its evaluation and review including Risk assessment and risk minimisation procedures.

# (E) CORPORATE SOCIAL RESPONSIBILITY COMMITTEE

In terms of Section 135 of the Act, the Corporate Social Responsibility Committee, as on March 31, 2024, comprised of 4 (Four) Directors. The details of composition of the Corporate Social Responsibility Committee and the details of Meetings attended by the Directors during the Financial Year under review was as under:

Names of Committee Members	Category of Directorship	No. of Meetings attended
Mr. Nadir Godrej, Chairperson		1
Ms. Tanya Dubash, Member	Executive	NIL
Mr. Nitin Nabar, Member*		1
Mr. Mathew Eipe, Member	Non-Executive, Independent	1
Mr. Visha Sharma <sup>\$</sup>	Executive	NA

<sup>- \*</sup>Mr. Nitin Nabar retired as 'Director' of the Company w.e.f. close of business hours on April 30, 2024.

The Corporate Social Responsibility Committee met once during the Financial Year 2023-24, on February 9, 2024.

Pursuant to the provisions of Section 135 of the Act, CSR Committee has been constituted by the Board of Directors. The Committee's prime responsibilities are as under:

• Formulate and recommend to the Board, a Corporate Social Responsibility Policy which shall indicate the activities to be undertaken by the Company in areas or subject, specified in Schedule VII to the Act:

SMr. Vishal Sharma has been inducted as a Member of the Corporate Social Responsibility Committee w.e.f. May 1, 2024.

- Recommend the amount of expenditure to be incurred on the activities referred to in clause above;
- · Monitor the Corporate Social Responsibility Policy of the Company from time to time;
- To recommend the amount to be spent by the Company towards CSR activities
- To review the progress made at least once a year
- To formulate and recommend Annual Action Plan to the Board with shall include:
  - i. the list of CSR projects or programs that are approved to be undertaken in areas or subjects specified in Schedule VII of the Act;
  - ii. the manner of execution of such projects or programs;
  - iii.the modalities of utilization of funds and implementation schedules for the projects or programs;
  - iv. monitoring and reporting mechanism for the projects or programs; and
  - v. details of need and impact assessment, if any, for the projects undertaken by the company

Provided that Board may alter such plan at any time during the financial year, as per the recommendation of its CSR Committee, based on the reasonable justification to that effect.

### 4. GENERAL BODY MEETINGS

## (a) Details of last 3 (Three) Annual General Meetings (AGMs):

The date, time and venue of Annual General Meetings held during the preceding 3 (Three) Financial Years and the Special Resolutions passed thereat were as follows:

Year	Venue	Date	Time	Special Resolutions passed
2020-21	Meeting was conducted through Video Conferencing / Other Audio Visual Means by availing services of Central Depository Services (India) Limited ("CDSL")	August 13, 2021	3.30 P.M. (IST)	<ol> <li>Approval for re-appointment of and remuneration payable to Ms. Tanya Dubash as "Whole Time Director" of the Company for a period of 3 (Three) years, w.e.f. April 1, 2022 to March 31, 2025;</li> <li>Approval for re-appointment of and remuneration payable to Mr. Nitin Nabar as "Whole Time Director" of the Company for a period of 2 (Two) years and 1 (One) month, w.e.f. April 1, 2022 to April 30, 2024;</li> <li>Payment of Commission to Independent Directors of the Company.</li> </ol>
2021-22	Meeting was conducted through Video Conferencing / Other Audio Visual Means by availing services of Central Depository Services (India) Limited ("CDSL")	August 12, 2022	3:00 P.M. (IST)	Approval for re-appointment of and remuneration payable to Mr. Nadir Godrej as "Managing Director" (designated as the 'Chairman and Managing Director') of the Company for a period of 3 (Three) years, w.e.f. April 1, 2023 to March 31, 2026.

Year	Venue	Date	Time	Special Resolutions passed
2022-23	Meeting was conducted through Video Conferencing / Other Audio Visual Means by availing services of Central Depository Services (India) Limited ("CDSL")	August 11, 2023	3:00 P.M. (IST)	<ol> <li>Approval for re-appointment of Mr. Mathew Eipe as an "Independent Director" of the Company</li> <li>Approval for re-appointment of Dr. Ganapati Yadav as an "Independent Director" of the Company</li> </ol>

(b) Details of Special Resolutions passed at the Extraordinary General Meetings (EGM) during the Financial Year 2023-24:

No Extraordinary General Meeting was held during the Financial Year 2023-24.

# (c) Postal Ballot:

i) During the Financial Year 2023-24, 2 (Two) Postal Ballots were conducted, and the following resolutions were passed by requisite majority.

Postal Ballot Notice dated November 8, 2023 and the Date of Passing of the Special Resolution was December 19, 2023:

Resolution	Type of Resolution	Votes in favour of Resolution		Votes against the Resolution	
		No. of votes	% to total votes	No. of votes	% to total votes
Approval for increase in Borrowing Powers of the Company under Section 180(1)(c) of the Companies Act, 2013.	Special	29,06,71,338	96.86	94,34,552	3.14
Approval for raising of funds by way of issuance of Unsecured Non-Convertible Debentures (NCDs) / Bonds / Other Instruments aggregating to ₹1,500 Crore (Rupees One Thousand Five Hundred Crore) and to delegate the powers to the Management Committee in this regard.	Special	29,90,93,967	99.66	10,11,918	0.34

Postal Ballot Notice dated February 9, 2024 and the Date of Passing of the Special Resolution was March 17, 2024:

Resolutions	Type of			Votes against the Resolution	
	Resolution	No. of votes	% to total votes	No. of votes	% to total votes
Approval for further investment of up to ₹900 crore (Rupee Nine Hundred Crore) in Godrej Capital Limited, Subsidiary Company.		29,49,90,318	99.99	5,610	0.01

#### (ii) Person who conducted the Postal Ballot exercise

Mr. Kalidas Vanjpe, Practicing Company Secretary conducted the Postal Ballot exercise for the Postal Ballot Notices dated November 8, 2023 and February 9, 2024.

#### (d) Procedure adopted for Postal Ballot:

- 2 (Two) Postal Ballots were conducted during the Financial Year 2023-24 and the following procedure was adopted by the Company for each Postal Ballot:-
- i. The Board of Directors, at its Meeting, approved the items to be passed through Postal Ballot and authorized one of the functional Directors and the Company Secretary to be responsible for the entire process of Postal Ballot.
- ii. A professional such as a Chartered Accountant / Company Secretary, who was not in the employment of the Company, was appointed as the Scrutinizer for the postal ballot process.
- iii. Notice of Postal Ballot was sent to the Shareholders only through email. E-voting facility was also offered to eligible Shareholders to enable them to cast their votes electronically.
- iv. An advertisement was published in a national newspaper and a vernacular newspaper about the dispatch of Postal Ballot Notice along with ballot papers.
- v. The Scrutinizer gave his report to the Chairman / Director of the Company, as may be authorized by the Chairman.
- vi. The Chairman / Director / Key Managerial Personnel as authorised by the Chairman, announced the results of the Postal Ballot on receipt of the Scrutinizer's Report.
- vii. The results were intimated to the Stock Exchange(s) and are also hosted on the Company's website, <a href="https://www.godrejindustries.com">www.godrejindustries.com</a>.

#### (e) Whether any Special Resolution is proposed to be conducted through Postal Ballot:

Special Resolutions for below matters are proposed to be passed through Postal Ballot:

h. To grant approval for appointment of Mr. Vishal Sharma as Whole Time Director (Additional -Executive, Non-Independent) of the Company, designated as "Executive Director & Chief Executive Officer (Chemicals)" for a period starting from May 1, 2024 up to March 31, 2027.

i. Investment in Clean Max Kaze Private Limited / Clean Max Enviro Energy Solutions Private Limited or any other entity, in accordance with Gujarat Renewal Energy Policy 2023

The results of the same will be declared on or before June 26, 2024.

#### 5. DISCLOSURES

#### a) Related Party Transactions

All transactions entered into with Related Parties as defined under the Act and the Listing Regulations during the Financial Year 2023-24, were in the ordinary course of business and on the basis of arm's length price. There were no material significant transactions with Related Parties during the Financial Year 2023-24 which were in conflict with the interest of the Company.

In preparation of the Financial Statements for the Financial Year 2023-24, your Company has adopted accounting policies which are in line with the Indian Accounting Standards notified under Section 133 of the Act, read together with the Companies (Indian Accounting Standards) Rules, 2015. The significant accounting policies, which are consistently applied, have been set out in the Notes to the Accounts. Suitable disclosure as required by the Indian Accounting Standards (Ind-AS 24) has been made in the Notes to the Financial Statements. Attention of the Shareholders is drawn to the disclosure of transactions with Related Parties as set out for the Financial Year 2023-24 in Note No. 41 of the Standalone Financial Statement, forming a part of the Annual Report.

None of the transactions with any of the Related Parties were in conflict with the Company's interest. All Related Party Transactions are on arm's length basis and are intended to further the Company's interests.

Your Company has formulated a Policy on Materiality and dealing with Related Party Transactions which specify the manner of dealing with Related Party Transactions. This Policy has been put up on the website of the Company, viz. <a href="https://www.godrejindustries.com">www.godrejindustries.com</a>.

#### b) Whistle Blower Policy / Vigil Mechanism

Your Company promotes ethical behaviour in all its business activities and has put in place a mechanism of reporting illegal, unethical behaviour and actual or suspected fraud or violations of Company's Code of Conduct. The Company has a Whistle Blower Policy wherein the employees are free to report violations of laws, rules, regulations or unethical conduct to the Whistle Blowing Officer of the Company. No personnel / employee of the Company has been denied access to the Audit Committee of the Company. The confidentiality of the reported violations, if any, is maintained and the employees' reporting violations are not subjected to any discriminatory practice. Vigil Mechanism / Whistle Blower Policy is posted on the website of your Company, viz., <a href="https://www.godrejindustries.com">www.godrejindustries.com</a>.

#### c) Anti Sexual Harassment Policy

The Company is committed to creating and maintaining an atmosphere in which employees can work together, without fear of sexual harassment, exploitation or intimidation. Every employee is made aware that the Company is strongly opposed to sexual harassment and

that such behaviour is prohibited both by law and by the Godrej Group. Your Company has formed an Internal Complaints Committee pursuant to the provisions of Sexual Harassment of Women at Workplace (Prevention, Prohibition and Redressal) Act, 2013 ("the said Act") - one for the Head Office, factories in Maharashtra and branches in India and the other for the factory at Valia, Gujarat. Ms. Divya Murthy is the Presiding Officer for both the Committees. While the Act is applicable only to the women employees, our Company's policy covers all employees. The details of Complaints received during the Financial Year are as under:

- a. number of complaints filed during the financial year Nil
- b. number of complaints disposed of during the financial year- Nil
- c. number of complaints pending as on end of the financial year- Nil

The Company has not received any complaints during the Financial Year 2023-24.

#### d) Details of Non-compliance on matters related to Capital Markets

There have not been any non-compliance by the Company and nor any penalties or strictures imposed on the Company by the Stock Exchanges or SEBI or any statutory authority, on any matter related to capital markets.

#### e) Disclosure of Commodity Price Risk / Foreign Exchange Risk and Hedging Activities

Your Company has managed the foreign exchange risk with appropriate hedging activities in accordance with policies of the Company. The Company uses forward exchange contracts to hedge against its foreign currency exposures. Foreign exchange transactions are covered with strict limits placed on the amount of uncovered exposure, if any, at any point in time.

Commodities form a major part of the raw materials required for Company's Products portfolio and hence Commodity price risk is one of the important market risk for the Company. Your Company has a robust framework and governance mechanism in place to ensure that the organization is adequately protected from the market volatility in terms of price and availability.

In terms of the SEBI Circular dated November 15, 2018, please see below Annexure giving disclosures regarding commodity risks:

#### Annexure

1. Risk Management Policy of the Company with respect to commodities including through hedging:

The Company has in place Risk Management Policy which takes into consideration total exposure, towards commodities, commodity risks faced by the entity, hedged exposures, etc. The Risk Management Policy of the Company is uploaded on the website of the Company, viz. www.godrejindustries.com.

- 2. Exposure of the listed entity to commodity and commodity risks faced by the entity throughout the year: Not Applicable
- Commodity risks faced by the listed entity during the year and how they have been managed.

The Company is exposed to commodity risks mainly due to price volatility in Palm oil derivatives and Rapeseed Oil. We enter into fixed price contracts with suppliers and in certain cases, enter into back-to-back sale contracts with customers. We periodically review the open exposure of Raw material regularly. We also hedge the risk on commodities exchange.

In respect of Commodities which are imported at a contracted fixed price, there is a foreign exchange currency risk and the mitigation of the same is managed by the FOREX Committee of the Company. The Committee periodically meets and reviews the overall foreign exchange currency exposure and enters into forward contracts to hedge the currency risk. Details of hedged and unhedged positions for foreign currency exposures are available in the Notes to Financial Statement of the Annual Report.

#### f) Code of Conduct

The Code of Conduct for the Board of Directors and the Senior Management Personnel has been disclosed on the website of your Company, viz., <a href="www.godrejindustries.com">www.godrejindustries.com</a>. The declaration by the Managing Director stating that all the Board Members and Senior Management Personnel have affirmed their compliance with the laid down Code of Conduct for the Financial Year ended March 31, 2024, is annexed to this Report on Corporate Governance.

#### g) Disclosures by Management to the Board of Directors

Your Company had received disclosures from all the Senior Management Personnel stating that none of them had any personal interest in any of the financial and commercial transactions entered into by the Company during the Financial Year 2023-24.

 h) Public, Rights and Other Issues / Utilisation of funds raised through preferential allotment or qualified institutions placement as specified under Regulation 32(7A) of the Listing Regulations

There were no Public, Rights and Other Issues during the Financial Year 2023-24 except allotment of 52,484 (Fifty-Two Thousand Four Hundred and Eighty-Four) Equity Shares to the Employees under Godrej Industries Limited- Employee Stock Grant Scheme, 2011 (ESGS 2011).

Further, the Company had raised ₹14,00,00,00,000/- (Rupees One Thousand Four Hundred Crores) during the year under review through issuance of Non-Convertible Debentures in terms of the Listing Regulations.

#### i) CEO and CFO Certification

Mr. Nadir Godrej, Chairman and Managing Director and Mr. Clement Pinto, Chief Financial Officer, have issued the Certificate in accordance with Regulation 17(8) of the Listing Regulations with regard to Annual Financial Statements for the Financial Year ended March 31, 2024.

#### j) Management Discussion and Analysis Report

Management Discussion and Analysis Report forms a part of the Annual Report.

#### k) Disclosure of Accounting Treatment in preparation of Financial Statements

The Financial Statements of the Company have been prepared in accordance with the Generally Accepted Accounting Principles in India and comply with the Indian Accounting Standards (Ind-AS) specified under Section 133 of the Act.

#### 6. COMPLIANCE CERTIFICATE ON CORPORATE GOVERNANCE

As prescribed under Regulations 17 to 27, clauses (b) to (i) of sub-regulation (2) of Regulation 46 and paras C, D and E of Schedule V of the Securities and Exchange Board of India (Listing Obligations and Disclosure Requirements) Regulations, 2015 ("Listing Regulations"), the certificate issued by M/s. A. N. Ramani & Co LLP., Practising Company Secretaries regarding compliance of conditions of corporate governance is annexed to this Report on Corporate Governance.

#### 7. MEANS OF COMMUNICATION

All vital information relating to the Company and its performance, including quarterly results, official press releases and presentations made to institutional investors / analysts are posted on the website of the Company. The Company's website address is <a href="www.godrejindustries.com">www.godrejindustries.com</a>. The quarterly and annual results of the Company's performance are published in leading English dailies like Economic Times, Business Line, Financial Express etc. and regional language daily, Maharashtra Times. The quarterly results of the Company are also available on the websites of BSE Limited and National Stock Exchange of India Limited, viz. <a href="www.bseindia.com">www.bseindia.com</a> and <a href="www.nseindia.com">www.nseindia.com</a> respectively.

The Company files the quarterly results, Corporate Governance report, Shareholding pattern etc. electronically with BSE Limited and National Stock Exchange of India Limited, through BSE Listing Centre and NSE Electronic Application Processing System (NEAPS), respectively.

#### 8. GENERAL SHAREHOLDER INFORMATION

#### a) Registered Office:

Godrej Industries Limited

(CIN: L24241MH1988PLC097781)

Godrej One, Pirojshanagar,

Eastern Express Highway, Vikhroli (East),

Mumbai-400079, Maharashtra.

Tel: 022-25188010, Fax:022-25188066

#### b) Annual General Meeting to be held via video conferencing:

Date: Tuesday, August 13, 2024

Time : 3:00 p.m. (IST)

Deemed Venue : Auditorium, Godrej One, Pirojshanangar, Eastern Express Highway,

Vikhroli (East), Mumbai-400079, Maharashtra.

c) Financial Year:

Financial Year : April 1, 2023 to March 31, 2024

For the Financial Year ended March 31, 2024, results were announced on:

August 11, 2023 : First quarter
November 8, 2023 : Half year
February 9, 2024 : Third quarter

• May 17, 2024 : Annual

#### d) Book Closure Dates:

The Book Closure dates as fixed by the Board of Directors are from Tuesday, August 6, 2024 to Tuesday, August 13, 2024 (both days inclusive).

#### e) Listing information:

#### **EQUITY SHARES:**

The Company's Equity Shares are listed on the following Stock Exchanges:

Name of Stock Exchange and address	Stock Code	ISIN
BSE Limited (BSE), Phiroze Jeejeebhoy Towers, Dalal Street, Mumbai 400 001.	500164	
National Stock Exchange of India Limited (NSE) 'Exchange Plaza', Bandra-Kurla Complex, Bandra (E), Mumbai 400 051.	GODREJIND	INE233A01035

#### NON CONVERTIBLE DEBENTURES:

The Company's privately placed Non-Convertible Debentures of ₹4,200 Crore (in eight tranches) as on March 31, 2024, are listed on the Debt Segment of National Stock Exchange of India Limited (NSE) as below:

ISIN	Principal Amount (₹ in Crore)	Yield to Maturity / Coupon Rate (%)	Date of issue	Date of Maturity
INE233A08105*^	750	6.68%*	October 28, 2020	April 26, 2024
INE233A08097##	750	7.17%**	May 14, 2021	May 14, 2025
INE233A08055	750	7.58%	September 28, 2021	September 28, 2028
INE233A08071	250	8.30%	March 20, 2023	June 12, 2026
INE233A08063	300	8.35%	March 20, 2023	December 12, 2025
INE233A08089	400	8.29%	September 27, 2023	February 26, 2027
INE233A08121	500	8.36%	February 29, 2024	August 28, 2026
INE233A08113	500	8.40%	February 29, 2024	August 27, 2027

<sup>^</sup>The NCDs against the ISIN: INE233A08105 stand redeemed on April 26, 2024 i.e., on maturity.

#### Note

- a. #The new ISIN has been issued pursuant to restructuring of terms of non- convertible debentures under the old ISIN INE233A08030. The new ISIN provided by NSDL is INE233A08105 and same stands listed on NSE with effect from January 11, 2024.
- b. ##The new ISIN has been issued pursuant to restructuring of terms of non- convertible debentures under the old ISIN INE233A08048. The new ISIN provided by NSDL is INE233A08097 and same stands listed on NSE with effect from January 11, 2024.
- c. \*The Coupon Rate for the old ISIN INE233A08030 stands increased from 6.43% per annum to 6.68% per annum with effect from October 27, 2023, for ISIN INE233A08105 vide the Special Resolution passed by the Debenture Holders in their meeting held on December 18, 2023.
- d. \*\*The Coupon Rate for the old ISIN INE233A08048 stands increased from 6.92% per annum to 7.17% per annum with effect from October 27, 2023 for ISIN INE233A08097, vide the Special Resolution passed by the Debenture Holders in their meeting held on December 18, 2023.

The Meetings of Debenture Holders of the Company for ISIN INE233A08030 and ISIN INE233A08048 was duly convened on December 18, 2023, to approve amendment(s) to the terms / conditions and other related matters thereto.

Accordingly, the ISIN INE233A08030 and ISIN INE233A08048 stand suspended with effect from January 10, 2024 and new ISIN INE233A08105 and ISIN INE233A08097 stand listed on NSE from January 11, 2024, respectively.

#### Payment of Depository Fees:

Annual Custody / Issuer fee for the Financial Year 2024-25, has been paid by the Company to National Securities Depository Limited (NSDL) and Central Depository Services (India) Limited (CDSL).

#### Payment of Listing Fees:

The Company has paid the requisite Annual Listing Fees to BSE and NSE for Financial Year 2024-25. The securities have not been suspended from trading.

The Company has also paid Annual Listing Fees for Debt Securities to NSE for Financial Year 2024-25.

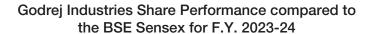
#### f) Market Information

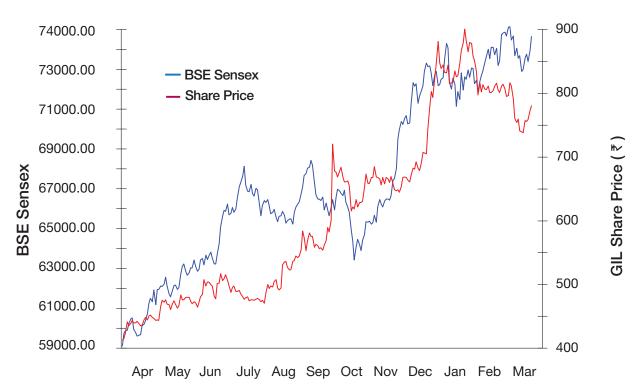
Market Price Data: High, Low during each month and trading volumes of the Company's Equity Shares during the last financial year at BSE and NSE are given below:

Stock Exchange		BSE			NSE	
Month	HIGH (₹)	LOW (₹)	VOLUME (No. of shares)	HIGH (₹)	LOW (₹)	VOLUME (No. of Shares)
April 2023	460.00	402.10	1,57,821	461.00	406.25	27,64,083
May 2023	493.40	441.05	2,17,674	494.95	440.00	46,26,654
June 2023	520.00	462.80	2,31,280	520.00	462.55	63,67,192
July 2023	523.55	471.90	2,06,523	523.40	471.10	30,54,678
Aug 2023	557.50	469.00	4,78,256	558.00	468.50	79,64,454
Sept 2023	600.00	531.35	3,59,400	600.05	527.30	59,82,068
Oct 2023	733.30	567.60	9,49,547	733.70	568.10	2,24,10,392
Nov 2023	690.00	623.65	2,40,469	691.00	624.00	53,10,248
Dec 2023	765.70	642.40	4,83,080	765.60	642.55	98,76,598
Jan 2024	908.50	750.70	7,83,484	908.85	750.00	1,75,45,086
Feb 2024	911.15	776.75	9,08,471	911.95	776.20	79,23,667
Mar 2024	832.55	725.05	1,09,901	830.00	724.20	22,77,188

#### g) Distribution of shareholding:

Number of shares	Number of shareholders	Shareholders (%)	Number of shares held	Shareholding (%)
1 – 500	84,896	93.91%	49,13,491	1.46%
501 – 1000	2,769	3.06%	21,27,160	0.63%
1001 – 2000	1,378	1.52%	19,90,708	0.59%
2001 – 3000	414	0.46%	10,17,078	0.30%
3001 – 4000	198	0.22%	6,89,626	0.20%
4001 – 5000	138	0.15%	6,33,393	0.19%
5001 - 10000	251	0.28%	17,84,485	0.53%
10001 & above	357	0.39%	32,35,34,800	96.09%
Total	90,401	100.00%	33,66,90,741	100.00%





Distribution of shareholding by ownership as on March 31, 2024 was as under:

Category (as being reported to Stock Exchange)	No. of Equity Shares	Percentage of shareholding (%)
PROMOTER'S HOLDING		
Promoters		
-Indian Promoters	22,61,26,774	67.16
-Foreign Promoters	13	0.00
Persons acting in Concert	0	0.00
Sub-Total	22,61,26,787	67.16
NON-PROMOTER'S HOLDING		
Institutional Investors		
Mutual Funds	92,14,868	2.74
Alternate Investment Funds	2,29,534	0.07
Banks, Financial Institutions (Central / State Govt. Institutions /Non-Government Institutions)	69,15,091	2.05
Foreign Portfolio Investors/Foreign Institutional Investors	2,66,88,150	7.93

Category (as being reported to Stock Exchange)	No. of Equity Shares	Percentage of shareholding (%)
Sub-Total	4,30,47,643	12.79
Non-Institutional Investors		
Corporate Bodies	22,35,514	0.66
Individual Public	1,74,07,095	5.17
NRIs/OCBs	14,47,860	0.43
Trusts where any person belonging to 'Promoter and Promoter Group' Category is trustee/beneficiary/author of the Trust	4,50,14,972	13.37
Director or Director's Relative	28,342	0.01
Key Managerial Personnel	27,022	0.01
Investor Education and Protection Fund	93,940	0.03
Others (HUF and LLP)	12,61,566	0.37
Sub-Total	6,75,16,311	20.05
Total	33,66,90,741	100.00

#### h) Shares held in physical and dematerialised form:

As on March 31, 2024, 99.93% of the Company's Equity Shares were held in dematerialized form and the remaining 0.07 % in physical form. The break-up is listed below:

Mode	No. of Equity Shares	Percentage (%)
Demat Shares with NSDL	32,46,48,301	96.42
Demat Shares with CDSL	1,18,03,260	3.51
Physical Shares	2,39,180	0.07
Total	33,66,90,741	100.00

#### i) Liquidity:

Higher trading activity was witnessed on NSE. Relevant data for the daily turnover on Stock Exchange(s) for the Financial Year 2023-24 is given below:

Particulars	BSE	NSE	Total
Shares (nos.)	51,25,906	9,61,02,308	10,12,28,214
Value (in ₹)	3,45,40,34,658	64,09,19,37,130.55	67,54,59,71,789

[Source: This information is compiled from the data available from the websites of BSE and NSE]

#### j) Reconciliation of Share Capital Audit Report:

As stipulated by SEBI, a qualified Practicing Company Secretary carries out Secretarial Audit to reconcile the total admitted capital with National Securities Depository Limited (NSDL) and Central Depository Services (India) Limited (CDSL) and the total issued and listed capital. This Audit is carried out every Quarter and Report thereon is submitted to the Stock Exchange(s) where the Company's shares are listed. The Audit confirms that the total listed and paid-up capital is in agreement with the aggregate of the total number of shares in dematerialised form (held with NSDL and CDSL) and the total number of shares in physical form.

#### k) Outstanding GDRs/ADRs/Warrants/Convertible instruments and their impact on equity:

The Company does not have any outstanding GDRs / ADRs / warrants / convertible instruments.

#### I) Debenture Trustee:

Pursuant to Regulation 53 of the Securities and Exchange Board of India (Listing Obligations and Disclosure Requirements) Regulations, 2015, the name and contact details of the Debenture Trustee for the privately placed NCDs are given below:

#### Catalyst Trusteeship Limited

Unit No-901, 9th Floor, Tower-B, Peninsula Business Park,

Senapati Bapat Marg, Lower Parel (West), Mumbai-400 013, Maharashtra, India.

Tel.: 022-4922 0555

E-Mail: ComplianceCTL-Mumbai@ctltrustee.com; Website: www.catalysttrustee.com

#### m) Registrar and Share Transfer Agents:

Investor correspondence should be addressed to:

For Equity Shares:-

#### Computech Sharecap Limited

147, Mahatma Gandhi Road, Opp. Jehangir Art Gallery, Fort, Mumbai-400 001, Maharashtra, India

Tel: 022-2263 5000 / 2263 5001; Fax: 022-2263 5001

Email: helpdesk@computechsharecap.in; Website: www.computechsharecap.com

For Non- Convertible Debentures (NCDs):-

#### **Bigshare Services Private Limited**

Office No S6-2, 6<sup>th</sup> Floor, Pinnacle Business Park, Mahakali Caves Road, Next to Ahura Centre, Andheri East, Mumbai-400 093, Maharashtra, India.

Phone: 022-6263 8200

E-Mail: admission@bigshareonline.co; Website: www.bigshareonline.com

#### n) Share Transfer system/Other investor requests:

As per Regulation 40 of the Listing Regulations, as amended, securities of listed entities can be transferred only in dematerialised form, with effect from 1<sup>st</sup> April 2019. Members holding shares in physical form are requested to consider converting their holdings to dematerialized form. Transfers of equity shares in electronic form are effected through the depositories with no involvement of the Company. The Company obtains from a Company Secretary in Practice, a Yearly Certificate to the effect that issuance of all certificates have been effected within 30 (Thirty) days of the date of lodgement of the transfer, sub-division, consolidation and renewal, as required under Regulation 40(9) of the Listing Regulations and files a copy of the said certificate with the Stock Exchanges where the Company's shares are listed.

Pursuant to SEBI circular dated January 25, 2022, securities of the Company shall be issued in dematerialized form only while processing service requests in relation to issue of duplicate securities certificate, Claim from Unclaimed Suspense Account, renewal / exchange of securities certificate, endorsement, sub-division / splitting of securities certificate, consolidation of securities certificates/folios, transmission and transposition.

#### o) Plant locations:

Location	Address
Ambernath	Plot No.73, Additional Ambernath Industrial Area, Anand Nagar, Village Jambivli, Taluka Ambernath, District Thane, Maharashtra - 421 506.
Valia	Burjorjinagar, Plot No. 3, Village Kanerao, Taluka - Valia, District Bharuch, Gujarat - 393 135.
Dombivli	Plot No: W-61, MIDC Phase II, Sagaon, Sonarpada, Dombivli – East Thane, Maharashtra - 421204.

#### p) Address for Correspondence:

#### Mr. Clement Pinto

#### Chief Financial Officer

Godrej One, Pirojshanagar, Eastern Express Highway,

Vikhroli (East), Mumbai-400 079, Maharashtra, India.

Phone: 022 - 2518 8010, Fax: 022 - 2518 8066

Email id: cg.pinto@godrejinds.com; Website: www.godrejindustries.com

#### Ms. Tejal Jariwala

#### Company Secretary & Compliance Officer

Godrej One, Pirojshanagar, Eastern Express Highway,

Vikhroli (East), Mumbai-400 079, Maharashtra, India

Phone: 022 - 2518 8010, Fax: 022 - 2518 8066

Email id: tejal.jariwala@godrejinds.com; Website: www.godrejindustries.com

#### Investor Correspondence should be addressed to:

#### Computech Sharecap Limited

147, M.G. Road, Opp. Jehangir Art Gallery, Fort, Mumbai-400 001, Maharashtra, India

Tel: 022-2263 5000 / 2263 5001; Fax: 022-2263 5001

Email: helpdesk@computechsharecap.in; Website: www.computechsharecap.com

#### Exclusive E-Mail ID for Investors / Shareholders

Your Company has designated an e-mail id to enable the Shareholders and Investors to correspond with the Company. The e-mail id is <a href="mailto:investor@godrejinds.com">investor@godrejinds.com</a>.

#### q) SEBI Complaints Redress System (SCORES):

The investor complaints are processed in a centralised web-based complaints redress system. The salient features of this system are as stated under:

- 1. Centralised database of all complaints;
- 2. Online upload of Action Taken Reports (ATRs) by concerned companies; and
- 3. Online viewing by investors of actions taken on the complaint and its current status.

#### r) Material Subsidiary Companies:

Your Company has 1 (One) Material Unlisted Subsidiary Company, i.e., Godrej Capital Limited, whose turnover or net worth (i.e. Paid-up capital and free reserves) exceeds 10% (ten per cent) of the consolidated turnover or net worth respectively of the Company and its subsidiary in the immediate preceding accounting year. The Audited Annual Financial Statements of Subsidiary Companies are tabled at the Board Meetings. Copies of the Minutes of the Board Meetings of unlisted Subsidiary Companies are individually given to all the Directors and are tabled at

the subsequent Board Meetings. Your Company has formulated a Policy for determining the Material Subsidiaries as defined in Regulation 16 of the Listing Regulations. This Policy has been put up on the website of the Company, viz., <a href="https://www.godrejindustries.com">www.godrejindustries.com</a>. Your Company has 2 (Two) Material Listed Subsidiaries as on March 31, 2024, viz. Godrej Properties Limited and Godrej Agrovet Limited.

s) Non-compliance of any requirement of Corporate Governance Report of sub-paras (2) to (10) of Para C to Schedule V of the Listing Regulations:

The Company has complied with all the requirements in this regard, to the extent applicable.

t) Disclosures of compliance with Corporate Governance requirements specified in Regulations 17 to 27 and Regulation 46(2)(b) to (i) of the Listing Regulations:

The Board of Directors periodically reviews the compliance of all applicable laws and steps taken by the Company to rectify instances of non-compliance, if any. The Company is in compliance with all mandatory requirements of Listing Regulations. The Company has submitted quarterly compliance reports on Corporate Governance with Stock Exchanges, in accordance with the requirements of Regulation 27(2)(a) of the Listing Regulations.

Corporate Governance Report for the whole of Financial Year is given in table below:

#### I. Disclosure on website in terms of Listing Regulations:

Particulars	Compliance status (Yes / No / Not Applicable)
Details of business	Yes
Terms and conditions of appointment of independent directors	Yes
Composition of various committees of board of directors	Yes
Code of conduct of board of directors and senior management personnel	Yes
Details of establishment of vigil mechanism/ Whistle Blower policy	Yes
Criteria of making payments to non-executive directors	Yes
Policy on dealing with related party transactions	Yes
Policy for determining 'material' subsidiaries	Yes
Details of familiarization programmes imparted to independent directors	Yes
Contact information of the designated officials of the listed entity who are responsible for assisting and handling investor	Yes
Email address for grievance redressal and other relevant details	Yes
Financial results	Yes
Shareholding pattern	Yes
Details of agreements entered into with the media companies and/or their associates	Not Applicable
Schedule of analyst or institutional investor meet and presentations made by the listed entity to analysts or institutional investors simultaneously with submission to stock	Not Applicable
Audio or video recordings and transcripts of post earnings/quarterly calls	Not Applicable
New name and the old name of the listed entity	Not Applicable
Advertisements as per Regulation 47 (1)	Yes
Credit rating or revision in credit rating obtained	Yes
Separate audited financial statements of each subsidiary of the listed entity in respect of a relevant financial year	Yes
Secretarial Compliance Report	Yes

Particulars	Compliance status (Yes / No / Not Applicable)
Disclosure of contact details of KMP who are authorized for the purpose of determining materiality as required under regulation 30(5)	Yes
Disclosure under regulation 30(8)	Yes
Statement of deviation(s) or variation(s) as specified in regulation 32	Not Applicable
Whether company has provided information under separate section on its website as per Regulation 46(2)	Yes
Materiality Policy as per Regulation 30(4)	Yes
Dividend Distribution policy as per Regulation 43A(1) (as applicable)	Yes
Compliance with regulation 46(3) with respect to accuracy of disclosures on the website and timely updating	Yes
It is certified that these contents on the website of the listed entity are correct	Yes

### II. Annual Affirmations:

Particulars	Regulation Number	Compliance status (Yes/ No / Not Applicable)
Independent director(s) have been appointed in terms of specified criteria of 'independence' and/or 'eligibility'	16(1)(b) & 25(6)	Yes
Board composition	17(1), 17(1A) & 17(1C), 17(1D) & 17(1E)	Yes
Meeting of Board of directors	17(2)	Yes
Quorum of Board Meeting	17(2A)	Yes
Review of Compliance Reports	17(3)	Yes
Plans for orderly succession for appointments	17(4)	Yes
Code of Conduct	17(5)	Yes
Fees/compensation	17(6)	Yes
Minimum Information	17(7)	Yes
Compliance Certificate	17(8)	Yes
Risk Assessment & Management	17(9)	Yes
Performance Evaluation of Independent Directors	17(10)	Yes
Recommendation of Board	17(11)	Yes
Maximum number of Directorships	17A	Yes
Composition of Audit Committee	18(1)	Yes
Meeting of Audit Committee	18(2)	Yes
Role of Audit Committee and information to be reviewed by the audit committee	18(3)	Yes
Composition of Nomination and Remuneration committee	19(1) & (2)	Yes
Quorum of Nomination and Remuneration Committee meeting	19(2A)	Yes
Meeting of Nomination and Remuneration Committee	19(3A)	Yes
Role of Nomination and Remuneration Committee	19(4)	Yes
Composition of Stakeholder Relationship Committee	20(1), 20(2) & 20(2A)	Yes
Meeting of Stakeholders Relationship Committee	20(3A)	Yes

Particulars	Regulation Number	Compliance status (Yes / No / Not Applicable)
Role of Stakeholders Relationship Committee	20(4)	Yes
Composition and role of Risk Management Committee	21(1),(2),(3),(4)	Yes
Meeting of Risk Management Committee	21(3A)	Yes
Quorum of Risk Management Committee meeting	21(3B)	Yes
Gap between the meetings of the Risk Management Committee	21(3C)	Yes
Vigil Mechanism	22	Yes
Policy for related party Transaction	23(1),(1A), (5),(6) & (8)	Yes
Prior or Omnibus approval of Audit Committee for all related party transactions	23(2)& (3)	Yes
Approval for material related party transactions	23(4)	Not Applicable
Disclosure of related party transactions on consolidated basis	23(9)	Yes
Composition of Board of Directors of unlisted material Subsidiary	24(1)	Yes
Annual Secretarial Compliance Report	24(A)	Yes
Other Corporate Governance requirements with respect to subsidiary of listed entity	24(2),(3),(4),(5) & (6)	Yes
Alternate Director to Independent Director	25(1)	Not applicable
Maximum Tenure	25 (2)	Yes
Appointment, Re-appointment or removal of an Independent Director through special resolution or the alternate mechanism	25(2A)	Yes
Meeting of Independent directors	25(3) & (4)	Yes
Familiarization of Independent directors	25(7)	Yes
Declaration from Independent Director	25(8) & (9)	Yes
Directors and Officers insurance	25(10)	Yes
Confirmation with respect to appointment of Independent Directors who resigned from the listed entity	25(11)	Not Applicable
Memberships in Committees	26(1)	Yes
Affirmation with compliance to code of conduct from members of Board of Directors and Senior management personnel	26(3)	Yes
Disclosure of Shareholding by Non-Executive Directors	26(4)	Yes
Policy with respect to Obligations of directors and senior management	26(2) & 26(5)	Yes
Approval of the Board and shareholders for compensation or profit sharing in connection with dealings in the securities of the listed entity	26(6)	Not Applicable

# u) Transfer of Unpaid / Unclaimed amounts of Dividend and Shares to Investor Education and Protection Fund:

During the year under review, in terms of the provisions of Investor Education and Protection Fund (Accounting, Audit, Transfer and Refund) Rules, 2016, Investor Education and Protection Fund (Awareness and Protection of Investors) Rules, 2001, below amount were transferred during the Financial Year 2023-24 to the Investor Education and Protection Fund (IEPF) and 25,718 (Twenty Five Thousand Seven Hundred and Eighteen) Equity Shares were transferred during the Financial Year 2023-24 to the Investor Education and Protection Fund (IEPF):

Sr. No.	Particulars	Amount (in ₹)
1	Unpaid / Unclaimed Dividend of FY 2015-16	6,88,591.00
	Total	6,88,591.00

Further, Equity Shares in respect of whom dividend will remain unclaimed progressively for 7 (Seven) consecutive years, will be reviewed for transfer to the IEPF as required by law. The Company will transfer the said Equity Shares, if any, after sending an intimation of such proposed transfer in advance to the concerned Shareholders, as well as, publish a public notice in this regard. Pursuant to Rule 5(8) of the Investor Education and Protection Fund Authority (Accounting, Audit, Transfer and Refund) Rules, 2016, the Company has uploaded the details of unpaid and unclaimed dividend amounts lying with the Company as on August 11, 2023 (date of last Annual General Meeting) on the Company's website, viz., <a href="www.godrejindustries.com">www.godrejindustries.com</a> and on the website of the Ministry of Corporate Affairs at <a href="www.iepf.gov.in">www.iepf.gov.in</a>.

#### Reminder Letters sent and Notice published by the Company prior to transfer of shares to IEPF

As per the IEPF Rules, Companies are required to inform regarding the transfer of shares to those Members whose shares are due for transfer to IEPF, three months prior to such transfer, at their latest available address and also publish newspaper advertisement for the same. In addition to compliance with the above, the Company proactively informed the Members regarding the transfer of unclaimed dividends as well, requesting them to comply with the requirements to claim back the dividends and avoid transfer of shares to IEPF. In order to prevent the shares from getting transferred to IEPF, Members, who have not claimed their dividends for the previous seven years, are hereby requested to approach the Company/its RTA to claim the same, by complying with the necessary requirements.

#### v) Details of compliance with Non-Mandatory requirements:

The status of compliance with non-mandatory recommendations of the Listing Regulations:

- (a) **Shareholders' Rights:** As the quarterly and half yearly financial results are published in the newspapers and are also posted on the Company's website, the same are not being sent separately to the Shareholders.
- (b) Audit Qualifications: The Company's financial statements for Financial Year 2023-24 do not contain any audit qualification.
- (c) **Reporting of Internal Auditor:** The Internal Auditors give their quarterly report to the Audit Committee and the same is taken for review at the time of the Meetings of the Audit Committee.

#### w) Credit Ratings:

The details of Credit Ratings held by the Company as on March 31, 2024 are as under:

#### Ratings from ICRA:

Instrument	Amount (₹ in Crore)	ICRA Rating
Long Term Loans	230.77	[ICRA] AA (stable)
Long Term Fund Based Limits	90.00	[ICRA] AA (stable)
Instrument	Amount (₹ in Crore)	ICRA Rating
Short Term Loans Non Fund Based	126.00	[ICRA] A1+
Long Term / Short Term Unallocated	1,693.23	[ICRA]AA(Stable)/[ICRA]A1+
Commercial Paper Programme	3,500	[ICRA] A1+
Non-Convertible Debenture	4,750	[ICRA] AA (stable)

#### Ratings from CRISIL:

Instrument	Amount (₹ in Crore)	CRISIL Rating
Commercial Paper Programme	3,500	CRISIL A1+
Non-Convertible Debenture	4,750	CRISIL AA/Stable

There have been no revisions / changes in the Credit Ratings held by the Company during the Financial Year 2023-24.

#### x) Certificate regarding no-disqualification of Directors:

A certificate from M/s. A. N. Ramani & Co LLP, Practicing Company Secretaries has been obtained stating that none of the directors on the Board of the Company have been debarred or disqualified from being appointed or continuing as directors of companies by the Securities and Exchange Board of India / Ministry of Corporate Affairs or any such statutory authority. The Certificate is annexed to this Report on Corporate Governance.

#### y) Fees paid to Statutory Auditors:

Total fees of ₹6.22 Crore for the Financial Year 2023-24, for all services, was paid by the Company and its subsidiaries, on a consolidated basis, to the statutory auditor and all entities in the network firm/network entity of which the statutory auditor is a part.

# z) Loans and advances in the nature of loans to firms/companies in which directors are interested by name and amount:

Neither your Company nor its subsidiaries have given any loans and advances in the nature of loans to firms/companies in which directors are interested.

#### za) Details of Material Subsidiaries:

Name of material subsidiary	Date and place of incorporation	Name of statutory auditor	Date of appointment
Godrej Properties	February 08, 1985,	M/s BSR & Co. LLP	August 2, 2018 (1st Term)
Limited	Maharashtra		August 2, 2022 (2nd Term)
Godrej Agrovet Limited	November 25, 1991, Gujarat	M/s BSR & Co. LLP	August 4, 2017 (1 <sup>st</sup> Term) July 29, 2022 (2 <sup>nd</sup> Term)
Godrej Capital Limited	September 6, 2019,	M/s. Kalyaniwalla &	September 2, 2020
	Mumbai	Mistry, LLP	(1 <sup>st</sup> Term)

zb) Disclosures with respect to demat suspense account/ unclaimed suspense account:

Your Company has opened a suspense escrow demat account in compliance with applicable SEBI Circular. However, there are no shares lying unclaimed in the said demat account.

zc) Disclosures as per Part G of the Schedule V to the SEBI (Listing Obligations and Disclosure Requirements) Regulations, 2015 wrt Family Settlement Agreement:

The Company has been informed by way of a family letter dated April 30, 2024, issued jointly by Mr. Adi Godrej (ABG), Mr. Nadir Godrej (NBG), Mrs. Smita Vijay Crishna (SVC) and Mr. Jamshyd Godrej (JNG) that the Godrej family members have entered into a family settlement agreement and a brand & non-compete agreement on April 30, 2024. The Company is not a party to these agreements.

The settlement contemplates a realignment of *inter alia* the shareholding of the Company, subject to applicable regulatory approvals. Pursuant to the realignment, the management and control of the Company will continue with the ABG / NBG family, and the JNG / SVC family will not be involved in the management and operations of the Company.

Currently, there are no members of the JNG / SVC Family who are directors on the Board of Directors of the Company.

zd) Details of cyber security incidents or breaches or loss of data or documents

There have been no cyber security incidents or breaches or loss of data or documents during the Financial Year 2023-24.

ze) Particulars of senior management including the changes therein since the close of the previous Financial Year:

In terms of Regulation 16(1)(d) of SEBI Listing Regulations, the Senior Management Personnel (excluding Executive Directors) of the Company as on March 31, 2024, were:

- 1) Mr. Vishal Sharma, Chief Executive Officer GIL Chemicals
- 2) Mr. Clement Pinto, Chief Financial Officer
- 3) Ms. Tejal Jariwala, Company Secretary & Compliance Officer

During the year under review, Mr. Vishal Sharma was appointed as Chief Executive Officer – GIL Chemicals with effect from September 1, 2023 and Mr. Atul Prakash-Chief Operating Officer of the Company had resigned with effect from October 17, 2023. There have been no other changes in Senior Management since the closure of previous Financial Year.

# DECLARATION BY MANAGING DIRECTOR WITH RESPECT TO COMPLIANCE WITH CODE OF CONDUCT OF THE COMPANY

As provided under Regulation 34 of the Securities and Exchange Board of India (Listing Obligations and Disclosure Requirements) Regulations, 2015 read with Schedule V of the said regulations, this is to confirm that all the Members of the Board and the Senior Management have affirmed compliance with the Code of Conduct for the Financial Year ended March 31, 2024.

For Godrej Industries Limited

Nadir Godrej Chairman and Managing Director

Date: April 2, 2024

# CERTIFICATE FROM PRACTICING COMPANY SECRETARY ON COMPLIANCE WITH CORPORATE GOVERNANCE

To,

The Members.

#### **Godrej Industries Limited**

We have examined the compliance of conditions of corporate governance by **Godrej Industries Limited** ("the Company") for the Financial Year ended on March 31, 2024, as prescribed in Regulations 17 to 27, clauses (b) to (i) of sub-regulation (2) of Regulation 46 and paras C, D and E of Schedule V of Chapter IV of the Securities and Exchange Board of India (Listing Obligations and Disclosure Requirements) Regulations, 2015 ("Listing Regulations").

#### Management Responsibility

The Compliance of conditions of Corporate Governance is the responsibility of the Company's Management, including the preparation and maintenance of all relevant supporting records and documents.

#### PCS' Responsibility

Our examination was limited to procedures and implementation thereof, adopted by the Company for ensuring compliance with the conditions of Corporate Governance. It is neither an audit nor an expression of opinion on the financial statements of the Company.

#### Opinion

In our opinion and to the best of our information and according to the explanations given to us and the representations made by the Directors and the Management, we certify that the Company has complied with the conditions of Corporate Governance as stipulated in above mentioned Listing Regulations as applicable during the Financial Year ended March 31, 2024.

We further state that such compliance is neither an assurance as to the future viability of the Company nor the efficiency or effectiveness with which the Management has conducted the affairs of the Company.

#### Restriction on use

This certificate is issued solely for the purpose of complying with the aforesaid Regulations and may not be suitable for any other purpose.

For M/s. A. N. Ramani & Co. LLP, Company Secretaries UNIQUE CODE - L2024MH015700

Bhavana Khatri

Partner

FCS - 8636, COP - 9577 UDIN: F008636F000394175

Date: May 17, 2024

Place: Thane

#### CERTIFICATE OF NON-DISQUALIFICATION OF DIRECTORS

(Pursuant to Regulation 34(3) and Schedule V Para C clause (10)(i) of the SEBI (Listing Obligations and Disclosure Requirements) Regulations, 2015)

To,
The Members of
Godrej Industries Limited
Godrej One, Pirojshanagar,
Eastern Express Highway, Vikhroli East,
Mumbai - 400079

I/We have examined the relevant registers, records, forms, returns and disclosures received from the Directors of Godrej Industries Limited having CIN - L24241MH1988PLC097781 and having its registered office at Godrej One, Pirojshanagar, Eastern Express Highway, Vikhroli (East), Mumbai – 400 079, Maharashtra, (hereinafter referred to as 'the Company'), produced before us by the Company for the purpose of issuing this Certificate, in accordance with Regulation 34(3) read with Schedule V Para-C Sub clause 10(i) of the Securities Exchange Board of India (Listing Obligations and Disclosure Requirements) Regulations, 2015.

In our opinion and to the best of our information and according to the verifications (including Directors Identification Number (DIN) status at the portal <a href="www.mca.gov.in">www.mca.gov.in</a>) as considered necessary and explanations furnished to us by the Company & its officers, we hereby certify that none of the Directors on the Board of the Company as stated below for the Financial Year ending on 31st March, 2024 have been debarred or disqualified from being appointed or continuing as Directors of companies by the Securities and Exchange Board of India, Ministry of Corporate Affairs, or any such other Statutory Authority.

Sr. No.	Name of Director	DIN	Date of appointment in Company
1	Mr. Nadir Godrej	00066195	March 7, 1988
2	Mr. Pirojsha Godrej	00432983	April 1, 2022
3	Mr. Mathew Eipe	00027780	May 13, 2019
4	Dr. Ganapati Yadav	02235661	May 13, 2019
5	Ms. Monaz Noble	03086192	May 1, 2020
6	Ms. Shweta Bhatia	03164394	October 28, 2020
7	Mr. Sandeep Murthy	00591165	March 1, 2021
8	Mr. Ajaykumar Vaghani	00186764	June 23, 2021
9	Ms. Tanya Dubash	00026028	August 1, 1996
10	Mr. Nitin Nabar*	06521655	May 1, 2013

\*As on the date on this report, Mr. Nitin Nabar has superannuated from the services of the Company with effect from close of business hours on April 30, 2024 and Mr. Vishal Sharma (DIN: 00085416) has been appointed as the "Whole Time Director" designated as "Executive Director & Chief Executive Officer (Chemicals)."

Ensuring the eligibility of for the appointment / continuity of every Director on the Board is the responsibility of the management of the Company. Our responsibility is to express an opinion on these based on our verification. This certificate is neither an assurance as to the future viability of the Company nor of the efficiency or effectiveness with which the management has conducted the affairs of the Company.

For M/s. A. N. Ramani & Co. LLP, Company Secretaries UNIQUE CODE -L2024MH015700

Bhavana Khatri Partner

FCS - 8636, COP - 9577 UDIN: F008636F000394153

Date: May 17, 2024 Place: Thane This page is intentionally left blank.



To the Members of

Godrej Industries Limited

#### Report on the Audit of the Consolidated Ind-AS Financial Statements

#### Opinion

We have audited the accompanying Consolidated Ind-AS Financial Statements of **GODREJ INDUSTRIES LIMITED** (hereinafter referred to as 'the Holding Company') and its subsidiaries (the Holding Company and its subsidiaries together referred to as "the Group"), its associates and its joint ventures, which comprise the consolidated balance sheet as at March 31, 2024 and the Consolidated Statement of Profit and Loss (including Other Comprehensive Income), the Consolidated Statement of Changes in Equity and the Consolidated Statement of Cash Flows for the year then ended, and Notes to the Consolidated Ind-AS Financial Statements including a summary of material accounting policies and other explanatory information (hereinafter referred to as "the consolidated Ind-AS financial statements").

In our opinion and to the best of our information and according to the explanations given to us, and based on the consideration of the other auditors referred to in the Other Matters paragraph below, the aforesaid consolidated Ind-AS financial statements give the information required by the Companies Act, 2013 ('the Act') in the manner so required and give a true and fair view in conformity with the Indian Accounting Standards prescribed under section 133 of the Act read with the Companies (Indian Accounting Standards) Rules, 2015, as amended, ("Ind-AS") and with the accounting principles generally accepted in India, of the consolidated state of affairs of the Group, its associates and its joint ventures as at March 31, 2024, and of its consolidated profit and other comprehensive income, consolidated changes in equity and consolidated cash flows for the year then ended.

#### **Basis for Opinion**

We conducted our audit in accordance with the Standards on Auditing (SAs) specified under Section 143 (10) of the Act. Our responsibilities under those SAs are further described in the Auditor's Responsibilities for the Audit of the Consolidated Ind-AS Financial Statements section of our report. We are independent of the Group, its associates and its joint ventures in accordance with the ethical requirements that are relevant to our audit of the consolidated Ind-AS financial statements in terms of the Code of Ethics issued by the Institute of Chartered Accountants of India and the relevant provisions of the Act, and we have fulfilled our other ethical responsibilities in accordance with these requirements. We believe that the audit evidence we have obtained along with the consideration of audit reports of the other auditors referred to in paragraphs in the 'Other Matters' section below, is sufficient and appropriate to provide a basis for our opinion.

#### **Key Audit Matter**

Key audit matters are those matters that, in our professional judgment were of most significance in our audit of the consolidated Ind-AS financial statements of the current period. These matters were addressed in the context of our audit of the consolidated Ind-AS financial statements as a whole, and in forming our opinion thereon, and we do not provide a separate opinion on these matters.

We have determined the matters described below to be the key audit matters to be communicated in our report.

#### **Description of Key Audit Matter**

#### Revenue recognition from sale of goods

(refer note 2.18 and 29 to the consolidated Ind-AS financial statements)

#### **Key Audit Matter** How the matter was addressed in our audit In case of the Holding Company, as per IND AS 115 -Our audit procedures to assess revenue recognition from sale of goods 'Revenue from Contracts with Customers' revenue is included the following: recognized on transfer of control of goods or services Assessed the compliance of the revenue recognition accounting to a customer, which is on dispatch / delivery as per policies by comparing with Ind AS 115 - "Revenue from Contracts the terms of contracts, at an amount that reflects the with Customers". consideration to which the Company is expected to be entitled to in exchange for those goods or services. Understood and evaluated the design implementation and tested the operating effectiveness of key controls relating to revenue recognition. Revenue recognition includes determination of pricing, Tested the design, implementation and operating effectiveness of the Company's key General Information Technology (IT) controls effect of discounts, sales returns and adjustments for freight reimbursements. and key IT application controls over the Company's systems for revenue recognition, by involving our IT specialists.

**Description of Key Audit Matter (Continued)** 

Revenue recognition from sale of goods (Continued)

#### **Key Audit Matter**

Due to the significance of the area and the risk of revenue being fraudulently overstated through manipulation on the timing of transfer of control, revenue recognition is considered as a key audit matter.

#### How the matter was addressed in our audit

- Tested sales transactions on a sample basis by comparing the underlying sales invoices, sales orders, dispatch and delivery documents to assess whether revenue was recognized appropriately.
- Tested the timing of recognition of revenue including performing cut-off procedures, to determine whether the same is in line with the terms of contracts.
- Examined manual journal entries posted to revenue to identify any unusual or irregular items.

#### Revenue recognition from agri-business

(refer note 2.18 and 29 to the consolidated Ind-AS financial statements)

#### **Key Audit Matter**

Certain of the Holding Company's subsidiaries recognises revenue from sale of goods when control of the goods has transferred and when there are no longer any unfulfilled obligations to the customer. Depending on the contractual terms with the customers, this can be either at the time of dispatch or delivery of goods. The subsidiaries have large number of customers and the sales contracts with customers have different terms relating to transfer of control of underlying goods and the right of return.

Recognition of revenue from sale of products is identified as a key audit matter because:

The subsidiaries and its external stakeholders focus on revenue as a key performance indicator. This could create an incentive for higher revenue to be recognised throughout the period (including period end), i.e. before the control of underlying goods have been transferred to the customer; and

Estimation of accrual for sales returns, particularly in the crop protection segment involves significant judgement.

#### How the matter was addressed in our audit

Audit procedures performed by the auditors of the subsidiaries included following:

- Assessing the subsidiaries' accounting policies in respect of revenue recognition by comparing with applicable accounting standards;
- Evaluating the design, testing the implementation and operating effectiveness of the subsidiaries' internal controls over recognition of revenue on selected samples of transactions;
- Perform substantive testing and cut-off testing throughout the period (including period end), by selecting samples using statistical sampling of revenue transactions recorded during the year and verifying the underlying documents, which included sales invoices, dispatch documents and proof of delivery, depending on the terms of contracts with customer;
- Examining journal entries (using statistical sampling) posted to revenue to identify unusual or irregular items;
- Evaluating the design and testing the implementation and operating effectiveness of the internal controls over accrual for sales returns, in crop protection segment;
- Checking completeness and accuracy of the data used for accrual of sales returns, in crop protection segment by verifying the historic data with underlying books of accounts.
- Examining historical trend of sales return claims to assess the assumptions and judgements used in accrual of sales returns in crop protection segment. Comparing historically recorded accruals to the actual amount of sales returns;
- Evaluating adequacy of disclosures given in the consolidated financial statements.

**Description of Key Audit Matter (Continued)** 

Revenue recognition from sale of residential and commercial units

(refer notes 2.19, 29 and 57 to the consolidated Ind-AS financial statements)

#### **Key Audit Matter**

Certain of the Holding Company's subsidiaries' revenue streams involve sale of residential, commercial units and plots and other lands.

Revenue is recognised post transfer of control to customers for the consideration (transaction price) which the subsidiaries expects to receive in exchange for those units. The trigger for revenue recognition is normally completion of the project or receipt of approvals on completion from relevant authorities post which the contract becomes non-cancellable. The subsidiaries record revenue, over time till the actual possession to the customers, or on actual possession to the customers, as determined by the terms of contract with customers.

# Measurement of revenue recorded over time which is dependent on the estimates of the costs to complete.

Revenue recognition involves significant estimates related to measurement of costs to complete for the projects. Revenue from projects is recorded based on the subsidiaries' assessment of the work completed, costs incurred and accrued and the estimate of the balance costs to complete.

Considering the significant estimate involved in measurement of revenue and risk of revenue being recognised in an incorrect period, revenue recognition is considered as a key audit matter.

#### How the matter was addressed in our audit

Audit procedures performed by the auditors of the subsidiaries included the following:

- Obtaining and understanding revenue recognition process including identification of performance obligations and determination of transfer of control of the asset underlying the performance obligation to the customer.
- Evaluating the design and implementation and tested operating effectiveness of key internal controls around approvals of contracts, milestone billing, intimation of receipt of occupation certificate, recording of project cost and controls over collection from customers.
- Evaluating the accounting policies adopted by the subsidiaries for revenue recognition to check those are in line with the applicable accounting standards and their consistent application to the significant sales contracts.
- Testing timeliness of revenue recognition by comparing individual sample sales transactions to underlying contracts.
- Conducting site visits during the year for selected projects to understand the scope, nature and progress of the projects.
- Evaluating revenue overstatement by assessing Group's key judgments in interpreting contractual terms. Determining the point in time at which the control is transferred by evaluating subsidiaries' in-house legal interpretations of the underlying agreements i.e. when contract becomes non-cancellable.
- Requesting confirmations, on a sample basis for trade receivables and advances from customer. In case of non-receipt of confirmations, alternative procedures have been performed by comparing details with contracts, collection details and other underlying project related documentation.
- Assessing the costs incurred and accrued to date on the balance sheet by examining underlying invoices and signed agreements on a sample basis. Assessing contract costs to check no costs of revenue nature are incorrectly recorded in the balance sheet.
- Comparing, on a sample basis, revenue transactions recorded during the year with the underlying contracts, progress reports, invoices raised on customers and collections in bank accounts. Also, checked the related revenue had been recognised in accordance with the subsidiaries' revenue recognition policies.
- Comparing the costs to complete workings with the budgeted costs and inquiring for variance.
- Sighting Group's internal approvals, on sample basis, for changes in budgeted costs along with the rationale for the changes.

**Description of Key Audit Matter (Continued)** 

Revenue recognition from sale of residential and commercial units (Continued)

Key Audit Matter	How the matter was addressed in our audit	
	•	Scrutinising the revenue journal entries raised throughout the reporting period and comparing details of a sample of these journals, which met certain risk-based criteria, with relevant underlying documentation.
	•	Considering the adequacy of the disclosures in the consolidated financial statements in respect of the judgments taken in recognising revenue for residential, commercial units and plotted and other lands in accordance with Ind AS 115.

Investments in joint ventures and an associate and loans to joint ventures

(refer note 2.11, 4a and 14 to the consolidated Ind-AS financial statements)

#### **Key Audit Matter**

# Recoverability of investments in joint ventures and an associate

The Group's investments in joint ventures and an associate are carried at cost less any diminution in value. The investments are assessed for impairment at each reporting date. The impairment assessment involves the use of estimates and judgements. The identification of impairment event and the determination of an impairment charge also require the application of significant judgement by the Group. The judgement, in particular, is with respect to the timing, quantity and estimation of projected cash flows of the real estate projects in these underlying entities.

In view of the significance of these investments and above, valuation / impairment of investments in joint ventures and an associate has been considered as key audit matter.

#### Recoverability of Loans to Joint Ventures

The Group has extended loans to joint ventures. These are assessed for recoverability at each period end.

Due to the nature of the business in the real estate industry, the Group is exposed to heightened risk in respect of the recoverability of the loans granted to its joint ventures. In addition to nature of business, there is also significant judgment involved as to the recoverability of the working capital and project specific loans. This depends on property developments projects being completed over the time period specified in agreements.

We have identified measurement of loans to joint ventures as a key audit matter because recoverability assessment involves subsidiaries significant judgement and estimate.

#### How the matter was addressed in our audit

Audit procedures performed by the auditors of the subsidiaries included following:

#### Recoverability of investments in joint ventures and an associate

- Evaluating design and implementation and testing operating effectiveness of controls over the subsidiaries' process of impairment assessment and approval of forecasts.
- Assessing the valuation methods used, financial position of the joint ventures and an associate to identify excess of their net assets over their carrying amount of investment by the subsidiaries and assessing profit history of those joint ventures and an associate.
- For the investments where the carrying amount exceeded the net asset value, understanding from the subsidiaries regarding the basis and assumptions used for the projected profitability.
- Verifying the inputs used in the projected profitability.
- Testing the assumptions and understanding the forecasted cash flows of joint ventures and an associate based on our knowledge of the subsidiaries and the markets in which they operate.
- Assessing the comparability of the forecasts with historical information.
- Analysing the possible indications of impairment and understanding subsidiaries' assessment of those indications.
- Considering the adequacy of disclosures in respect of the investments in joint ventures and an associate.

#### **Recoverability of Loans to Joint Ventures**

- Evaluating the design and implementation and testing operating effectiveness of key internal controls placed around the impairment assessment process of the recoverability of the loans.
- Assessing the net worth of joint ventures on the basis of latest available financial statements.

**Description of Key Audit Matter (Continued)** 

Investments in joint ventures and an associate and loans to joint ventures (Continued)

Key Audit Matter	How the matter was addressed in our audit	
	<ul> <li>Assessing the controls for grant of new loans and sighting the Board approvals obtained. Testing of subsidiaries' assessment of the recoverability of the loans, which includes cash flow projections over the duration of the loans. These projections are based on underlying property development appraisals.</li> </ul>	
	Tracing loans advanced / repaid during the year to bank statement.	
	<ul> <li>Obtaining independent confirmations to assess completeness and existence of loans given to joint ventures as on March 31, 2024.</li> </ul>	

Assessment of impairment of Goodwill and intangible assets

#### (refer note 3c and 42 to the consolidated Ind-AS financial statements) How the matter was addressed in our audit **Key Audit Matter** In case of certain of the Holding Company's Audit procedures performed by the auditors of the subsidiaries included subsidiaries, the Goodwill and intangible assets following: with indefinite useful lives is recognised pursuant to Assessing the subsidiaries' accounting policy for impairment of business acquisitions. goodwill and intangible assets with indefinite useful lives with applicable accounting standards; Management performs an annual impairment testing for Goodwill and intangible assets having indefinite Testing the design, implementation and operating effectiveness of useful lives or more frequently, if events or changes key controls placed around the impairment assessment process of in circumstances indicate that they might be impaired. goodwill and intangible assets: Obtaining and assessing the valuation working prepared by the management for its impairment assessment: The goodwill and intangible assets are attributable Involving valuation specialists to assist in the evaluation of to cash generating units and is tested for impairment assumptions such as discount rate, growth rate etc. in estimating using a value in use model. Impairment evaluation of projections, cash flows and methodologies used by the Goodwill and intangible assets having indefinite useful subsidiaries: lives by management involves significant estimates Comparing the current year's performance with the projections and judgement, due to the inherent uncertainty used in previous year; involved in forecasting and discounting future cash Assessing the sensitivity of the outcome of impairment assessment to changes in key assumptions; and Accordingly, this is considered as a key audit matter. Assessing the adequacy of disclosures in respect of such goodwill and intangible assets in accordance with the accounting standards.

**Description of Key Audit Matter (Continued)** 

Assessment of impairment of Goodwill - Investment Company

(refer note 42 to the consolidated Ind-AS financial statements)

#### **Key Audit Matter**

One of the Holding Company's subsidiary has goodwill of ₹294.50 crore as at March 31, 2024 which represents goodwill acquired through business combination and allocated to cash generating unit of the Subsidiary.

A cash generating unit to which goodwill has been allocated and to which intangible assets belong to is tested for impairment annually, or more frequently when there is an indication that the unit may be impaired. Impairment of goodwill is determined by assessing the recoverable amount of each cash generating unit to which these assets relate.

Due to the significance of the carrying value of goodwill and judgment involved in performing impairment test, this matter was considered significant to our audit.

#### How the matter was addressed in our audit

Our audit procedures included the following:

- Obtained an understanding of the process followed by the management to determine the recoverable amounts of cash generating units to which the goodwill and intangible assets pertain to;
- We compared the future operating cash flow forecasts with the approved business plan and budgets;
- Evaluated the objectivity and independence of the specialists engaged by the Subsidiary and reviewed the valuation reports issued by such specialists;
- Evaluated the model used in determining the value in use of the cash generating units;
- Tested the arithmetical accuracy of the computation of recoverable amounts of cash generating units;
- Compared the transaction price considered for the said subsidiary shares in the transaction undertaken on February 29, 2024 vis a vis the fair value that was considered initially at the time of goodwill recognition; and
- We also assessed the disclosures provided by the Group in relation to its annual impairment test in note 42 to the financial statements.

Impairment of financial assets as at the balance sheet date (Expected Credit Loss) – Housing Finance business (refer note 2.11, 6, and 14 to the consolidated Ind-AS financial statements)

#### **Key Audit Matter**

One of the Holding Company's subsidiary has determined that the allowance for Expected Credit Loss (ECL) on loan assets has a high degree of estimation uncertainty, with a potential range of reasonable outcomes for the financial statements.

Ind AS 109 requires the Company to provide for impairment of its loans and advances (designated at amortised cost and fair value through other comprehensive income) using the expected credit loss (ECL) approach. ECL involves an estimation of probability-weighted loss on financial instruments over their life, considering reasonable and supportable information about past events, current conditions, and forecasts of future economic conditions which could impact the credit quality of the Company's loans and advances.

In the process, significant degree of judgement has been applied by the management are :

Grouping of borrowers based on homogeneity by using appropriate statistical techniques;

#### How the matter was addressed in our audit

Audit procedures performed by the auditors of the subsidiary included following:

- Understood and assessed the Company's accounting policies for impairment of financial assets and their compliance with Ind AS 109 and the governance framework approved by the Board of Directors pursuant to Reserve Bank of India guidelines.
- Discussed with the management and evaluated the reasonableness of the management estimates by understanding the process of ECL estimation and related assumptions including factors that affect the PD, LGD and EAD and tested the controls around data extraction and validation.
- Reconciled the total loans considered for ECL assessment with the books of accounts to ensure the completeness.

**Description of Key Audit Matter (Continued)** 

Impairment of financial assets as at the balance sheet date (Expected Credit Loss) – Housing Finance business (Continued)

#### **Key Audit Matter** How the matter was addressed in our audit Staging of Loans Tested categorization of loan portfolio into different segments. In absence of sufficiently long history and adequate number of defaults in company's own data, estimation Tested the arithmetical accuracy of computation of ECL of Probability of default (PD) is carried out using Logistic Regression model using a Bureau data obtained from Assessed disclosures included in the financial statements Experian on a lookalike portfolio considering various in respect of expected credit losses. factors like Ticket Size, Location, Age, Peer Institution. Determination of Loss Given Default (LGD) and Exposure at Default (EAD). In view of requirement of several data inputs and high management judgements in estimation of ECL, it is a key audit

Impairment of financial assets as at the balance sheet date (Expected Credit Loss) - business in respect of loan against property

(refer note 2.11, 6 and 14 to the consolidated Ind-AS financial statements)

#### **Key Audit Matter**

One of the Holding Company's subsidiary has determined that the allowance for Expected Credit Loss (ECL) on loan and advances assets has a high degree of estimation uncertainty.

Since the loans and advances form a major portion of the subsidiary's assets, and due to the significance of the judgments used in classifying loans and advances into various stages as stipulated in Indian Accounting Standard (IND AS) 109 and the management estimation of the related impairment provisions, this is considered to be a key audit matter.

The subsidiary's impairment allowance is derived from estimates including the historical default and loss ratios. Management exercises judgement in determining the quantum of loss based on a range of factors

The most significant areas are:

- Segmentation of loan book
- Determination of exposure at default
- Loan staging criteria
- Calculation of probability of default / Loss given default

The application of ECL model requires several data inputs. This increases the risk of completeness and accuracy of the data that has been used to create assumptions in the model.

#### How the matter was addressed in our audit

Audit procedures performed by the auditor of the subsidiary included following:

- Evaluated appropriateness of the impairment principles used by management based on the requirements of Ind AS 109, our business understanding.
- Assessed the design and implementation of key internal financial controls over loan impairment process used to calculate the impairment charge.
- Evaluated management's controls over collation of relevant information used for determining estimates for management overlays.
- Tested review controls over measurement of impairment allowances and disclosures in financial statements.

**Description of Key Audit Matter (Continued)** 

Information Technology ("IT") Systems and Controls - Housing Finance business

#### **Key Audit Matter**

In case of one of the Holding Company's subsidiary ,the financial accounting and reporting processes are fundamentally reliant on IT systems and IT controls to process significant voluminous transactions.

IT environment controls, which include IT governance, general IT controls over program development and changes, access to programs and data and IT operations, are required to be designed and to operate effectively to ensure reliable financial reporting.

Hence, IT systems and IT general controls (ITGC) are identified as a key audit matter for the Company.

#### How the matter was addressed in our audit

Audit procedures performed by the auditor of the subsidiary included following:

- Tested the design and operating effectiveness of the Company's IT access controls over the IT applications that are important to financial reporting and other identified application controls.
- Tested IT general controls (logical access, changes management and aspects of IT operational controls).
   This included testing requests for access to systems were reviewed and authorized. Tested the company's periodic review of access roles, user id deactivation.
- Reviewed the IS policy.
- Tested change management control. Tested requests of changes to systems for approval and authorization.
- In addition to the above, tested the design and operating effectiveness of certain automated controls that were considered as key internal controls over financial reporting.

#### Information Technology ("IT") Systems and Controls - Loan against property business

#### **Key Audit Matter**

One of the Holding Company's subsidiary's operational and financial processes are dependent on IT systems due to large volume of transactions that are processed daily.

Therefore, IT systems and controls over financial reporting as a key audit matter for the subsidiary.

#### How the matter was addressed in our audit

Audit procedures performed by the auditor of the subsidiary included following:

- Obtained an understanding of the Company's IT control environment relevant to the audit.
- Tested the design, implementation, and operating effectiveness of the Company's General IT controls over the key IT systems which are critical to financial reporting.
- Tested key automated and manual controls and logic for system generated reports relevant to the audit that would materially impact the financial statements.
- In addition to above, the subsidiary auditors have also relied on the work of the internal auditors.

#### Information Other than the Standalone Ind-AS Financial Statements and Auditor's Report Thereon

The Holding Company's Board of Directors is responsible for the other information. The other information comprises the information included in the Board's Report including Annexures to Board's Report, Business Responsibility and Sustainability Report, Report on Corporate Governance and shareholders' information, but does not include the consolidated Ind-AS financial statements and our auditor's report thereon.

Our opinion on the consolidated Ind-AS financial statements does not cover the other information and we do not express any form of assurance conclusion thereon.

In connection with our audit of the consolidated Ind-AS financial statements, our responsibility is to read the other information and, in doing so, consider whether the other information is materially inconsistent with the consolidated Ind-AS financial statements or our knowledge obtained in the audit or otherwise appears to be materially misstated.

If, based on the work we have performed, we conclude that there is a material misstatement of this other information, we are required to report that fact. We have nothing to report in this regard.

#### Responsibilities of Management and Those Charged with Governance for the Consolidated Ind-AS Financial Statements

The Holding Company's Board of Directors are responsible for the preparation and presentation of these consolidated Ind-AS financial statements in terms of the requirements of the Act that give a true and fair view of the consolidated financial position, consolidated financial performance, consolidated changes in equity and consolidated cash flows of the Group including its associates and joint ventures, in accordance with the accounting principles generally accepted in India, including the Indian Accounting Standards (Ind AS) prescribed under Section 133 of the Act. The respective Board of Directors of the companies/ Designated Partners of limited liability partnerships(LLP) included in the Group, its associates and its joint ventures are responsible for maintenance of adequate accounting records in accordance with the provisions of the Act for safeguarding the assets of each company/LLP and for preventing and detecting frauds and other irregularities; the selection and application of appropriate accounting policies; making judgments and estimates that are reasonable and prudent; and the design, implementation and maintenance of adequate internal financial controls that were operating effectively for ensuring the accuracy and completeness of the accounting records, relevant to the preparation and presentation of the consolidated Ind-AS financial statements that give a true and fair view and are free from material misstatement, whether due to fraud or error, which have been used for the purpose of preparation of the consolidated Ind-AS financial statements by the Board of Directors of the Holding Company, as aforesaid.

In preparing the consolidated Ind-AS financial statements, the respective Board of Directors of the companies / Designated Partners of the LLPs included in the Group, its associates and its joint ventures are responsible for assessing the ability of each company / LLPs to continue as a going concern, disclosing, as applicable, matters related to going concern and using the going concern basis of accounting unless the respective Board of Directors / Designated Partners either intends to liquidate the company/ limited liability partnerships or to cease operations, or has no realistic alternative but to do so.

The respective Board of Directors of the companies/Designated Partners of the LLPs included in the Group, its associates and its joint ventures are responsible for overseeing the financial reporting process of the Group, its associates and its joint ventures.

#### Auditor's Responsibilities for the Audit of the Consolidated Ind-AS Financial Statements

Our objectives are to obtain reasonable assurance about whether the consolidated Ind-AS financial statements as a whole are free from material misstatement, whether due to fraud or error, and to issue an auditor's report that includes our opinion. Reasonable assurance is a high level of assurance, but is not a guarantee that an audit conducted in accordance with SAs will always detect a material misstatement when it exists. Misstatements can arise from fraud or error and are considered material if, individually or in the aggregate, they could reasonably be expected to influence the economic decisions of users taken on the basis of these consolidated Ind-AS financial statements.

As part of an audit in accordance with SAs, we exercise professional judgment and maintain professional skepticism throughout the audit. We also:

Identify and assess the risks of material misstatement of the consolidated financial statements, whether due to fraud or error, design and perform audit procedures responsive to those risks, and obtain audit evidence that is sufficient and appropriate to provide a basis for our opinion. The risk of not detecting a material misstatement resulting from fraud is higher than for one resulting from error, as fraud may involve collusion, forgery, intentional omissions, misrepresentations, or the override of internal control.

#### Auditor's Responsibilities for the Audit of the Ind-AS Consolidated Financial Statements (Continued)

- Obtain an understanding of internal control relevant to the audit in order to design audit procedures that are appropriate in the circumstances. Under Section 143(3)(i) of the Act, we are also responsible for expressing our opinion on whether the Holding Company has adequate internal financial controls with reference to the consolidated Ind-AS financial statements in place and the operating effectiveness of such controls.
- Evaluate the appropriateness of accounting policies used and the reasonableness of accounting estimates and related disclosures made by Management.
- Conclude on the appropriateness of Management's use of the going concern basis of accounting and, based on the audit evidence obtained, whether a material uncertainty exists related to events or conditions that may cast significant doubt on the ability of the Group, its associates and its joint ventures to continue as a going concern. If we conclude that a material uncertainty exists, we are required to draw attention in our auditor's report to the related disclosures in the consolidated Ind-AS financial statements or, if such disclosures are inadequate, to modify our opinion. Our conclusions are based on the audit evidence obtained up to the date of our auditor's report. However, future events or conditions may cause the Group, its associates and its joint ventures to cease to continue as a going concern.
- Evaluate the overall presentation, structure and content of the consolidated Ind-AS financial statements, including the disclosures, and whether the consolidated Ind-AS financial statements represent the underlying transactions and events in a manner that achieves fair presentation.
- Obtain sufficient appropriate audit evidence regarding the financial information of such entities or business activities within the Group, its associates and its joint ventures to express an opinion on the consolidated Ind-AS financial statements. We are responsible for the direction, supervision and performance of the audit of the consolidated Ind-AS financial information/ statements of such entities included in the consolidated Ind-AS financial statements of which we are the independent auditors. For the other entities included in the consolidated Ind-AS financial statements, which have been audited by other auditors, such other auditors remain responsible for the direction, supervision and performance of the audits carried out by them. We remain solely responsible for our audit opinion. Our responsibilities in this regard are further described in paragraphs (a) and (b) of the 'Other Matters' section below in this audit report.

Materiality is the magnitude of misstatements in the financial statements that, individually or in aggregate, makes it probable that the economic decisions of the users of the financial statements may be influenced. We consider quantitative materiality and qualitative factors in (i) planning the scope of our audit work and in evaluating the results of our work; and (ii) to evaluate the effect of any identified misstatements in the consolidated Ind-AS financial statements.

We communicate with those charged with governance of the Holding Company and such other entities included in the consolidated Ind-AS financial statements of which we are the independent auditors regarding, among other matters, the planned scope and timing of the audit and significant audit findings, including any significant deficiencies in internal control that we identify during our audit.

We also provide those charged with governance with a statement that we have complied with relevant ethical requirements regarding independence, and to communicate with them all relationships and other matters that may reasonably be thought to bear on our independence, and where applicable, related safeguards.

From the matters communicated with those charged with governance, we determine those matters that were of most significance in the audit of the consolidated Ind-AS financial statements of the current period and are therefore the key audit matters. We describe these matters in our auditor's report unless law or regulation precludes public disclosure about the matter or when, in extremely rare circumstances, we determine that a matter should not be communicated in our report because the adverse consequences of doing so would reasonably be expected to outweigh the public interest benefits of such communication.

#### Other matters

a. The consolidated Ind-AS financial statements include the audited financial statements of one branch in United Kingdom, whose financial statements reflect total assets of ₹ 0.16 crore as at March 31 2024, total revenue of ₹ Nil and total net (loss) after tax of ₹ (1.51) crore for the year ended March 31, 2024, before giving effect to consolidation adjustments as considered in the consolidated Ind-AS financial statements, which has been audited by its branch auditor. The branch auditor's report on financial statements of this branch has been furnished to us by the Management.

The branch referred to above is located outside India whose audited financial statements have been prepared in accordance with the accounting principles generally accepted in their country and which have been audited by the branch auditor under

#### Other matters (Continued)

generally accepted auditing standards applicable in their country. The Holding Company's Management has converted the audited financial statements of such branch located outside India from the accounting principles generally accepted in their country to the accounting principles generally accepted in India. We have audited these conversion adjustments made by the Holding Company's Management. Our opinion on the consolidated Ind-AS financial statements, in so far as it relates to the amounts and disclosures included in respect of this branch, is based solely on the report of such auditor.

- b. The consolidated Ind-AS financial statements include the audited financial statements of forty nine subsidiaries, whose financial statements reflect Group's share of total assets (before consolidation adjustments) of ₹ 52,972.53 crore as at March 31, 2024, total revenues (before consolidation adjustments) of ₹ 13,736.25 crore, total net profit after tax (before consolidation adjustments) of ₹ 1,091.76 crore and net cash inflows (before consolidation adjustments) of ₹ 185.91 crore for the year ended March 31, 2024, respectively, as considered in the consolidated Ind-AS financial statements, which have been audited by their respective independent auditors. The consolidated financial statements also includes the Group's share of total net (loss) after tax (before consolidation adjustments) of ₹ (38.12) crore for the year ended March 31, 2024, in respect of one associate and thirty two joint ventures, whose financial statements have been audited by their respective independent auditors. The independent auditor's reports on annual financial statements of these entities have been furnished to us and our opinion on the consolidated Ind-AS financial statements, in so far as it relates to the amounts and disclosures included in respect of these subsidiaries, associate and joint ventures, is based solely on the report of such auditors.
- c. The consolidated Ind-AS financial statements include the unaudited financial statements of one subsidiary, whose financial statements reflect Group's share of total assets (before consolidation adjustments) of ₹ 0.002 crore as at March 31, 2024, total revenues (before consolidation adjustments) of ₹ Nil, total net profit after tax (before consolidation adjustments) of ₹ Nil and net cash outflow (before consolidation adjustments) of ₹ Nil for the year ended March 31, 2024, respectively, as considered in the consolidated Ind-AS financial statements. The consolidated Ind-AS financial statements also includes the Group's share of total net (loss) after tax (before consolidation adjustments) of ₹ (15.19) crore for the year ended March 31, 2024, as considered in the consolidated Ind-AS financial statements, in respect of one associate and four joint ventures. These unaudited financial statements have been furnished to us by the Board of Directors and our opinion on the consolidated Ind-AS financial statements, in so far as it relates to the amounts and disclosures included in respect of these subsidiaries, associates and joint ventures is based solely on such unaudited financial statements /financial information. According to the information and explanations given to us by the Board of Directors, these financial statements are not material to the Group.

Our opinion on the consolidated Ind-AS financial statements, and our report on Other Legal and Regulatory Requirements below, is not modified in respect of the above matters with respect to our reliance on the work done and the reports of the other auditors and the financial statements/financial information certified by the Management.

#### Report on Other Legal and Regulatory Requirements

- 1. As required by the Companies (Auditor's Report) Order, 2020 ("the Order") issued by the Central Government of India in terms of Section 143 (11) of the Act, we give in the "Annexure A" a statement on the matters specified in paragraphs 3 and 4 of the Order, to the extent applicable.
- (A) As required by Section 143 (3) of the Act, we report, to the extent applicable, and on the consideration of the report of the other auditors as noted in the "Other Matters" paragraph above that:
  - We have sought and obtained all the information and explanations, which to the best of our knowledge and belief, were necessary for the purposes of our audit of the aforesaid consolidated Ind-AS financial statements;
  - b) In our opinion, proper books of account as required by law relating to preparation of the aforesaid consolidated Ind-AS financial statements have been kept so far as it appears from our examination of those books and the reports of the other auditors, except for the matters stated in paragraph 2(B)(f) below on reporting under Rule 11(g) of the Companies (Audit and Auditors) Rules, 2014 and that the back-up of one accounting software which form part of the 'books of account and other relevant books and papers in electronic mode' of one of the subsidiary has not been kept on the servers physically located in India.
  - c) The report on the accounts of the branch office of the Holding Company audited under Section 143(8) of the Act by branch auditors have been sent to us / other auditors and have been properly dealt with by us / other auditors in preparing the respective reports.

#### Report on Other Legal and Regulatory Requirements (Continued)

- d) The consolidated balance sheet, the consolidated statement of profit and loss (including other comprehensive income), the consolidated statement of changes in equity and the consolidated statement of cash flows dealt with by this report are in agreement with the relevant books of account maintained for the purpose of preparation of the consolidated Ind-AS financial statements;
- e) In our opinion, the aforesaid consolidated Ind-AS financial statements comply with the Accounting Standards specified under Section 133 of the Act, read with relevant rules issued thereunder.
- f) On the basis of the written representations received from the Directors of the Holding Company as on March 31, 2024 and taken on record by the Board of Directors of the Holding Company, and the reports of the statutory auditors of its subsidiary companies, associate companies and joint venture companies incorporated in India, none of the Directors of the Group companies, its associate companies and its joint venture companies incorporated in India is disgualified as on March 31, 2024 from being appointed as a director in terms of Section 164 (2) of the Act;
- g) The observation relating to the maintenance of accounts and other matters connected therewith are as stated in the 2(A)(b) above on reporting under Section 143(3)(b) and paragraph 2(B)(f) below on reporting under Rule 11(g) of the Companies (Audit and Auditors) Rules, 2014; and
- h) With respect to the adequacy of the internal financial controls with reference to consolidated Ind-AS financial statements of the Holding Company and its subsidiary companies, its associate companies and its joint venture companies incorporated in India and the operating effectiveness of such controls, refer to our separate report in "Annexure B".
- (B) With respect to the other matters to be included in the Auditor's Report in accordance with Rule 11 of the Companies (Audit and Auditors) Rules, 2014 ("the Rules"), in our opinion and to the best of our information and according to the explanations given to us and based on the consideration of the reports of the other auditors, as noted in the "Other Matters" paragraph above:
  - a) The consolidated Ind-AS financial statements disclose the impact of pending litigations as at March 31, 2024 on the consolidated financial position of the Group, its associates and joint ventures - Refer Note 37 to the consolidated financial statements.
  - b) Provision has been made in the consolidated Ind-AS financial statements, as required under the applicable law or accounting standards, for material foreseeable losses, if any, on long term contracts including derivative contracts. Refer Note 26 to the consolidated Ind-AS financial statements in respect of such items as it relates to the Group, its associates and its joint ventures.
  - c) There has been no delay in transferring amounts, required to be transferred, to the Investor Education and Protection Fund by the Holding Company or its subsidiary companies, associate companies and joint venture companies incorporated in India during the year ended March 31, 2024.
  - d) The respective Management of the Holding Company and its subsidiaries, associates and joint ventures which are incorporated in India whose financials statements have been audited under the Act have represented to us and the other auditors of such subsidiaries, associates and joints ventures respectively that:
    - (i) to the best of their knowledge and belief, other than as disclosed in note 55 to the consolidated Ind-AS financial statements, no funds have been advanced or loaned or invested (either from borrowed funds or share premium or any other sources or kind of funds) by the Holding Company or any of such subsidiaries, associates and joint ventures incorporated in India to or in any other persons or entities, including foreign entities ("Intermediaries"), with the understanding, whether recorded in writing or otherwise, that the Intermediary shall directly or indirectly lend or invest in other persons or entities identified in any manner whatsoever by or on behalf of the Holding Company or any of such subsidiaries, associates and joint ventures incorporated in India ("Ultimate Beneficiaries") or provide any guarantee, security or the like to or on behalf of the Ultimate Beneficiaries.
    - (ii) to the best of their knowledge and belief, no funds have been received by the Holding Company or any such subsidiaries, associates and joint ventures incorporated in India from any persons or entities, including foreign entities ("Funding Parties"), with the understanding, whether recorded in writing or otherwise, that the Holding Company any such subsidiaries, associates and joint ventures incorporated in India shall, directly

#### Report on Other Legal and Regulatory Requirements (Continued)

or indirectly, lend or invest in other persons or entities identified in any manner whatsoever by or on behalf of the Funding Party ("Ultimate Beneficiaries") or provide any guarantee, security or the like on behalf of the Ultimate Beneficiaries.

Based on such audit procedures as considered reasonable and appropriate in the circumstances, nothing has come to our notice that has caused us to believe that the representations under sub-clause (i) and (ii) of Rule 11(e) of the Rules as provided under (d)(i) and (d)(ii) above, contain any material misstatement.

(e) The dividend paid during the year by one subsidiary of the Group and one associate is in accordance with section 123 of the Act, as applicable.

The Board of Directors of one subsidiary company have proposed final dividend for the year which is subject to the approval of the members at respective ensuing Annual General Meeting. The amount of dividend proposed is in accordance with section 123 of the Act, as applicable.

The Holding Company and its other subsidiaries, associates and joint venture companies incorporated in India neither declared nor paid any dividend during the year.

- (f) Based on our examination which included test checks and that performed by the respective auditors of the subsidiary, associate and joint venture companies, incorporated in India whose financial statements/ financial information have been audited under the Act, except for instances mentioned below, the Holding Company, its subsidiaries, associate and joint venture companies incorporated in India whose financial statements have been audited under the Act, have used an accounting software for maintaining its books of account, which along with access management tool, as applicable, have a feature of recording audit trail (edit log) facility and the same has operated throughout the year for all relevant transactions recorded in respective softwares.
  - In respect of the nineteen subsidiary companies and seven joint venture companies, the feature of recording audit trail (edit log) facility was not enabled for changes performed by privileged users at the application level for the accounting software used for maintaining the books of account for the period from 1 April 2023 to 8 April 2023.
  - ii. In respect of the eight subsidiary companies and six joint venture companies, in the absence of independent auditor's reports in relation to controls at service organizations for accounting softwares used for maintaining the books of accounts relating to revenue, trade receivables, and other related accounts, which are operated by third-party software service providers, we are unable to comment whether audit trail feature for the said softwares was enabled at the database level and operated throughout the year for all relevant transactions recorded in the respective softwares.
  - iii. In respect of one subsidiary company, the feature of recording audit trail (edit log) facility was not enabled at the database level to log any direct data changes for the accounting software used for maintaining the books of account related to revenue and trade receivables for the period from 1 April 2023 to 31 March 2024.
  - iv. In respect of one subsidiary company, which is using a third party software for recording and monitoring the health of cattles and quantitative consumption of feed is taken from the same, wherein the audit trail data is available with the third party software service provider and in the absence of a log report, we are unable to comment whether the audit trail feature of the said software was enabled and operated throughout the year for all relevant transactions recorded in the software or whether there were any instances of the audit trail feature been tampered with.
  - v. In respect of one associate company, in the absence of independent auditor's report for the period April 1, 2023 to March 31, 2024 in relation to controls at service organization for accounting software used for maintaining the books of account relating to consolidation process, which is operated by a third-party software service provider, we are unable to comment whether audit trail feature of the said software was enabled and operated for the period April 1, 2023 to March 31, 2024 for all relevant transactions recorded in the software.

# **Independent Auditor's Report**

#### Report on Other Legal and Regulatory Requirements (Continued)

Further, during the course of our audit, we and respective auditors of the above referred subsidiaries, associates and jointly venture companies did not come across any instance of audit trail feature being tampered with

As proviso to Rule 3(1) of the Companies (Accounts) Rules, 2014, is applicable from April 1, 2023, reporting under Rule 11 (g) of the Rules on preservation of audit trail as per the statutory requirements for record retention is not applicable for the year ended March 31, 2024.

(C) With respect to the matter to be included in the Auditor's Report under Section 197 (16) of the Act, as amended, in our opinion and according to the information and explanations given to us and based on the reports of the statutory auditors of such subsidiary companies, associate companies and joint venture companies incorporated in India which were not audited by us, the remuneration paid during the current year by the Holding Company and its subsidiary companies, associate companies and joint venture companies incorporated in India, to its directors is in accordance with the provisions of Section 197 of the Act. The remuneration paid to any director by the Holding Company and its subsidiary companies, associate companies and joint venture companies incorporated in India is not in excess of the limit laid down under Section 197 of the Act. The Ministry of Corporate Affairs has not prescribed other details under Section 197(16) of the Act which are required to be commented upon by us.

#### For KALYANIWALLA & MISTRY LLP

CHARTERED ACCOUNTANTS
Firm Registration No. 104607W/W100166

Jamshed K. Udwadia PARTNER Membership No. 124658 UDIN: 24124658BKAIZD1831 Mumbai, May 17, 2024

# **Independent Auditor's Report**

#### Annexure 'A' to the Independent Auditor's Report

With reference to the Annexure A referred to in Paragraph 1 in "Report on Other Legal and Regulatory Requirements" of the Independent Auditor's Report of even date to the Members of the Holding Company on the consolidated financial statements for the year ended March 31, 2024, we report that:

(xxi) In our opinion and according to the information and explanations given to us, the following companies incorporated in India and included in the consolidated financial statements, have unfavorable remarks, qualifications, or adverse remarks given by the respective auditors in their reports under the Companies (Auditor's Report) Order, 2020 (CARO):

Sr. No.	Name of the entities	CIN	Holding Company/ Subsidiary/ Joint Venture/ Associate	Clause number of the CARO report which is unfavourable or qualified or adverse
1	Godrej Industries Limited	L24241MH1988PLC097781	Holding Company	xvii
2	Godrej Cattle Genetics Private Limited	U01119MH2016PTC280677	Subsidiary	xvii
3	Astec Lifesciences Limited	L99999MH1994PLC076236	Subsidiary	xvii
4	Ashank Land & Building Private Limited	U70200MH2018PTC317814	Subsidiary	xvii
5	Citystar InfraProjects Limited	U45400WB2008PLC122810	Subsidiary	xvii
6	Godrej Garden City Properties Private Limited	U74900MH2011PTC213782	Subsidiary	xvii
7	Godrej Green Woods Private Limited	U45309MH2020PTC340019	Subsidiary	xvii
8	Godrej Precast Construction Private Limited	U45309MH2020PTC342204	Subsidiary	xvii
9	Godrej Realty Private Limited	U70100MH2005PTC154268	Subsidiary	xvii
10	Godrej Projects Development Limited	U70102MH2010PLC210227	Subsidiary	xvii
11	Godrej Skyline Developers Private Limited	U45309MH2016PTC287858	Subsidiary	xvii, xix
12	Godrej Residency Private Limited	U70109MH2017PTC292515	Subsidiary	xvii
13	Godrej Living Private Limited	U45201MH2022PTC375864	Subsidiary	xvii
14	Munjal Hospitality Private Limited	U55204PB2007PTC039380	Joint Venture	xvii
15	Madhuvan Enterprises Private Limited	U70109KA2019PTC127534	Joint Venture	xvii
16	Vagishwari Land Developers Private Limited	U45208TG2015PTC101945	Joint Venture	xvii
17	Wonder Project Development Private Limited	U70102MH2015PTC265969	Joint Venture	xvii, xix
18	Yerwada Developers Private Limited	U45403MH2021PTC371791	Joint Venture	xvii
19	Godrej Consumer Supplies Limited	U20230MH2023PLC415494	Associate	xvii

#### Annexure 'A' to the Independent Auditor's Report (Continued)

The above does not include comments, if any, in respect of the following entities as the CARO report relating to them has not been issued by its auditor till the date of respective principal auditor's report:

Name of the entities	CIN	Subsidiary/ Joint Venture/ Associate
Godrej Hillside Properties Private Limited	U70102MH2015PTC263237	Subsidiary
Godrej Home Developers Private Limited	U70102MH2015PTC263223	Subsidiary
Godrej Genesis Facilities Management Private Limited	U70100MH2016PTC273316	Subsidiary
Godrej Real Estate Distribution Company Private Limited	U68200MH2023PTC407021	Subsidiary
Godrej Macbricks Private Limited	U70100MH2017PTC302864	Joint Venture
Godrej Greenview Housing Private Limited	U70102MH2015PTC264491	Joint Venture
Godrej Real View Developers Private Limited	U45309MH2016PTC285438	Joint Venture
Godrej Green Homes Private Limited	U70200MH2013PTC251378	Joint Venture
Godrej Redevelopers (Mumbai) Private Limited	U70102MH2013PTC240297	Joint Venture

#### For KALYANIWALLA & MISTRY LLP

CHARTERED ACCOUNTANTS
Firm Registration No. 104607W/W100166

Jamshed K. Udwadia PARTNER

Membership No. 124658 UDIN: 24124658BKAIZD1831 Mumbai, May 17, 2024

#### Annexure B to the Independent Auditors' Report

The Annexure referred to in Paragraph 2(A)(h) under 'Report on Other Legal and Regulatory Requirements' of our Independent Auditor's Report to the members of the Holding Company on the consolidated Ind-AS financial statements for the year ended March 31, 2024:

Report on the Internal Financial Controls with reference to the aforesaid consolidated Ind-AS financial statements under Clause (i) of Sub-section 3 of Section 143 of the Companies Act, 2013 ("the Act")

In conjunction with our audit of the consolidated Ind-AS financial statements of **GODREJ INDUSTRIES LIMITED** ("the Holding Company") and its subsidiaries, its associates and its joint ventures as of and for the year ended March 31, 2024, we have audited the internal financial controls with reference to consolidated Ind-AS financial statements of the Holding Company and have consolidated the reporting on internal financial controls with reference to financial statements of its subsidiaries, associates and joint venture companies incorporated in India, which have been furnished to us by the Management for our reporting on consolidated Ind-AS financial statements as of that date.

#### Responsibilities of Management and Those Charged with Governance for Internal Financial Controls

The respective company's Board of Directors are responsible for establishing and maintaining internal financial controls with reference to consolidated Ind-AS financial statements based on the criteria established by the respective company considering the essential components of internal control stated in the Guidance Note on Audit of Internal Financial Controls Over Financial Reporting (the "Guidance Note") issued by the Institute of Chartered Accountants of India (ICAI). These responsibilities include the design, implementation and maintenance of adequate internal financial controls that were operating effectively for ensuring the orderly and efficient conduct of its business, including adherence to the respective company's policies, the safeguarding of its assets, the prevention and detection of frauds and errors, the accuracy and completeness of the accounting records, and the timely preparation of reliable financial information, as required under the Companies Act, 2013 (hereinafter referred to as "the Act").

#### Auditor's Responsibility

Our responsibility is to express an opinion on the internal financial controls with reference to consolidated Ind-AS financial statements based on our audit. We conducted our audit in accordance with the Guidance Note and the Standards on Auditing, prescribed under Section 143(10) of the Act, to the extent applicable to an audit of internal financial controls with reference to consolidated Ind-AS financial statements, both issued by the Institute of Chartered Accountants of India. Those Standards and the Guidance Note require that we comply with ethical requirements and plan and perform the audit to obtain reasonable assurance about whether adequate internal financial controls with reference to consolidated Ind-AS financial statements were established and maintained and if such controls operated effectively in all material respects.

Our audit involves performing procedures to obtain audit evidence about the adequacy of the internal financial controls with reference to consolidated Ind-AS financial statements and their operating effectiveness. Our audit of internal financial controls with reference to consolidated Ind-AS financial statements included obtaining an understanding of internal financial controls with reference to consolidated Ind-AS financial statements, assessing the risk that a material weakness exists, and testing and evaluating the design and operating effectiveness of the internal controls based on the assessed risk. The procedures selected depend on the auditor's judgement, including the assessment of the risks of material misstatement of the consolidated Ind-AS financial statements, whether due to fraud or error.

We believe that the audit evidence we have obtained and the audit evidence obtained by the other auditors of the relevant subsidiary companies, associate companies and joint venture companies in terms of their audit reports referred to in Other Matter paragraph below, is sufficient and appropriate to provide a basis for our audit opinion on the internal financial controls with reference to consolidated Ind-AS financial statements.

#### Meaning of Internal Financial Controls with reference to consolidated Ind-AS financial statements

A company's internal financial control with reference to consolidated Ind-AS financial statements is a process designed to provide reasonable assurance regarding the reliability of financial reporting and the preparation of consolidated Ind-AS financial statements for external purposes in accordance with generally accepted accounting principles. A company's internal financial control with reference to consolidated Ind-AS financial statements includes those policies and procedures that (1) pertain to the maintenance of records that, in reasonable detail, accurately and fairly reflect the transactions and dispositions of the assets of the company; (2) provide reasonable assurance that transactions are recorded as necessary to permit preparation of consolidated Ind-AS financial statements in accordance with generally accepted accounting principles, and that receipts and expenditures of the

#### Meaning of Internal Financial Controls with reference to consolidated Ind-AS financial statements (Continued)

company are being made only in accordance with authorizations of management and directors of the company; and (3) provide reasonable assurance regarding prevention or timely detection of unauthorised acquisition, use, or disposition of the company's assets that could have a material effect on the consolidated financial statements.

#### Inherent Limitations of Internal Financial Controls with reference to consolidated Ind-AS financial statements

Because of the inherent limitations of internal financial controls with reference to consolidated Ind-AS financial statements, including the possibility of collusion or improper management override of controls, material misstatements due to error or fraud may occur and not be detected. Also, projections of any evaluation of the internal financial controls with reference to consolidated Ind-AS financial statements to future periods are subject to the risk that the internal financial controls with reference to consolidated Ind-AS financial statements may become inadequate because of changes in conditions, or that the degree of compliance with the policies or procedures may deteriorate.

#### Opinion

In our opinion and based on the consideration of the audit reports of the other auditors on internal financial controls with reference to Standalone/Consolidated Financial Statements of its subsidiary companies, its associate companies and its joint venture companies, the Holding Company and such companies incorporated in India which are its subsidiary companies, its associate companies and its joint venture companies, have, in all material respects, adequate internal financial controls with reference to consolidated Ind-AS financial statements and such internal financial controls were operating effectively as at March 31, 2024, based on the internal financial controls with reference to consolidated Ind-AS financial statements criteria established by such companies considering the essential components of such internal controls stated in the Guidance Note on Audit of Internal Financial Controls Over Financial Reporting issued by the Institute of Chartered Accountants of India (the "Guidance Note").

#### **Other Matter**

Our aforesaid report under Section 143(3)(i) of the Act on the adequacy and operating effectiveness of the internal financial controls with reference to consolidated Ind-AS financial statements in so far as it relates to twenty seven subsidiary companies, one associate company and fourteen joint venture companies, which are companies incorporated in India, is based on the corresponding audit reports of the auditors of such companies incorporated in India.

Our opinion is not modified in respect of above matter.

#### For KALYANIWALLA & MISTRY LLP

CHARTERED ACCOUNTANTS
Firm Registration No. 104607W/W100166

Jamshed K. Udwadia PARTNER Membership No. 124658 UDIN: 24124658BKAIZD1831 Mumbai, May 17, 2024

# Consolidated Balance Sheet as at March 31, 2024

Particulars	Note	As at	Amount ₹ in Crore
ASSETS	No.	March 31, 2024	March 31, 2023
Non Current Assets			
Property, Plant and Equipment	3	4,538.56	3,475.24
Capital Work in Progress	3a	441.63	925.90
Rights of use Assets	45	330.21	332.00
Investment Property	3b	315.03	319.20
Goodwill	42	972.82	972.82
Other Intangible Assets	3c	140.74	136.29
Intangible Assets Under Development	3d	20.69	15.99
Biological Assets other than bearer plants	3e	67.78	33.17
Equity accounted investees	4a	4,908.39	5,203.63
Financial Assets	41-	005.04	700 50
Investments	4b	625.61	706.58
Trade Receivables	5	65.05	160.27
Loans Other Financial Assets	6	8,644.18 201.51	4,753.46 104.83
Deferred Tax Assets (Net)	7 8	437.88	469.3
Other tax assets (net)		407.72	202.12
Other Non Current Assets	9	45.81	64.3
Current Assets		40.01	04.3
Biological Assets other than bearer plants	3e	72.91	97.8
Inventories	10	24.442.79	13,976.9
Financial Assets	10	21,112.70	10,070.0
Investments	11	3,135.17	2,098.7
Trade Receivables	12	1,275.15	1,500.2
Cash and cash equivalents	13a	1,878,81	1,576.9
Other Bank balances	13b	1,630.85	1,378.0
Loans	14	3,513.95	2,849.5
Other Financial Assets	15	1,319.72	1,407.3
Current Tax Assets (Net)		-	
Other Current Assets	16	2,115.24	1,214.3
TOTAL ASSETS		61,548.20	43,975.0
EQUITY AND LIABILITIES			
EQUITY			
Equity Share Capital	17	33.67	33.6
Other Equity	18	7,967.64	7,950.6
Equity attributable to owners of the Company		8,001.31	7,984.2
Non-controlling interest		7,117.75	6,316.5
TOTAL EQUITY		15,119.06	14,300.8
LIABILITIES			
Non Current Liabilities			
Financial Liabilities  Borrowings	19	11,593.49	7,083.9
Lease Liabilities	19 45	127.46	142.7
Other Financial Liabilities	20	36.17	24.0
Provisions	21	53.04	43.0
Deferred Tax Liabilities (Net)	22	219.53	230.9
Other Non Current Liabilities	23	13.79	14.6
Current Liabilities		10.70	11.0
Financial Liabilities	<del> </del>		
Borrowings	24	17,213.98	12,364.6
Lease Liabilities	45	60.97	51.1
Trade Payables	25		****
Total outstanding dues of micro enterprises and small enterprises		241.75	150.6
<u> </u>			
Total outstanding dues of creditors other than micro enterprises and small enterprises		4,747.24	4,718.1
Other Financial Liabilities	26	1,762.50	1,450.2
Other Current Liabilities	27	10,127.26	3,213.2
Provisions  Output Table 1995 (Alab)	28	116.09	136.6
Current Tax Liabilities (Net)		115.87	50.2
TOTAL LIABILITIES		46,429.14	29,674.2
TOTAL EQUITY AND LIABILITIES  Material Accounting Policies	2	61,548.20	43,975.0
Material Accounting Policies  The accompanying notes form an integral part of the Consolidated Ind AS financial statements	2		

As per our Report attached

For and on behalf of the Board of Directors of

For Kalyaniwalla & Mistry LLP

Chartered Accountants Firm Regn. No. : 104607W/ W100166 Godrej Industries Limited CIN No.: L24241MH1988PLC097781

N. B. Godrej

Chairman and Managing Director DIN: 00066195

Clement Pinto

Chief Financial Officer Mumbai, May 17, 2024 Vishal Sharma

Executive Director & CEO (Chemicals) DIN: 00085416

Tejal Jariwala Company Secretary

Jamshed K. Udwadia

Partner M.No. :124658 Mumbai, May 17, 2024

# Consolidated Statement of Profit and Loss for the year ended March 31, 2024

			Amount ₹ in Crore
Particulars	Note	Year ended	Year ended
	No.	March 31, 2024	March 31, 2023
Income			
Revenue from Operations	29	16,600.62	16,740.25
Other Income	30	1,496.36	1,022.11
Total Income		18,096.98	17,762.36
Expenses		·	<u>,                                      </u>
Cost of Materials Consumed	31a	9,006.53	10,174.88
Cost of Property Development	31b	6,787.01	6,453.76
Purchases of Stock in Trade		792.35	742.86
Changes in Inventories of Finished Goods, Stock in Trade and Work in Progress	32	(5,165.67)	(5,257.46)
Employee Benefits Expenses	33	1,210.90	943.04
Finance Costs	34	1,352.42	942.70
Depreciation and Amortisation Expenses	35a	370.75	304.52
Other Expenses	35b	2,724.97	2,172.95
Total Expenses		17,079.26	16.477.25
Profit Before Share of Profit of Equity Accounted Investees and Tax		1,017.72	1,285.11
Share of Profit (net) of Equity Accounted Investees (net of Income Tax)		(53.28)	395.47
Profit before Tax		964.44	1,680.58
Tax Expense		00	1,000.00
Current Tax			
-for the year	43	313.24	277.00
-for Prior Period	43	(4.64)	4.56
Deferred Tax	43	60.68	(21.62)
Total Tax Expenses		369.28	259.94
Profit for the Year		595.16	1,420.64
Other Comprehensive Income		000.10	1,120.01
Items that will not be reclassified to Profit / (Loss)			
a) Remeasurements of defined benefit plans		(4.50)	(3.00)
b) Equity accounted investees' share of other comprehensive income		0.55	(3.04)
Income Tax related to Items that will not be reclassified to Profit or Loss		0.96	1.08
Items that will be reclassified to Profit or Loss		5.55	1.00
a) Exchange differences on translation of financial statements of foreign operation	S	3.24	17.38
b) Equity accounted investees' share of other comprehensive income /(loss)	<u>-</u>	(32.18)	130.05
Income Tax related to Items that will be reclassified to Profit or Loss		0.14	(0.02)
Total Other Comprehensive Income		(31.80)	142.45
Total Comprehensive Income for the Year		563.36	1,563.09
Net Profit Attributable to :			,
a) Owners of the Company		59.97	974.78
b) Non-Controlling Interest		535.19	445.86
Other Comprehensive Income Attributable to :			
a) Owners of the Company		(30.20)	143.60
b) Non-Controlling Interest		(1.60)	(1.15)
Total Comprehensive Income Attributable to :		,/	· -7
a) Owners of the Company		29.77	1,118.38
b) Non-Controlling Interest		533.59	444.71
Earnings Per Equity share (Face Value of ₹ 1 each)	36		
Basic		1.78	28.96
Diluted		1.78	28.95
Material Accounting Policies	2		
The accompanying notes form an integral part of the Consolidated Ind AS financial sta	atements		

As per our Report attached

For and on behalf of the Board of Directors of

For Kalyaniwalla & Mistry LLP

**Chartered Accountants** 

**Godrej Industries Limited** CIN No.: L24241MH1988PLC097781

Firm Regn. No.: 104607W/ W100166

N. B. Godrej DIN: 00066195 Vishal Sharma

Jamshed K. Udwadia Partner

Executive Director & CEO (Chemicals) DIN: 00085416

M.No.:124658 Mumbai, May 17, 2024

**Clement Pinto** Chief Financial Officer Mumbai, May 17, 2024

Chairman and Managing Director

Tejal Jariwala Company Secretary Amount ₹ In Crore

# Consolidated Statement of Changes in Equity for the year ended March 31, 2024

Equity Share Capital (refer note 17)

	As at March 31	131, 2024	As at March 31	31, 2023
	No. of Shares	Amount	No. of Shares	Amount
		₹ In Crore		₹ In Crore
ance at the beginning of the year	336,638,257	33.66	336,584,313	33.66
inges in equity share capital during the year*	52,484	00:0	53,944	0.00
Source of the source of the source of	111 000 000	7300	720 000 000	22.00

<sup>\*</sup> Amount less than ₹ 0.01 crore.

Other Equity (refer note 18)

(1,054.96) 6,316.56 14,267.18 Total (57.26) (1.08) Total
Before Non Controlling **7,092.90** 974.78 143.59 7,950.62 (997.70) Cash flow Foreign Operations
Hedge - Foreign Currency
Reserve Translation 103.92 (0.42)250.81 Items of Other Comprehensive Income 0.00 (1.87) Gain on sale of subsidiary without losing control 180.67 180.67 Debenture Redemption Reserve Employee Stock Grant Outstanding 6.45) 9.64 (1.55)10.15 9.34 Capital
Reserve on account of 17.64 (6.39)Capital Reserve 0.00 28.81 925.14 Capital Redemption Reserve 31.46 31.46 General Reserve 106.09 1.05 Retained Non Earnings Controlling Interest 2,097.05 (1,009.34) 4,295.33 (4.09) (7.60) Other Competensive Income (net of tax)
Advance share of profit relating to NCI
Transfer from Employees Slock Option Grant
Share based asymments to employees
Adjustment for IND AS Put option Liability
Divident Daid
Additions during the year
Transfer to Special Reserve
Adjustment anising on acquisition / Deletion and Non
Controlling Interest:
Balance as at March 31, 2023 Balance as at April 01 ,2022 Particulars

Amount ₹ In Crore

						Other Equity	Equity					Items of Oth	Items of Other Comprehensive Income	Total Before Non (	Non Controlling	Total
Particulars	Retained Earnings	Retained Non Earnings Controlling Interest Reserve	General Reserve	Capital Redemption Reserve	Security Premium	Capital Reserve	Capital Reserve on account of Amalgamation	Special Reserve	Employee Stock Grant Outstanding	Debenture Redemption Reserve	Gain on sale of subsidiary without losing control	Cash flow Hedge Reserve	Foreign Operations - Foreign Currency Translation Differences	Controlling Interest	Interest	
Balance as at April 01, 2023	4.295.33	2,097.05	106.09	31.46	925.14	28.81	17.64	9.34	10.15		180.67	(1.87)	250.81	7.950.62	6.316.56	14,267.18
Profit for the year	29.97													29.97	535.19	595.16
Other Comprehensive Income (net of tax)	(1.22)											2.12	(31.10)	(30.20)	(1.60)	(31.80)
Transfer from Employee Stock Option Grant		2.58			2.37				(7.95)						0.0	0.09
Share based payments to employees	•								10.85					10.85		10.85
Adjustment for IND AS Put option Liability	(3.23)										•			(3.23)		(3.23)
Dividend paid	(64.12)													(64.12)	(1.06)	(65.18)
Additions during the year	1.08	949.48											(0.52)	920.04		950.04
Transfer to Special Reserve	(16.02)							16.02								
Transfer of debenture redemption reserve	(9.30)									06.6						
On Amalgamation (refer note 54 - II (c) and III (c))															313.08	313.08
Adjustment arising on acquisition / Deletion and Non Controlling Interest	74.90	(976.33)						(0.96)	(0.81)	(3.48)		(0.14)	0.53	(906.28)	(44.52)	(950.80)
Balance as at March 31, 2024	4,336.78	2,075.78	106.09	31.46	927.51	28.81	17.64	24.40	12.24	6.42	180.67	0.12	219.72	7,967.64	7,117.75	15,085.39

Refer Note 18 for Nature and Purpose of Reserves. The accompanying notes form an integral part of the Consolidated Ind AS financial statements

As per our Report attached

For Kalyaniwalla & Mistry LLP

Chartered Accountants Firm Regn. No.: 104607W/ W100166

Jamshed K. Udwadia

M.No. :124658 Mumbai, May 17, 2024

Mumbai, May 17, 2024 Chief Financial Officer Clement Pinto

Executive Director & CEO (Chemicals) DIN: 00085416 Vishal Sharma

Chairman and Managing Director

Godrej Industries Limited CIN No.: L24241MH1988PLC097781

For and on behalf of the Board of Directors of

Company Secretary Tejal Jariwala

<sup>&#</sup>x27; Amount less than ₹ 0.01 crore.

# Consolidated Cash Flow Statement for the year ended March 31, 2024

	Particulars	Year ended	Amount ₹ in Crore  Year ended
	Out Flore France Country Add With	March 31, 2024	March 31, 2023
Α.	Cash Flow From Operating Activities:  Profit Before Tax	964.44	1 600 60
	Adjustments for:	904.44	1,680.58
	Depreciation and Amortisation	370.75	304.52
	Unrealised Foreign Exchange revaluation	33.15	11.60
	(Profit) on Sale of Investments (net)	(138.01)	(151.89)
	Loss / (Profit) on Sale, Write off and Provision of Property Plant and Equipment (net)	5.64	(68.94)
	Grant amortisation	(1.48)	(1.25)
	Financial Assets Written off	20.83	47.39
	Interest Income	(619.07)	(635.58)
	Interest & Finance Charges	1,349.51	941.61
	Employee Stock Grant Scheme	10.96	9.65
	(Loss) on Investment measured at Fair value through Profit and Loss	(58.91)	(20.96)
	Bad Debts written off	27.87	34.91
	Write down of inventories	(30.71)	10.31
	Share of profit of Equity accounted investees (net of tax)	53.28	(395.47)
	Provision for Doubtful Debts and other financial assets (net)	33.63	18.37
	Liabilities no longer required written back	(42.45)	(3.50)
	Fair value gain upon acquisition of control	(497.07)	
	Change in fair value of Biological Assets	(7.06)	(3.05)
	Dividend Income	(0.21)	(0.18)
	Gain on Lease modification	(0.42)	(0.07)
	Lease rent from investment property	(4.31)	(1.26)
	Operating Profit Before Working Capital Changes	1,470.36	1,776.80
	Adjustments for :		
	Increase in Non-financial Liabilities	4,901.14	1,001.02
	Increase in Financial Liabilities	50.29	339.88
	(Increase) in Inventories	(4,890.93)	(3,836.59)
	(Increase) in Biological assets other than bearer plants	(2.61)	(27.77)
	(Increase) in Non-financial Assets	(698.02)	(143.35)
	(Increase) in Financial Assets	(4,665.05)	(3,227.11)
	Cash (used in) Operations  Direct Taxes Paid (net of refunds)	<b>(3,834.82)</b> (449.30)	<b>(4,117.12)</b> (292.26)
	Net Cash (used in) Operating Activities	(4,284.12)	(4,409.38)
В.	Cash Flow from Investing Activities:	(4,204.12)	(4,403.30)
ь.	Purchase of Property, Plant and Equipment	(1 107 40)	(927.69)
	Proceeds from Sale of Property, Plant and Equipment	(1,197.49)	(827.68)
	Withdrawal / (Investment) in joint ventures and associate (net)	65.11	86.69 (413.75)
	Payment / Acquisition of Non Controlling interest	(65.89)	(413.73)
	(Purchase)/Proceeds of Investment (net)	(1,181.04)	2,117.66
	Acquisition of Subsidiaries (refer note 54)*	(109.47)	0.00
	Loan (given to) / refunded by joint ventures, others (net)	(616.95)	536.08
	Investment in debentures of joint ventures	0.37	(17.16)
	Interest Received	290.04	285.14
	Dividend Received	48.25	7.02
	Lease rent from investment property	4.31	1.26
	Net Cash(used in) / generated from Investing Activities	(2,752.01)	1,775.26
C.	Cash Flow from Financing Activities:	( ) (	,
	Proceeds from issue of Equity shares *	0.01	0.00
	Transactions with non-controlling interests	47.42	(270.85)
	Proceeds from Non Current Borrowings	6,721.06	4,067.83
	Repayment of Non Current Borrowings	(1,898.90)	(1,996.36)
	Payment of lease liabilities	(66.81)	(47.67)
	Proceeds from / (Repayment of) Current Borrowings (net)	4,556.85	2,995.44
	Interest & Finance Charges Paid	(2,075.86)	(1,147.74)
	Dividend Paid	(65.11)	(65.81)
	Payment of unclaimed fixed deposits	(0.03)	(0.22)
	Net Cash generated from Financing Activities	7,218.63	3,534.62
	Net Increase in Cash and Cash Equivalents	182.50	900.50
	Cash and Cash Equivalents (Opening Balance)	1,576.96	600.37
	Acquisition of Cash pursuant to acquisition of subsidiaries (refer note 54)	105.40	75.86
			0.00
	Effect of exchange rate fluctuations on cash held  Cash and Cash Equivalents (Closing Balance)	0.14 <b>1,865.00</b>	0.23 <b>1,576.9</b> 6

<sup>\*</sup>Amount less than ₹ 0.01 crore

# Consolidated Cash Flow Statement for the year ended March 31, 2024

#### Notes:

1 The Cash Flow Statement has been prepared under the indirect method as set out in Indian Accounting Standard (Ind AS 7) Statement of Cash Flows.

#### 2 Cash and Cash Equivalents

		Amount ₹ in Crore
Particulars	As at	As at
	March 31, 2024	March 31, 2023
Balances with Banks		
Current Accounts	1,213.30	505.39
Deposits having maturity less than 3 months	585.30	571.61
Certificate of Deposits having maturity less than 3 months	24.99	469.66
Cheques, Drafts on Hand	52.43	27.09
Cash on Hand	2.79	3.21
Cash and Cash Equivalents	1,878.81	1,576.96
Bank Overdraft repayable on Demand	(13.81)	-
Cash and Cash Equivalents	1,865.00	1,576.96

#### 3 Effect of acquisition of control in Joint Venture on the financial position of the Group

		Amount ₹ in Crore
Particulars	Year ended	Year ended
	March 31, 2024	March 31, 2023
Property, plant and equipment	28.94	1.65
Capital Work-in-Progress	0.24	-
Intangible assets	0.07	0.02
Non-current financial assets	27.12	9.06
Deferred tax liabilities (Net)	39.70	(0.63)
Income tax assets (Net)	9.89	6.70
Inventories	5,465.62	1,234.75
Current financial assets	254.24	172.32
Cash and cash equivalents	105.40	75.86
Current non-financial assets	146.41	48.67
Provisions	(1.39)	(0.39)
Current financial liabilities	(2,802.82)	(1,208.61)
Current non-financial liabilities	(2,060.50)	(254.67)
Current tax liabilities	-	(0.60)
Assets net of liabilities	1,212.93	84.13
Consideration paid, satisfied in cash	109.47	29.04
Cash and cash equivalents acquired	105.40	75.86
Net cash Outflow / (Inflows)	4.07	(46.82)

4	Reconciliation of liabilities arising from financing activities					Amount ₹ in Crore
	Particulars	As at	Cash Flow	Non Cash	Changes	
		April 01, 2023	_	Business	Fair value/	As at
				combination	Classification	March 31,
					Changes	2024
	Non Current Borrowings (includes Current maturities of Long	9,462.11	4,822.16	-	(900.81)	13,383.46
	term Debt )					
	Current Borrowings	9,986.44	4,556.85	-	880.72	15,424.01
	Total Borrowings	19,448.55	9,379.02	-	(20.09)	28,807.47

The accompanying notes form an integral part of Consolidated financial statements

As per our Report attached

For Kalyaniwalla & Mistry LLP

Chartered Accountants

Firm Regn. No. : 104607W/ W100166

Jamshed K. Udwadia Partner M.No. :124658 Mumbai, May 17, 2024 For and on behalf of the Board of Directors of

Godrej Industries Limited CIN No.: L24241MH1988PLC097781

N. B. Godrej

Chairman and Managing Director

DIN: 00066195

Clement Pinto Chief Financial Officer Mumbai, May 17, 2024 Vishal Sharma

Executive Director & CEO (Chemicals)

DIN: 00085416

Tejal Jariwala Company Secretary

#### Note 1

#### 1.1 Group Overview

Godrej Industries Limited ("the Company") including its Subsidiaries, and interests in Joint Ventures, Associates and Limited Liability Partnerships (collectively referred to as "the Group"), is engaged in the business of Chemicals, Agri Inputs, Estate and Property Development, Hospitality, Vegetable Oil, Finance and Investments, Dairy, Animal Feeds, and other related activities. The Company is domiciled and incorporated in the Republic of India with its registered address situated at Godrej One, Pirojshanagar, Vikhroli (East), Mumbai - 400079 and is listed on BSE Limited and The National Stock Exchange of India Limited (NSE).

#### 1.2 Basis of preparation

The Consolidated Ind-AS Financial Statements of the Group have been prepared on an accrual basis to comply in all material aspects with the Indian Accounting Standards (hereinafter referred to as the 'Ind AS') as notified by Ministry of Corporate Affairs pursuant to section 133 of the Companies Act, 2013 read with the Companies (Indian Accounting Standards) Rules, 2015 as amended from time to time and other provisions of the Act. The Consolidated Ind-AS Financial Statements have been prepared on a historical cost basis except for the following:

- certain financial assets and liabilities (including derivative instruments) that are measured at fair value (refer accounting policy regarding financial instruments).
- asset held for sale and biological assets measured at fair value less cost to sell;
- defined benefit plans- plan assets measured at fair value less present value of defined benefit obligation; and
- share based payments measured at fair value.

The Consolidated Ind-AS Financial Statements have been prepared on a going concern basis. The accounting policies are applied consistently to all the periods presented in the Consolidated Ind-AS Financial Statements.

All assets and liabilities have been classified as current or non-current as per the normal operating cycle of each entity in the Group and other criteria as set out in Division II of Schedule III to the Companies Act, 2013. Based on the nature of products and the time between acquisition of assets for processing and their realisation in cash and cash equivalents, the Group has ascertained its operating cycle as 12 months for the purpose of current or non-current classification of assets and liabilities except for under construction real estate projects.

The normal operating cycle in respect of operations relating to under construction real estate projects depends on signing of agreement, size of the project, phasing of the project, type of development, project complexities, approvals needed & realization of project into cash & cash equivalents and range from 3 to 7 years. Accordingly, project related assets & liabilities have been classified into current & non-current based on operating cycle of respective projects.

The Consolidated Ind-AS Financial Statements of the Group for the year ended March 31, 2024 were approved for issue in accordance with the resolution of the Board of Directors on May 17, 2024.

#### 1.3 Functional and presentation currency

The Consolidated Ind-AS Financial Statements are presented in Indian rupees, which is the Group's functional currency. All financial information presented in Indian rupees have been rounded to the nearest crore, unless otherwise indicated.

#### 1.4 Key estimates and assumptions

The preparation of Consolidated Ind-AS Financial Statements requires Management to make judgments, estimates and assumptions in the application of accounting policies that affect the reported amounts of assets, liabilities, income and expenses. Actual results may differ from these estimates. Continuous evaluation is done on the estimation and judgments based on historical experience and other factors, including expectations of future events that are believed to be reasonable.

Information about critical judgments in applying accounting policies that have the most significant effect on the carrying amounts of assets and liabilities, are as follows:

a. Evaluation of satisfaction of performance obligation at a point in time for the purpose of revenue recognition

Determination of revenue under the satisfaction of performance obligations at a point in time necessarily involves making estimates, some of which are of a technical nature, concerning, where relevant, the percentages of completion,

#### Note 1

costs to completion, the expected revenues from the project or activity and the foreseeable losses to completion. Estimates of project income, as well as project costs, are reviewed periodically. The effect of changes, if any, to estimates is recognised in the Consolidated Ind-AS Financial Statements for the period in which such changes are determined.

- b. Determination of the estimated useful lives of property plant and equipments and intangible assets and the assessment as to which components of the cost may be capitalized (Refer note 2.1).
- Impairment of Property, Plant and Equipment, Financial assets (Refer note 2.6) and Other Non-Financial Assets (Refer note 9 and 16)
- d. Recognition and measurement of defined benefit obligations (Refer note 46)
- e. Recognition of deferred tax assets (Refer note 2.26, 44 IV)
- f. Recognition of deferred tax assets (Refer note 2.26, 44 IV)
- g. Fair valuation of employee share options (Refer note 46)
- h. Recognition and measurement of other provisions (Refer note 21 and 28)
- i. Rebate and Sales Incentives (Refer note 2.18)
- j. Fair value of financial instruments (Refer note 49)
- k. Provisions and Contingent Liabilities (Refer note 2.17 and 37)
- I. Evaluation of Control (Refer note 40)
- m. Leases (Refer note 45)

#### 1.5 Standards issued but not yet effective

Ministry of Corporate Affairs ("MCA") notifies new standards or amendments to the existing standards under Companies (Indian Accounting Standards) Rules as issued from time to time. For the year ended March 31, 2024, MCA has not notified any new standards or amendments to the existing standards applicable to the Group.

#### 1.6 Material accounting policy information

The Group adopted Disclosure of Accounting Policies (Amendments to Ind AS 1) from 1 April 2023. Although the amendments did not result in any changes in the accounting policies themselves, they impacted the accounting policy information disclosed in the Consolidated Ind-AS Financial Statements. The amendments require the disclosure of 'material' rather than 'significant' accounting policies. The amendments also provide guidance on the application of materiality to disclosure of accounting policies, assisting entities to provide useful, entity-specific accounting policy information that users need to understand other information in the Consolidated Ind-AS Financial Statements.

#### 1.7 Measurement of fair values

The Group's accounting policies and disclosures require the measurement of fair values for financial instruments.

The Group has an established control framework with respect to the measurement of fair values. The management regularly reviews significant unobservable inputs and valuation adjustments. If third party information, such as broker quotes or pricing services, is used to measure fair values, then the management assesses the evidence obtained from the third parties to support the conclusion that such valuations meet the requirements of Ind AS, including the level in the fair value hierarchy in which such valuations should be classified.

When measuring the fair value of a financial asset or a financial liability, the Group uses observable market data as far as possible. Fair values are categorised into different levels in a fair value hierarchy based on the inputs used in the valuation techniques as follows.

- Level 1: quoted prices (unadjusted) in active markets for identical assets or liabilities.
- Level 2: inputs other than quoted prices included in Level 1 that are observable for the asset or liability, either directly (i.e. as prices) or indirectly (i.e. derived from prices).

#### Note 1

Level 3: inputs for the asset or liability that are not based on observable market data (unobservable inputs).

If the inputs used to measure the fair value of an asset or a liability fall into different levels of the fair value hierarchy, then the fair value measurement is categorised in its entirety in the same level of the fair value hierarchy as the lowest level input that is significant to the entire measurement.

The Group recognises transfers between levels of the fair value hierarchy at the end of the reporting period during which the change has occurred.

#### 1.8 Basis of Consolidation

#### (i) Subsidiaries

Subsidiaries are all entities (including special purpose entities) that are controlled by the Company. Control exists when the Group is exposed to, or has the ability to affect those returns through power over the entity. In assessing control, potential voting rights are considered only if the rights are substantive. The financial statements of subsidiaries are included in these Consolidated Ind-AS Financial Statements from the date that control commences until the date that control ceases.

The Consolidated Ind-AS Financial Statements have been prepared using uniform accounting policies for like transactions and other events in similar circumstances. The accounting policies adopted in the preparation of the Consolidated Ind-AS Financial Statements are consistent with those of previous year. The financial statements of the Company and its subsidiaries have been combined on a line-by-line basis by adding together the values of like items of assets, liabilities, income and expenses, after eliminating intra-group balances, intra-group transactions and the unrealised profits/ losses, unless cost/revenue cannot be recovered.

The excess of cost to the Group of its investment in subsidiaries, on the acquisition dates over and above the Group's share of equity in the subsidiaries, is recognised as 'Goodwill on Consolidation' being an asset in the Consolidated Ind-AS Financial Statements. The said Goodwill is not amortised, however, it is tested for impairment at each Balance Sheet date and the impairment loss, if any, is provided for. Where the share of equity in subsidiaries as on the date of investment is in excess of cost of investments of the Group, it is recognised as 'Capital Reserve' and shown under the head 'Reserves and Surplus' in the Consolidated Ind-AS Financial Statements.

Non-controlling interests in the net assets of consolidated subsidiaries is identified and presented in the consolidated Balance Sheet separately within equity.

Non-controlling interests in the net assets of consolidated subsidiaries consists of:

- (a) The amount of equity attributable to non-controlling interests at the date on which investment in a subsidiary is made; and
- (b) The non-controlling interests share of movements in equity since the date parent subsidiary relationship came into existence.

The profit and other comprehensive income attributable to non-controlling interests of subsidiaries are shown separately in the Statement of Profit and Loss and Statement of Changes in Equity.

Upon loss of control, the Group derecognises the assets and liabilities of the subsidiary, any non- controlling interests and the other components of equity related to the subsidiary. Any surplus or deficit arising on the loss of control is recognised in the consolidated statement of Profit & Loss. If the Group retains any interest in the previous subsidiary, then such interest is measured at fair value at the date that control is lost and the differential is recognised in Statement of Profit or Loss. Subsequently, it is accounted for as an equity-accounted investee depending on the level of influence retained.

#### (ii) Associates and joint ventures (equity accounted investees)

Associates are those entities over which the Group has significant influence. Significant influence is the power to participate in the financial and operating policy decisions of the entities but is not control or joint control of those policies.

Joint arrangements are those arrangements over which the Group has joint control, established by contractual agreement and requiring unanimous consent for strategic financial and operating decisions. Investments in associates

#### Note 1

and joint ventures entities are accounted for using the equity method (equity accounted investees) and are initially recognised at cost. The carrying value of the Group's investment includes goodwill identified on acquisition, net of any accumulated impairment losses. The Group does not consolidate entities where the non-controlling interest ("NCI") holders have certain significant participating rights that provide for effective involvement in significant decisions in the ordinary course of business of such entities. Investments in such entities are accounted by the equity method of accounting. When the Group's share of losses exceeds its interest in an equity accounted investee, the carrying amount of that interest (including any long-term investments) is reduced to zero and the recognition of further losses is discontinued except to the extent that the Group has an obligation or has made payments on behalf of the investee. If the associate or joint venture subsequently reports profits, the entity resumes recognising its share of those profits only after its share of the profits equals the share of losses not recognised.

After application of the equity method, the Group determines whether it is necessary to recognise an impairment loss on its investment in its associate or joint venture. At each reporting date, the Group determines whether there is objective evidence that the investment in the associate or joint venture is impaired. If there is such evidence, the Group calculates the amount of impairment as the difference between the recoverable amount of the associate or joint venture and its carrying value, and then recognises the loss as part of 'Share of profit of an associate and a joint venture' in the statement of profit or loss.

#### (iii) Acquisition of non-controlling interests

Acquisition of some or all of the non-controlling interest ("NCI") is accounted for as a transaction with equity holders in their capacity as equity holders. Consequently, the difference arising between the fair value of the purchase consideration paid and the carrying value of the NCI is recorded as an adjustment to Statement of changes in equity that is attributable to the parent company. The associated cash flows are classified as financing activities. No goodwill is recognised as a result of such transactions.

#### (iv) Transactions eliminated on consolidation

Intra-group balances and transactions, and any unrealised income and expenses arising from intra-group transactions, are eliminated in full while preparing these Consolidated Ind-AS Financial Statements. Unrealised gains or losses arising from transactions with equity accounted investees are eliminated against the investment to the extent of the Group's interest in the investee.

#### 1.9 Business Combinations

Business combinations are accounted for using the acquisition accounting method as at the date of the acquisition, which is the date at which control is transferred to the Group. The consideration transferred in the acquisition and the identifiable assets acquired and liabilities assumed are recognised at fair values on their acquisition date. Goodwill is initially measured at cost, being the excess of the aggregate of the consideration transferred and the amount recognised for non-controlling interests, and any previous interest held, over the net identifiable assets acquired and liabilities assumed. The Group recognises any non-controlling interest in the acquired entity on an acquisition-by-acquisition basis either at fair value or at the non-controlling interest's proportionate share of the acquired entity's net identifiable assets. Consideration transferred does not include amounts related to settlement of pre-existing relationships. Such amounts are recognised in the Statement of Profit and Loss.

Transaction costs are expensed as incurred, other than those incurred in relation to the issue of debt or equity securities. Any contingent consideration payable is measured at fair value at the acquisition date. Subsequent changes in the fair value of contingent consideration are recognised in the Statement of Profit and Loss.

Business combinations arising from transfer of interests in entities that are under common control are accounted for based on pooling of interests method where the assets and liabilities of the acquiree are recorded at their existing carrying values. The identity of reserves of the acquiree is preserved and the difference between consideration and the face value of the share capital of the acquiree is transferred to capital reserve, which is shown separately from other capital reserves.

#### **Note 2: Material Accounting policies**

#### 2.1 Property, Plant and Equipment (PPE)

#### (i) Recognition and measurement

Property, plant and equipment are measured at Original cost net of tax / duty credit availed less accumulated depreciation and accumulated impairment losses, if any. Historical cost includes expenditure that is directly attributable to the acquisition of the items.

Advances paid towards the acquisition of PPE outstanding at each reporting date are classified as capital advances under Other Non-Current Assets and Property, plant and equipment which are not ready for intended use as on the date of Balance Sheet are disclosed as "Capital work-in-progress".

If significant parts of an item of property, plant and equipment have different useful lives, then they are accounted for as separate items (major components) of property, plant and equipment.

Property, Plant and Equipment are de-recognised from Consolidated Ind-AS Financial Statements on disposal and gains or losses arising from disposal are recognised in the consolidated Statement of Profit and Loss in the year of occurrence.

#### (ii) Subsequent expenditure

Subsequent costs are included in the asset's carrying amount or recognised as a separate asset, as appropriate, only when it is probable that future economic benefits associated with the item will flow to the Group and the cost of the item can be measured reliably. All other repairs and maintenance are charged to the Consolidated Statement of Profit and Loss during the period in which they are incurred.

When significant parts of Property, Plant and equipments are required to be replaced, the Group derecognises the replaced part and recognises the new part with its own associated useful life and it is depreciated accordingly.

#### (iii) Depreciation

Depreciation is provided, under the Straight Line Method, pro rata to the period of use, based on useful lives specified in Schedule II to the Companies Act, 2013 except where the Group, based on technical evaluation, the condition of the plants, regular maintenance schedule, material of construction and past experience, has considered useful life of the following items of PPE different from that prescribed in Schedule II to the Act.

Category	: Useful life
Plant and Equipments	: 7.5 to 30 years
Vehicles	: 3 to 13 years
Computer Hardware	: Depreciated over the estimated useful life of 4 years
Leasehold improvements	: Lower of the useful life or Lease period

Depreciation on Property, Plant and Equipment of Subsidiaries engaged in the business of Property development has been provided as per the written down value method based on the useful lives specified in Schedule II to the Companies Act, 2013.

Assets costing less than INR 5,000 are depreciated at 100% in the year of acquisition.

The estimated useful lives, residual values and depreciation method are reviewed at the end of each reporting period, with the effect of any changes in estimate accounted for on a prospective basis.

#### 2.2 Investment Property

#### (i) Recognition and measurement

Investment Property comprise of Freehold Land and Building.

Investment properties are measured initially at cost, including transaction costs. Subsequent to initial recognition, investment properties are stated at cost less accumulated depreciation and accumulated impairment loss, if any.

#### Note 2: Material Accounting policies (Continued)

Though the Group measures investment property using cost based measurement, the fair value of investment property is disclosed in the notes. Fair values are determined based on an annual evaluation performed by an accredited external independent valuer.

Investment properties are derecognised either when they have been disposed of or when they are permanently withdrawn from use and no future economic benefit is expected from their disposal. The difference between the net disposal proceeds and the carrying amount of the asset is recognised in the Consolidated Statement of Profit and Loss in the period of derecognition.

#### (ii) Depreciation

Depreciation on Buildings classified as Investment Property is provided, under the Straight Line Method, pro rata to the period of use, based on useful lives specified in Schedule II to the Companies Act, 2013.

#### 2.3. Intangible Assets

#### (i) Recognition and measurement

Intangible assets are recognised when it is probable that future economic benefits that are attributable to assets will flow to the Group and the cost of the assets can be measured reliably.

Intangible assets are initially measured at cost and are subsequently measured at cost less accumulated amortization (other than goodwill and indefinite life intangibles) and any accumulated impairment losses.

Gain or loss arising from derecognition of an intangible asset is recognised in the Consolidated Statement of Profit and Loss.

#### (ii) Amortisation

Intangible assets are amortised over their estimated useful life on Straight Line Method. The useful life of intangible assets are assessed as either finite or indefinite. The amortisation period and the amortisation method for an intangible asset with finite useful life are reviewed at the end of each reporting period. Changes in the expected useful life or expected pattern of consumption of future economic benefits embodied in the asset are considered to modify the amortisation period or method, as appropriate, and are treated as changes in accounting estimates. Indefinite life intangibles are not amortised but are tested for impairment annually and whenever there is an indication that the intangible asset may be impaired.

Intangible assets are amortised as follows

Trademark	: 10 to 20 years
Product Registration	: 6 years
Non Compete Right	: Amortised over the period of the agreement
Computer Software	: 3 to 10 years

Intangible assets with indefinite useful life are not amortised but are tested for impairment annually and whenever there is an indication that the intangible asset may be impaired. An intangible asset that is not being amortised shall be reviewed each period to determine whether events and circumstances continue to support an indefinite useful life assessment for that asset.

#### 2.4 Research and Development Expenditure

Revenue expenditure on Research & Development is charged to the Consolidated Statement of Profit and Loss of the year in which it is incurred. Capital expenditure incurred during the year on Research & Development is included under additions to Property, Plant and Equipment and is depreciated on the same basis as other Property, Plant and Equipment.

#### 2.5 Biological Assets

Biological assets are measured at fair value less costs to sell, with any change therein recognised in the Consolidated Statement of Profit or Loss.

#### **Note 2: Material Accounting policies (Continued)**

#### 2.6 Impairment of non-financial assets

The carrying values of assets / cash generating units at each balance sheet date are reviewed for impairment if any indication of impairment exists.

If the carrying amount of the assets exceed the estimated recoverable amount, impairment is recognised for such excess amount. The impairment loss is recognised as an expense in the Consolidated Statement of Profit and Loss, unless the asset is carried at revalued amount, in which case any impairment loss of the revalued asset is treated as a revaluation decrease to the extent a revaluation reserve is available for that asset.

Goodwill on business combinations and indefinite life intangibles are included in intangible assets. These are not amortised but are tested for impairment annually or more frequently if events or changes in circumstances indicate that they might be impaired. The recoverable amount is the greater of the net selling price and their value in use. Value in use is arrived at by discounting the future cash flows to their present value based on an appropriate discount factor.

When there is indication that an impairment loss recognised for an asset (other than a revalued asset) in earlier accounting periods which no longer exists or may have decreased, such reversal of impairment loss is recognised in the Consolidated Statement of Profit and Loss only, to the extent the amount was previously charged to the Consolidated Statement of Profit and Loss. In case of revalued assets, such reversal is not recognised. An impairment loss recognised for goodwill shall not be reversed in a subsequent period.

#### 2.7 Inventories

Inventories are measured at the lower of cost and net realisable value. The cost of inventories is determined using the weighted average method. In the case of manufactured inventories and work in progress, cost includes an appropriate share of production overheads based on normal operating capacity.

Slow and non-moving material, obsolescence, defective inventories are duly provided for and valued at lower of cost and net realizable value. Goods and materials in transit are valued at actual cost incurred upto the date of balance sheet. Materials and supplies held for use in the production of inventories are not written down if the finished products in which they will be used are expected to be sold at or above cost.

Land development project in progress includes cost of land, development management fees, construction cost, allocated interest and expenses attributable to the construction of the project undertaken by the Group.

If payment for inventory is deferred beyond normal credit terms, then cost is determined by discounting the future cash flows at an interest rate determined with reference to market rates. The difference between the total cost and the deemed cost is recognised as interest expense over the period of financing under the effective interest method.

Inventories comprising of completed flats and construction Work-in-Progress are valued at lower of cost or net realizable value.

Construction Work in Progress includes cost of land, premium for development rights, construction costs, allocated interest and expenses incidental to the projects undertaken by the Group.

#### 2.8 Cash and Cash equivalents

Cash and cash equivalents in the balance sheet comprise cash on hand, bank balances and short-term deposits with an original maturity of three months or less, which are subject to an insignificant risk of changes in value.

For the purpose of the Consolidated Statement of cash flows, cash and cash equivalents consist of cash and short-term deposits, as defined above, net of outstanding bank overdrafts as they are considered an integral part of the Group's cash management.

#### 2.9 Grants and Subsidies

Grants are recognised when there is reasonable assurance that the grant will be received and all attached conditions will be complied with.

When the grant relates to an asset, the cost of the asset is shown at gross value and grant thereon is treated as a deferred grant which is recognised as income in the Consolidated Statement of Profit and Loss over the period and in proportion in which depreciation is charged.

#### Note 2: Material Accounting policies (Continued)

Revenue grants are recognised in the Consolidated Statement of Profit and Loss in the same period as the related cost which they are intended to compensate are accounted for.

#### 2.10 Assets held for Sale

Non-current assets or disposal groups comprising of assets and liabilities are classified as 'held for sale' when all of the following criteria's are met: (i) decision has been made to sell. (ii) the assets are available for immediate sale in its present condition. (iii) the assets are being actively marketed and (iv) sale has been agreed or is expected to be concluded within 12 months of the Balance Sheet date.

Subsequently, such non-current assets and disposal groups classified as held for sale are measured at the lower of its carrying value and fair value less costs to sell. Non-current assets held for sale are not depreciated or amortised.

#### 2.11 Financial Assets

#### (i) Initial recognition and measurement

Financial assets are recognised when the Group becomes a party to the contractual provisions of the instrument.

On initial recognition, a financial asset is recognised at fair value, in case of financial assets which are recognised at fair value through profit and loss (FVTPL), its transaction cost are recognised in the consolidated Statement of Profit and Loss. In other cases, the transaction cost are attributed to the acquisition value of the financial asset.

#### (ii) Classification and subsequent measurement

Financial assets are subsequently classified as measured at

- amortised cost
- fair value through profit and loss (FVTPL)
- fair value through other comprehensive income (FVOCI).

Financial assets are not reclassified subsequent to their recognition, except if and in the period the Group changes its business model for managing financial assets.

#### (iii) Trade Receivables and Loans:

Trade receivables are initially recognised at transaction price (as defined in Ind AS 115). Subsequently, these assets are held at amortised cost, using the effective interest rate (EIR) method net of any expected credit losses. The EIR is the rate that discounts estimated future cash income through the expected life of financial instrument.

#### (iv) Debt Instruments

Debt instruments are initially measured at amortised cost, fair value through other comprehensive income ('FVOCI') or fair value through profit or loss ('FVTPL') till derecognition on the basis of (i) the entity's business model for managing the financial assets and (ii) the contractual cash flow characteristics of the financial asset.

- (a) Measured at amortised cost: Financial assets that are held within a business model whose objective is to hold financial assets in order to collect contractual cash flows that are solely payments of principal and interest, are subsequently measured at amortised cost using the effective interest rate ('EIR') method less impairment, if any. The amortisation of EIR and loss arising from impairment, if any is recognised in the Consolidated Statement of Profit and Loss.
- (b) Measured at fair value through other comprehensive income: Financial assets that are held within a business model whose objective is achieved by both, selling financial assets and collecting contractual cash flows that are solely payments of principal and interest, are subsequently measured at fair value through other comprehensive income. Fair value movements are recognized in the other comprehensive income (OCI). Interest income measured using the EIR method and impairment losses, if any are recognised in the Consolidated Statement of Profit and Loss. On derecognition, cumulative gain or loss previously recognised in OCI is reclassified from the equity to 'other income' in the Consolidated Statement of Profit and Loss.

#### **Note 2: Material Accounting policies (Continued)**

(c) Measured at fair value through profit or loss: A financial asset not classified as either amortised cost or FVOCI, is classified as FVTPL. Such financial assets are measured at fair value with all changes in fair value, including interest income and dividend income if any, recognised as 'other income' in the Consolidated Statement of Profit and Loss.

#### (v) Equity Instruments

All investments in equity instruments classified under financial assets are initially measured at fair value, the Group may, on initial recognition, irrevocably elect to measure the same either at FVOCI or FVTPL.

The Group makes such election on an instrument-by-instrument basis. Fair value changes on an equity instrument is recognised as other income in the Consolidated Statement of Profit and Loss unless the Group has elected to measure such instrument at FVOCI. Fair value changes excluding dividends, on an equity instrument measured at FVOCI are recognized in OCI. Amounts recognised in OCI are not subsequently reclassified to the Consolidated Statement of Profit and Loss. Dividend income on the investments in equity instruments are recognised as 'other income' in the Consolidated Statement of Profit and Loss.

#### (vi) Derecognition

The Group derecognises a financial asset when the contractual rights to the cash flows from the financial asset expire, or it transfers the contractual rights to receive the cash flows from the asset.

#### (vii) Impairment of Financial Assets for other than Property Development Business

Expected credit losses are recognized for all financial assets subsequent to initial recognition other than financial assets in FVTPL category.

For financial assets other than trade receivables, as per Ind AS 109, the Group recognises 12 month expected credit losses for all originated or acquired financial assets if at the reporting date the credit risk of the financial asset has not increased significantly since its initial recognition. The expected credit losses are measured as lifetime expected credit losses if the credit risk on financial asset increases significantly since its initial recognition. The Groups trade receivables do not contain significant financing component and loss allowance on trade receivables is measured at an amount equal to life time expected losses i.e. expected cash shortfall.

The impairment losses and reversals are recognised in Consolidated Statement of Profit and Loss.

Impairment of financial assets for Property Development business

The Group applies 'simplified approach' measurement and recognition of impairment loss on the following financial assets and credit risk exposure:

- Financial assets that are debt instruments, and are measured at amortised cost e.g., loans, debt securities, deposits, and bank balance.
- Trade receivables.

The application of simplified approach does not require the Group to track changes in credit risk. Rather, it recognises impairment loss allowance based on lifetime expected credit loss at each reporting date, right from its initial recognition.

Measurement of impairment of Financial assets for Financing business

#### i) Initial recognition and measurement

All financial assets are recognised initially at fair value plus, in the case of financial assets not recorded at fair value through profit and loss, transaction costs that are attributable to the acquisition of the financial asset.

The financial assets include investments in mutual funds, trade and other receivables, loans and advances and cash and bank balances.

#### ii) Subsequent measurement

For the purpose of subsequent measurement, financial assets are classified in the following categories:

#### Note 2: Material Accounting policies (Continued)

- At amortised cost, and
- At fair value through other comprehensive income (FVOCI), and
- At fair value through profit and loss (FVTPL).

#### Debt instruments at amortised cost

A 'debt instrument' is measured at the amortised cost if both the following conditions are met:

- The asset is held within a business model whose objective is to hold the asset for collecting contractual cash flows, and
- Contractual terms of the asset give rise on specified dates to cash flows that are solely payments of principal
  and interest on the principal amount outstanding.

#### **Financial Assets at Amortised Cost**

Financial assets at amortised cost include loans receivable, and other financial assets that are held with the objective of collecting contractual cash flows. After initial measurement, such financial assets are subsequently measured at amortised cost using the effective interest rate (EIR) method. Amortised cost is calculated by taking into account any discount or premium on acquisition and fees or costs that are an integral part of the effective interest rate (EIR). The effective interest rate (EIR) amortisation is included in interest income in the statement of profit and loss.

#### Fair value through other comprehensive income (FVOCI)

Financial assets that are held for collection of contractual cash flows and for selling the financial assets, where the assets' cash flows represent solely payments of principal and interest, are measured at FVOCI. Movements in the carrying amount are taken through other comprehensive income ("OCI"), except for the recognition of impairment gains or losses, interest revenue and foreign exchange gains and losses which are recognised in the statement of profit and loss. When the financial asset is derecognised, the cumulative gain or loss previously recognised in OCI is reclassified from equity to the Statement of profit and loss and recognised in other gains/(losses) (net). Interest income from these financial assets is included in other income using the effective interest rate (EIR) method.

#### Fair value through Profit and Loss (FVTPL)

Financial assets that do not meet the criteria for amortised cost or FVOCI are measured at fair value through profit and loss ('FVTPL').

#### iii) Reclassifications

Financial assets are not reclassified subsequent to their initial recognition, except in the period in which the group changes its business model for managing financial assets.

#### iv) Impairment

The provision for credit risks, which is recognized in accordance with the expected credit loss method specified by Ind AS 109 and in accordance with uniform standards applied, encompasses all financial assets measured at amortised cost. The calculation of the provision for credit risks generally takes into account the exposure at default, the probability of default and the loss given default.

Financial assets are subject to credit risks, which are taken into account by recognising the amount of the expected loss; such allowances are recognised for both financial assets with objective evidence of impairment and non-impaired financial assets.

The general approach is used for financial assets measured at amortised cost on initial recognition. Financial assets are broken down into three stages in the general approach.

Stage 1 consists of financial assets that are being recognised for the first time or that have not demonstrated any significant increase in probability of default since initial recognition. In this stage, the model requires the calculation of an expected credit loss for the next twelve months.

#### Note 2: Material Accounting policies (Continued)

Stage 2 consists of financial assets for which there is a significant increase in credit risk. The group assumes that the credit risk on a financial asset has increased significantly if it is more than 30 days past due.

Stage 3 Financial assets demonstrating objective indications of impairment are allocated to stage 3. The Group assumes that the financial asset is credit impaired if it is more than 90 days past due.

In stage 2 and 3, an expected credit loss is calculated for the entire remaining maturity of the asset.

The group considers a financial asset to be in default when:

- the borrower is unlikely to pay its credit obligations to the group in full or in part, without recourse by the group to actions such as realizing security (if any is held): or
- the financial asset is more than 90 days past due.

Both historical information, such as average historical default probabilities for each portfolio, and forward-looking information is used to determine the measurement parameters for calculating the provision for credit risks.

Impairment arises in a number of situations, such as delayed payment over a certain period, the initiation of enforcement measures, the threat of insolvency or over indebtedness, application for or the initiation of insolvency proceedings, or the failure of restructuring measures.

Reviews are regularly carried out to ensure that the allowances are appropriate. Uncollectible loans or receivables that are already subject to a workout process and for which all collateral has been recovered and all further options for recovering the loan or receivable have been exhausted are written off directly. Any valuation allowances previously recognised are utilised. Income subsequently collected in connection with loans or receivables already written off is recognised in the statement of profit and loss.

Loans are reported in the balance sheet at the net off Expected Credit Loss (ECL) provision.

#### Measurement of ECL

The mechanics of the ECL calculations are outlined below and the key elements are, as follows:

The Probability of Default (PD) is an estimate of the likelihood of default over a given time horizon. A default may only happen at a certain time over the assessed period, if the facility has not been previously derecognised and is still in the portfolio.

The Exposure at Default (EAD) is an estimate of the exposure at a future default date, taking into account expected changes in the exposure after the reporting date of repayments of principal and interest.

The Loss Given Default (LGD) is an estimate of the loss arising in the case where a default occurs at a given time. It is based on the difference between the contractual cash flows due and those that the lender would expect to receive, including from the realisation of any collateral. It is usually expressed as a percentage of the EAD.

When estimating the ECL, the group adds a management override to account for stressed scenarios which are then reviewed on a periodic basis. This takes into account the expected inherent risk for different segments in the portfolio and the macro economic environment. The assumptions are periodically validated and modified as appropriate.

Impairment losses and releases are accounted for and disclosed separately from modification losses or gains that are accounted for as an adjustment of the financial asset's gross carrying value.

#### v) Write - offs

Financial assets are written off either partially or in their entirety when the group has no reasonable expectations of recovery. This is generally the case when the group determines that the borrower does not have assets or sources of income that could generate sufficient cash flows to repay the amounts. If the amount to be written off is greater than the accumulated loss allowance, the difference is first treated as an addition to the allowance that is then applied against the gross carrying amount. Any subsequent recoveries are credited to impairment of financial instruments in the statement of profit and loss. However, financial assets that are written off may be subject to enforcement activities to comply with the group's procedures for recovery of amounts due.

#### Note 2: Material Accounting policies (Continued)

Judgement is required by management in the estimation of the amount and timing of future cash flows when determining an impairment loss for loans and advances in new businesses. In estimating these cash flows, the group makes judgements about the borrower's financial situation compare the borrower's profile with customers having similar profile to estimate probability of default and the net realisable value of collateral, if any. These estimates are based on assumptions about a number of factors including forward looking information, and actual results may differ, resulting in future changes to the impairment allowance.

#### 2.12 Financial Liabilities

#### (i) Initial recognition and measurement

Financial liabilities are recognised when the Group becomes a party to the contractual provisions of the instrument. Financial liabilities are recognised initially at fair value, in the case of Loans and Borrowings and payables, net of directly attributable transaction costs.

#### (ii) Classification and subsequent measurement

Financial liabilities are subsequently measured at amortised cost using the EIR (Effective Interest Rate) method or are measured at fair value through profit and loss with changes in fair value being recognised in the Statement of Profit and Loss.

#### (iii) Derecognition

A financial liability is derecognised when the obligation specified in the contract is discharged, cancelled or expires. When an existing financial liability is replaced by another from the same lender on substantially different terms, or the terms of an existing liability are substantially modified, such an exchange or modification is treated as the derecognition of the original liability and recognition of a new liability. The difference in the respective carrying amounts is recognised in the Consolidated Statement of Profit and Loss.

#### 2.13 Financial guarantee contracts

Financial guarantee contracts issued by the Group are those contracts that require a payment to be made to reimburse the holder for a loss it incurs because the specified debtor fails to make a payment when due in accordance with the terms of a debt instrument. Financial guarantee contracts are recognised initially as a liability at fair value, adjusted for transaction costs that are directly attributable to the issuance of the guarantee. Subsequently, the liability is measured at the higher of the amount of loss allowance determined as per impairment requirements of Ind-AS 109 and the amount recognised less cumulative amortisation.

#### 2.14 Offsetting of financial instruments

Financial assets and financial liabilities are offset and the net amount is reported in the balance sheet if there is a currently enforceable legal right to offset the recognised amounts and there is an intention to settle on a net basis, to realise the assets and settle the liabilities simultaneously.

#### 2.15 Derivative financial instruments

The Group uses derivative financial instruments, such as forward currency contracts and interest rate swaps, to hedge its foreign currency risks and interest rate risks respectively. The Group also uses commodity futures contracts to hedge the exposure to oil price risks. Such derivative financial instruments are initially recognised at fair value on the date on which a derivative contract is entered into and are subsequently re-measured at fair value. The accounting for subsequent changes in fair value depends on whether the derivative is designated as a hedging instrument, and if so, the nature of item being hedged and the type of hedge relationship designated.

Derivatives are carried as financial assets when the fair value is positive and as financial liabilities when the fair value is negative.

#### Cash flow hedges that qualify for hedge accounting

The effective portion of changes in the fair value of derivatives that are designated and qualify as cash flow hedges is recognized in the other comprehensive income in cash flow hedging reserve within equity, limited to the cumulative change in fair value of hedged item on a present value basis from the inception of hedge. The gain or loss relating to the effective portion is recognized immediately in the Consolidated Statement of Profit and Loss.

Amounts accumulated in equity are reclassified to the Consolidated Statement of Profit and Loss in the periods when the hedged item affects profit or loss.

Note 2: Material Accounting policies (Continued)

#### 2.16 Share Capital

#### (i) Ordinary equity shares

Incremental costs directly attributable to the issue of ordinary equity shares, are recognized as a deduction from equity.

#### 2.17 Provisions and Contingent Liabilities

Provisions are recognized when the Group has a present obligation as a result of a past event; it is probable that an outflow of resources embodying economic benefits will be required to settle the obligation and when a reliable estimate of the amount of the obligation can be made. Provisions are measured at the best estimate of the expenditure required to settle the present obligation at the Balance Sheet date. The expenses relating to a provision is presented in the Consolidated Statement of Profit and Loss net of any reimbursement.

If the effect of the time value of money is material, provisions are determined by discounting the expected future cash flows specific to the liability. The unwinding of the discount is recognised as finance cost.

A provision for onerous contracts is measured at the present value of the lower of the expected cost of terminating the contract and the expected net cost of continuing with the contract. Before a provision is established, the Group recognises any impairment loss on the assets associated with that contract.

Contingent liabilities are disclosed when there is a possible obligation arising from past events, the existence of which will be confirmed only by the occurrence or non-occurrence of one or more uncertain future events not wholly within the control of the Group or a present obligation that arises from past events where it is either not probable that an outflow of resources will be required to settle the obligation or a reliable estimate of the amount cannot be made.

A contingent asset is not recognised but disclosed in the Consolidated Ind-AS Financial Statements where an inflow of economic benefit is probable.

Capital Commitments includes the amount of purchase order (net of advance) issued to parties for completion of assets. Provisions, contingent assets, contingent liabilities and commitments are reviewed at each balance sheet date.

#### 2.18 Revenue Recognition

#### Revenue from contracts with customers

Revenue from operations comprise sales of goods after the deduction of discounts, goods and service tax and estimated returns. Discounts given by the Group includes trade discounts, volume rebates and other incentives given to the customers. Accumulated experience is used to estimate the provision for discounts. Revenue is only recognized to the extent that it is highly probable a significant reversal will not occur.

As per provision of IND AS 115- 'Revenue from Contracts with Customer- ', revenue is recognised on transfer of control of goods or services to a customer at an amount that reflects the consideration to which the Company is expected to be entitled to in exchange for those goods or services. Revenue towards satisfaction of a performance obligation is measured at the amount of transaction price (net of variable consideration) allocated to that performance obligation. The transaction price of goods sold, and services rendered is net of variable consideration on account of discounts offered by the Company as part of the contractual obligation. Revenue (net of variable consideration) is recognised only to the extent that it is highly probable that the amount will not be subject to significant uncertainty regarding the amount of consideration that will be derived from the sale of goods. The performance obligation in case of sale of goods is satisfied at a point in time i.e., when the material is shipped to the customer or on delivery to the customer, as may be specified in the contract.

Sales are recognised when goods are supplied and control over the goods sold is transferred to the buyer which is on dispatch / delivery as per the terms of contracts. Sales are net of returns, trade discounts, rebates and sales taxes / Goods and Service Tax (GST).

Income from processing operations is recognised on completion of production / dispatch of the goods, as per the terms of contract.

#### Note 2: Material Accounting policies (Continued)

#### Other Operating revenues

Rental Income arising from operating leases on investment properties is accounted for on a straight line basis over the lease term and is included in revenue in the Consolidated Statement of Profit and Loss due to its operating nature.

Dividend income, including share of profit in LLP, is recognised when the right to receive the same is established, it is probable that the economic benefits associated with the dividend will flow to the Group, and the amount of dividend can be measured reliably.

Export Incentives are accrued when there is reasonable assurance that they will be received and the Group will comply with the conditions associated with such incentives.

#### Other Income

Income on assets given on operating lease is recognised on a straight line basis over the lease term in the Consolidated Statement of Profit and Loss.

For all financial instruments measured at amortised cost, interest income is recorded using the effective interest rate (EIR), which is the rate that discounts the estimated future cash payments or receipts through the expected life of the financial instruments or a shorter period, where appropriate, to the net carrying amount of the financial assets. Interest income is included in other income in the Consolidated Statement of Profit and Loss.

#### 2.19 Revenue Recognition for Property Development and Hospitality

The Group also derives revenues from sale of properties comprising of both commercial and residential units, sale of plotted and other lands and Sale of development management services and hospitality services.

The Group recognises revenue when it determines the satisfaction of performance obligations at a point in time. Revenue is recognised upon transfer of control of promised products to customer in an amount that reflects the consideration which the Group expects to receive in exchange for those products.

In arrangements for sale of units the Group has applied the guidance in IND AS 115, on "Revenue from contract with customer", by applying the revenue recognition criteria for each distinct performance obligation. The arrangements with customers generally meet the criteria for considering sale of units as distinct performance obligations. For allocating the transaction price, the Group has measured the revenue in respect of each performance obligation of a contract at its relative standalone selling price. The price that is regularly charged for an item when sold separately is the best evidence of its standalone selling price. The transaction price is also adjusted for the effects of the time value of money if the contract includes a significant financing component. Any consideration payable to the customer is adjusted to the transaction price, unless it is a payment for a distinct product or service from the customer.

Contract assets are recognised when there is excess of revenue earned over billings on contracts. Contract assets are classified as unbilled receivables (only act of invoicing is pending) when there is unconditional right to receive cash, and only passage of time is required, as per contractual terms.

Contract Liability is recognised when there is billing in excess of revenue and advance received from customers.

The Group enters into Development and Project Management agreements with land-owners. Accounting for income from such projects, measured at transaction price, is done on an accrual basis as per the terms of the agreement.

The Group receives maintenance amount from the customers and utilises the same towards the maintenance of the respective projects. Revenue is recognised to the extent of standard maintenance expenses incurred by the Group towards maintenance of respective projects. Balance amount of maintenance expenses to be incurred is reflected as liability under the head other current non-financial liabilities.

Income From Operations Rooms, Food and Beverage & Banquets: Revenue is recognised at the transaction price that is allocated to the performance obligation. Revenue includes room revenue, food and beverage sale and banquet services which is recognised once the rooms are occupied, food and beverages are sold and banquet services have been provided as per the contract with the customer.

Other Allied Services: In relation to laundry income, communication income, health club income, airport transfers income and other allied services, the revenue has been recognised by reference to the time of service rendered.

#### Note 2: Material Accounting policies (Continued)

#### 2.20 Revenue recognistion of Housing Finance Business

Interest income is presented in the statement of profit and loss includes interest on financial assets measured at amortised cost calculated on an effective interest basis. Fee income and expense that are integral to the effective interest rate on a financial asset are included in the effective interest rate computation. The amortization of income and expenses for financial assets under EIR approach is done on a systematic basis that exactly discounts estimated future cash flows of the financial assets through the expected life of the assets.

The interest income is calculated by applying the EIR to the gross carrying amount of non-credit impaired financial assets. (i.e. at the amortised cost of the financial asset before adjusting for any expected credit loss allowance). For credit-impaired financial assets the interest income is calculated applying the EIR to the amortised cost of the credit-impaired financial asset (i.e. the gross carrying amount less the allowances for ECLs).

Commissions earned by the group which are not directly attributable to disbursal of loans are recognised in the statement of profit and loss as and when incurred.

Fee and commission income include fees other than those that are an integral part of EIR. The group recognises the fee and commission income in accordance with the terms of the relevant contracts / agreement and when it is probable that the group will collect the consideration.

#### 2.21 Employee Benefits

#### (i) Short-Term Employee Benefits

All employee benefits payable wholly within twelve months of rendering the service are classified as short term employee benefits. Short Term benefits such as salaries, performance incentives, etc., are recognized as an expense at the undiscounted amount in the Consolidated Statement of Profit and Loss of the year in which the employee renders the related service.

The Group has a scheme of Performance Linked Variable Remuneration (PLVR) which rewards its employees based on Economic Value Added (EVA) or Profit Before Tax (PBT). The PLVR amount is related to actual improvement made in EVA or PBT over the previous year when compared with expected improvements.

#### (ii) Post-Employment Benefits

#### (a) Defined Contribution Plans

Payments made to a defined contribution plan such as Provident Fund and Family Pension maintained with Regional Provident Fund Office are charged as an expense in the Consolidated Statement of Profit and Loss as they fall due.

#### (b) Defined Benefit Plans

#### **Gratuity Fund**

The Group's net obligation in respect of defined benefit plans is calculated separately for each plan by estimating the amount of future benefit that employees have earned in the current and prior periods, after discounting the same. The calculation of defined benefit obligations is performed annually by a qualified actuary using the projected unit credit method. Re-measurement of the net defined benefit liability, which comprise actuarial gains and losses are recognized immediately in Other Comprehensive Income (OCI). Net interest expense (income) on the net defined liability (assets) is computed by applying the discount rate, used to measure the net defined liability (asset). Net interest expense and other expenses related to defined benefit plans are recognized in Consolidated Statement of Profit and Loss. When the benefits of a plan are changed or when a plan is curtailed, the resulting change in benefit that relates to past service or the gain or loss on curtailment is recognized immediately in Consolidated Statement of Profit and Loss. The Group recognizes gains and losses on the settlement of a defined benefit plan when the settlement occurs.

#### **Provident Fund**

Provident Fund Contributions other than those made to the Regional Provident Fund Office of the Government which are made to the Trust administered by the Group are considered as Defined Benefit Plans. The interest rate

#### Note 2: Material Accounting policies (Continued)

payable to the members of the Trust shall not be lower than the statutory rate of interest declared by the Central Government under the Employees Provident Funds and Miscellaneous Provisions Act, 1952 and shortfall, if any, shall be made good by the Group.

The calculation of defined benefit obligations is performed at each reporting period by a qualified actuary using the projected unit credit method. When the calculation results in a potential asset for the Group, the recognised asset is limited to the present value of economic benefits available in the form of any future refunds from the plan or reductions in future contributions to the plan. To calculate the present value of economic benefits, consideration is given to any applicable minimum funding requirements.

#### **Pension**

Pension plan for eligible employees are considered as defined benefit obligations and are provided for on the basis of an actuarial valuation, using the Projected Unit Credit Method, as at the date of the Balance Sheet.

#### (iii) Other Long-Term Employee Benefits

The Group's net obligation in respect of other long-term employee benefits is the amount of future benefit that employees have earned in return for their service in the current and prior periods are provided on the basis of an actuarial valuation, using the Projected Unit Credit Method, as at the date of the Balance Sheet. Re-measurement is recognized in Consolidated Statement of Profit and Loss in the period in which they arise.

#### (iv) Termination Benefits

All terminal benefits are recognized as an expense in the period in which they are incurred.

#### 2.22 Share-Based Payments

Employees of the Group receive remuneration in the form of share based payments in consideration of the services rendered.

Under the equity settled share based payment, the fair value on the grant date of the awards given to employees is recognised as 'employee benefit expenses' with a corresponding increase in equity over the vesting period. The fair value of the options at the grant date is calculated basis Black Scholes model. At the end of each reporting period, apart from the non-market vesting condition, the expense is reviewed and adjusted to reflect changes to the level of options expected to vest. When the options are exercised, the Group issues fresh equity shares.

When the terms of an equity-settled award are modified, an additional expense is recognised for any modification that increases the total fair value of the share-based payment transaction, or is otherwise beneficial to the employee as measured at the date of modification.

#### 2.23 Leases

At the inception it is assessed, whether a contract is a lease or contains a lease. A contract is a lease or contains a lease if it conveys the right to control the use of an identified asset, for a period of time, in exchange for consideration.

To assess whether a contract conveys the right to control the use of an identified asset, Group assesses whether the contract involves the use of an identified asset. Use may be specified explicitly or implicitly.

- (i) Use should be physically distinct or represent substantially all of the capacity of a physically distinct asset.
- (ii) If the supplier has a substantive substitution right, then the asset is not identified.
- (iii) Group has the right to obtain substantially all of the economic benefits from use of the asset throughout the period of use.
- (iv) Group has the right to direct the use of the asset.
- (v) In cases where the usage of the asset is predetermined the right to direct the use of the asset is determined when the Group has the right to use the asset or the Group designed the asset in a way that predetermines how and for what purpose it will be used.

At the commencement or modification of a contract, that contains a lease component, Group allocates the consideration in the contract, to each lease component, on the basis of its relative standalone prices. For leases of property, it is elected not to separate non-lease components and account for the lease and non-lease components as a single lease component.

#### Note 2: Material Accounting policies (Continued)

#### As a Lessee:

The Group recognizes a right-of-use asset and a lease liability at the lease commencement date.

#### Right-of-use asset (ROU):

The right-of-use asset is initially measured at cost. Cost comprises of the initial amount of the lease liability adjusted for any lease payments made at or before the commencement date, any initial direct costs incurred by the lessee, an estimate of costs to dismantle and remove the underlying asset or to restore the underlying asset or the site on which it is located less any lease incentives received.

After the commencement date, a lessee shall measure the right-of-use asset applying cost model, which is Cost less any accumulated depreciation and any accumulated impairment losses and also adjusted for certain re-measurements of the lease liability.

Right-of-use asset is depreciated using straight-line method from the commencement date to the end of the useful life of the ROU asset or the end of the lease term. If the lessor transfers the ownership of the underlying asset to the Group at the end of the lease term or/if the cost of the right-of-use asset reflects Group will exercise the purchase option, ROU will be depreciated from the commencement date to the end of the useful life of the underlying asset.

#### Lease liability:

Lease liability is initially measured at the present value of lease payments that are not paid at the commencement date. Discounting is done using the implicit interest rate in the lease, if that rate cannot be readily determined, then using Group's incremental borrowing rate. Incremental borrowing rate is determined based on entity's borrowing rate adjusted for terms of the lease and type of the asset leased.

Lease payments included in the measurement of the lease liability comprises of fixed payments (including in substance fixed payments), variable lease payments that depends on an index or a rate, initially measured using the index or rate at the commencement date, amount expected to be payable under a residual value guarantee, the exercise price under a purchase option that the Group is reasonably certain to exercise, lease payments in an optional renewal period if the Group is reasonably certain to exercise an extension option, and penalties for early termination of a lease unless the Group is reasonably certain not to terminate early.

Lease liability is measured at amortised cost using the effective interest method. Lease liability is re-measured when there is a change in the lease term, a change in its assessment of whether it will exercise a purchase, extension or termination option or a revised in-substance fixed lease payment, a change in the amounts expected to be payable under a residual value guarantee and a change in future lease payments arising from change in an index or rate.

When the lease liability is re-measured corresponding adjustment is made to the carrying amount of the right-of-use asset. If the carrying amount of the right-of-use asset has been reduced to zero it will be recorded in statement of profit and loss.

Right-of-use asset is presented as a separate category under "Non-current assets" and lease liabilities are presented under "Financial liabilities" in the balance sheet.

Group has elected not to recognise right-of-use assets and lease liabilities for short term leases. The lease payments associated with these leases are recognised as an expense on a straight-line basis over the lease term.

#### Lessor: -

At the commencement or modification of a contract, that contains a lease component, Group allocates the consideration in the contract, to each lease component, on the basis of its relative standalone prices.

At the inception of the lease, it is determined whether it is a finance lease or an operating lease. If the lease transfers substantially all of the risks and rewards incidental to ownership of the underlying asset, then it is a financial lease, otherwise it is an operating lease.

If the lease arrangement contains lease and non-lease components, then the consideration in the contract is allocated using the principles of IND AS 115. The Group tests for the impairment losses at the year end. Payment received under operating lease is recognised as income on straight line basis, over the lease term.

#### Note 2: Material Accounting policies (Continued)

#### 2.24 Borrowing Costs

Borrowing costs are interest and other costs that the Group incurs in connection with the borrowing of funds and is measured with reference to the effective interest rate applicable to the respective borrowing. Borrowing costs that are directly attributable to the acquisition of an asset that necessarily takes a substantial period of time to get ready for its intended use are capitalised as part of the cost of that asset till the date it is put to use.

Borrowing costs, pertaining to development of long term projects, are transferred to Construction work in progress, as part of the cost of the projects upto the time all the activities necessary to prepare these projects for its intended use or sale are complete.

All other borrowing costs are recognized as an expense in the period in which they are incurred.

#### 2.25 Foreign Exchange Transactions

- (i) Items included in the Consolidated Ind-AS Financial Statements of the Group are measured using the currency of the primary economic environment in which the entity operates ('the functional currency').
- (ii) Transactions in foreign currency are recorded at exchange rates prevailing on the date of the transaction. Monetary assets and liabilities denominated in foreign currency, remaining unsettled at the period end are translated at closing rates. The difference in translation of monetary assets and liabilities and realised gains and losses on foreign currency transactions are recognised in the Consolidated Statement of Profit and Loss. Non-monetary items that are measured based on historical cost in a foreign currency are translated at the exchange rate at the date of the transaction.
- (iii) Realised gains or losses on cancellation of forward exchange contracts are recognised in the Consolidated Statement of Profit and Loss of the period in which they are cancelled.
- (iv) In case of foreign operations whose functional currency is different from the parent company's functional currency, the assets and liabilities of such foreign operations, including goodwill and fair value adjustments arising upon acquisition, are translated to the reporting currency at exchange rates at the reporting date. The income and expenses of such foreign operations are translated to the reporting currency at the average exchange rates prevailing during the year. Resulting foreign currency differences are recognized in other comprehensive income/ (loss) and presented within equity as part of 'Exchange differences on translation of financial statements of foreign operations'(FCTR). When a foreign operation is disposed of, in part or in full, the relevant amount in the FCTR is transferred to the Consolidated Statement of Profit and Loss.

#### 2.26 Taxes on Income

Income tax expense comprises current and deferred tax. It is recognized in Consolidated Statement of Profit and Loss except to the extent that it relates to items recognized directly in equity or in OCI.

#### (i) Current Tax

Current tax comprises the expected tax payable or receivable on the taxable income or loss for the year and any adjustment to the tax payable or receivable in respect of previous years. It is measured using tax rates enacted or substantively enacted at the reporting date.

Current Tax assets and Liabilities are offset only if, the Group:

- a) has a legally enforceable right to set off the recognized amounts; and
- b) intends either to settle on a net basis, or to realise the asset and settle the liability simultaneously.

#### (ii) Minimum Alternate Tax (MAT)

MAT credit is recognised as a deferred tax asset only when and to the extent there is convincing evidence that respective entity in the Group will pay normal tax during specified period. MAT credit is reviewed at each Balance Sheet date and written down to the extent the aforesaid convincing evidence no longer exists.

#### (iii) Deferred Tax

Deferred income tax is recognised using the balance sheet approach. Deferred tax liability is recognized in respect of temporary differences arising between the carrying amounts of assets and liabilities for financial reporting purposes and the amounts used for taxation purposes (including those arising from consolidation adjustments such as unrealized profit on inventory etc.).

#### **Note 2: Material Accounting policies (Continued)**

Deferred tax assets are recognized for unused tax losses, unused tax credits and deductible temporary differences to the extent that it is probable that future taxable profits will be available against which they can be used. Deferred tax assets are reviewed at each reporting date and are reduced to the extent that it is no longer probable that the related tax benefit will be realized; such reductions are reversed when the probability of future taxable profits improves.

Unrecognized deferred tax assets are reassessed at each reporting date and recognized to the extent that it has become probable that future taxable profits will be available against which they can be used.

Deferred tax is measured at the tax rates that are expected to be applied to temporary differences when they reverse, using tax rates enacted or substantively enacted at the reporting date.

The measurement of deferred tax reflects the tax consequences that would follow from the manner in which the Group expects, at the reporting date, to recover or settle the carrying amount of its assets and liabilities.

#### Deferred Tax assets and liabilities are offset only if:

- a) the entity has a legally enforceable right to set off current tax assets against current tax liabilities; and
- b) the deferred tax assets and the deferred tax liabilities relate to income taxes levied by the same taxation authority on the same taxable entity.

#### 2.27 Earnings Per Share

Basic Earnings per share is calculated by dividing the profit for the period attributable to the equity shareholders by the weighted average number of equity shares outstanding during the period. For the purpose of calculating diluted earnings per share, the profit for the period attributable to the equity shareholders and the weighted average number of equity shares outstanding during the period is adjusted for the effects of all dilutive potential equity shares.

#### 2.28 Segment Reporting

Operating segments are reported in a manner consistent with the internal reporting provided to the chief operating decision maker.

#### 2.29 Exceptional Items

In certain cases, when, the size, type or incidence of an item of income or expenses, pertaining to the ordinary activities of the Group is such that its disclosure improves the understanding of the performance of the Group, such income or expense is classified as an exceptional item in the consolidated statement of profit and loss and disclosed in the notes accompanying the Consolidated Ind-AS Financial Statements.

#### 2.30 Events after reporting date

Where events occurring after the balance sheet date provide evidence of conditions that existed at the end of the reporting period, the impact of such events is adjusted with the Consolidated Ind-AS Financial Statements. Otherwise, events after the balance sheet date of material size or nature are only disclosed.

# Note 3: Property, Plant and Equipment

Amount ₹ in Crore

Particulars	Free-	Buildings	Plant and	Furniture	Vehicles		Office	Leasehold	Livestock	Research	Total
	hold	)	Equipments	and Fixtures		Computer Hardware	Equipments	Improve- ments	used for R&D	Centre	
Gross Carrying Amount											
Balance as at April 01, 2022	386.77	1,528.30	2,202.60	94.87	89.87	47.40	132.48	23.12	0.50	1.14	4,507.06
Additions	0.10	99.02	211.48	42.81	28.73	17.76	33.86	0.69	0.59	0.62	407.30
Acquisition through business Combination		1		0.28	0.01	0.42	0.20				0.91
(refer note 54)											
Disposals / Adjustments	(0.46)	11.64	(24.36)	(0.06)	(11.43)	(3.12)	(69.0)	(1.00)	(0.04)		(29.50)
Balance as at March 31, 2023	386.41	1,610.60	2,389.72	137.90	107.18	62.46	165.85	22.81	1.05	1.76	4,885.75
Additions	107.63	627.84	430.99	66.79	25.56	25.89	47.61	8.00	0.18	8.71	1,349.19
Acquisition through business Combination		1	45.13	2.15		2.20	7.30				56.77
(refer note 54)											
Disposals / Adjustments		(0.55)	(16.35)	(0.50)	(10.24)	(7.58)	(2.30)	(0.03)	(0.03)		(37.57)
Balance as at March 31, 2024	494.04	2,237.89	2,849.48	206.33	122.51	82.96	218.46	30.77	1.21	10.47	6,254.14
Accumulated Depreciation											
Balance as at April 01, 2022	•	237.94	743.87	36.71	48.62	32.30	63.40	14.93	0.22	0.74	1,178.73
Additions		47.12	152.28	7.89	10.24	9.28	16.51	2.16	0.02	0.13	245.67
Acquisition through business Combination				0.01	•	0.03	0.02	•	•	•	90.0
(refer note 54)											
Disposals / Adjustments		(0.21)	(4.42)	(0.07)	(4.69)	(2.80)	(0.73)	(0.99)	(0.02)	•	(13.93)
Balance as at March 31, 2023	•	284.86	891.73	44.54	54.17	38.81	79.20	16.09	0.25	0.87	1,410.51
Additions (refer note 4 below)		55.10	176.23	13.26	12.99	16.09	25.14	3.16	0.10	0.93	303.01
Acquisition through business Combination			21.72	1.58	•	1.60	2.93		•	•	27.83
(refer note 54)											
Disposals / Adjustments		(0.28)	(10.94)	(0.31)	(5.14)	(7.04)	(1.99)	(0.04)	(0.01)	•	(25.75)
Balance as at March 31, 2024	•	339.67	1,078.74	59.07	62.03	49.47	105.28	19.22	0.34	1.80	1,715.58
Net Carrying Amount											
Balance as at March 31, 2023	386.41	1,325.75	1,497.98	93.35	53.01	23.64	86.64	6.71	08.0	0.88	3,475.24
Balance as at March 31, 2024	494.04	1,898.22	1,770.74	147.26	60.48	33.50	113.18	11.55	0.87	8.66	4,538.56

**Notes to Consolidated Financial Statements** 

# Notes:

- Refer Note No 38 for disclosure of contractual commitments for the acquisition of Property, Plant and Equipment.
- Legal formalities relating to the transfer of title of immovable assets situated at Chennai (acquired as a part of the take over of Agrovet business from Godrej Industries Limited), Ariyalur & Varanavasi (as part of the merger of Cauvery Oil Palm Limited), and Dahej are being complied with. Stamp duty payable thereon is not presently
- Of the above, a Building with carrying value ₹ 37.19 Crore (Previous Year: ₹ 38.87 Crore) is subject to first charge for secured bank loans (Refer Note 19).
  - Refer to note 24 for information on property, plant and equipment pledged as security by the Group.

3.55

112.32

88.97

329.31

# **Notes to Consolidated Financial Statements**

Note 3a: Capital Work In Progress

			Amount ₹ in Crore
Particulars	Property, Plant	Investment	Total
	and Equipment	Property	
Balance as at April 01, 2022	437.26	21.28	458.54
Additions during the year	683.45	49.43	732.88
Add: Acquired through business combinations	2.18	-	2.18
Less : Capitalised during the year	267.70	-	267.70
Transferred from Inventories	-	=	=
Balance as at March 31, 2023	855.19	70.71	925.90
Additions during the year	500.62	38.05	538.67
Add: Acquired through business combinations	0.24	=	0.24
Less: Capitalised during the year	1,115.70	=	1,115.70

<sup>1.</sup> Fair valuation of an investment property under construction which is at initial design concept stage is based on Cost method which is ₹ 112.33 Crore (Previous Year: ₹ 70.71 crore). The fair value measurement is categorised in level 3 fair value hierarchy.

#### 2. Capital Work in Progress ageing schedule

Transferred from Inventories

Balance as at March 31, 2024

Amount ₹ in Crore

92.52

441.63

Particulars	Property	y, Plant and Equi	pment	Inv	estment Propert	у
	Projects in progress	Projects temporarily	Total	Projects in progress	Projects temporarily	Total
Balance as at March 31, 2023		suspended			suspended	
,						
Less than 1 year	448.78	-	448.78	49.46	-	49.46
1-2 years	182.32	-	182.32	18.02	-	18.02
2-3 years	73.16	-	73.16	3.23	-	3.23
More than 3 years	149.55	1.38	150.93	-	-	-
Total	853.81	1.38	855.19	70.71	-	70.71
Balance as at March 31, 2024			-			-
Less than 1 year	259.80	-	259.80	41.10	-	41.10
1-2 years	63.11	-	63.11	49.42	-	49.42
2-3 years	3.35	-	3.35	17.15	-	17.15
More than 3 years	1.64	1.38	3.02	4.65	-	4.65
Total	327.90	1.38*	329.28	112.32	-	112.32

<sup>\*</sup> Expected to be put to use by March 31, 2025.

Particulars	As	at March 31, 20	24	As	at March 31, 202	23
	Project at Ambernath Factory	Projects at Valia Factory	Projects at Head Office	Project at Ambernath Factory	Projects at Valia Factory	Projects at Head Office
To be Completed in						
Less than 1 year	3.25	6.51	0.96	2.04	0.38	0.04
1-2 years	-	-	-	-	-	-
2-3 years	-	-	-	-	-	-
More than 3 years	-	-	-	-	-	-

<sup>4.</sup> There were no projects which have exceeded their original plan cost as at March 31, 2024 and March 31, 2023.

<sup>3</sup> Projects Overdue as compared to Original timeline

Note 3b: Investment Property

Particulars	Freehold Land	Buildings	Total
Gross Carrying Amount			
Balance as at April 01, 2022	0.38	343.62	344.00
Additions	-	0.00	0.00
Disposals/Other adjustments	=	1.09	1.09
Balance as at March 31, 2023	0.38	344.71	345.09
Additions	-	-	-
Disposals/Other adjustments	-	2.54	2.54
Balance as at March 31, 2024	0.38	347.25	347.63
Accumulated Depreciation			
Balance as at April 01, 2022	-	19.02	19.02
Additions	-	6.86	6.86
Disposals/Other Adjustments	=	0.01	0.01
Balance as at March 31, 2023	-	25.89	25.89
Additions	-	6.72	6.72
Disposals/Other Adjustments	-	0.00	0.00
Balance as at March 31, 2024	-	32.61	32.61
Net Carrying Amount			
Balance as at March 31, 2023	0.38	318.82	319.20
Balance as at March 31, 2024	0.38	314.65	315.03
<u>Fair Value</u>			<u> </u>
As at March 31, 2023	10.88	431.50	442.38
As at March 31, 2024	11.13	459.65	470.78

<sup>1.</sup> Information regarding income and expenditure of Investment Property

Particulars	For the year ended March 31, 2024	For the year ended March 31, 2023
Rental income derived from investment properties	28.20	29.85
Direct operating expenses	3.40	3.76
Gain arising from investment properties before depreciation	24.80	26.09
Less - Depreciation	6.72	6.87
Gain arising from investment properties	18.08	19.22

- The management has determined that the investment property consists of two class of assets Freehold Land and Buildings based on the nature, characteristics and risks of each property.
- 3. The Company has no restriction on the realisability of its investment properties and no contractual obligations to purchase, construct or develop investment properties or for repairs, maintenance and enhancements.
- 4. The fair valuation is based on current prices in the active market for similar properties. The main input used are quantum, area, location, demand, age of building and trend of fair market rent in the location of the property.
- 5. The fair value is based on valuation performed by an accredited independent valuer. Fair valuation is based on replacement cost method. The fair value measurement is categorised in level 3 fair value hierarchy.
- 6. Reconciliation of Fair Value

Note 3b: Investment Property (Continued)

Amount ₹ in Crore

Particulars	Freehold Land	Buildings	Total
Opening balance as at April 01, 2022	10.88	399.52	410.40
Fair value changes	-	30.89	30.89
Purchases	-	1.09	1.09
Opening balance as at April 01, 2023	10.88	431.50	442.38
Fair value changes	0.25	25.60	25.85
Purchases/ transfer to Property Plant and Equipment	-	2.54	2.54
Closing balance as at March 31, 2024	11.13	459.65	470.78

#### Note 3c : Other Intangible Assets

Particulars	Trade- mark	Brand	Product Registra- tion	Computer Software	Non -Compete Rights	Total
Gross Carrying Amount						
Balance as at April 01, 2022	16.52	54.77	2.71	97.22	-	171.22
Additions	-	=	-	33.58	13.00	46.58
Acquisition through Business Combination	-	-	-	0.01	=	0.01
(refer note 54)						
Disposals		-	-	(3.34)	-	(3.34)
Balance as at March 31, 2023	16.52	54.77	2.71	127.47	13.00	214.47
Additions	-	-	1.62	23.33	-	24.95
Acquisition through Business Combination	-	-	-	0.06	-	0.06
(refer note 54)						
Disposals		-	-	(0.95)	-	(0.95)
Balance as at March 31, 2024	16.52	54.77	4.33	149.91	13.00	238.53
Accumulated Depreciation						
Balance as at April 01, 2022	16.52	2.49	2.71	43.22	-	64.94
Additions	-	0.83	-	14.91	1.30	17.04
Acquisition through Business Combination	-	=	-	-	=	-
Disposals	-	-	-	(3.81)	=	(3.81)
Balance as at March 31, 2023	16.52	3.32	2.71	54.32	1.30	78.19
Additions	-	0.63	0.27	18.25	1.30	20.45
Acquisition through Business Combination	-	-	-	-	-	-
(refer note 54)				(0.04)		(0.04)
Disposals	- 10 -0	-	-	(0.84)	-	(0.84)
Balance as at March 31, 2024	16.52	3.94	2.98	71.74	2.60	97.80
Net Carrying Amount						
Balance as at March 31, 2023	-	51.45	-	73.14	11.70	136.29
Balance as at March 31, 2024	-	50.83	1.35	78.17	10.40	140.74

#### Note 3d : Intangible Assets Under Development

 Particulars

 As at March 31, 2023
 15.99

 As at March 31, 2024
 20.69

Intangible assets under development Ageing

Amount ₹ in Crore

Particulars		edule as at 31, 2024		edule as at 31, 2023
	Projects in progress	Projects temporarily suspended	Projects in progress	Projects temporarily suspended
Amount in Intangible assets under development for a period of				
Less than 1 Year	7.11	-	6.25	-
1-2 years	5.01	-	6.67	-
2-3 years	5.49	-	1.37	-
More than 3 years	3.08	-	1.70	-
Total	20.69	-	15.99	-

#### Note 3e: Biological Assets other than bearer plants

A. Reconciliation of carrying amount

Particulars	Oil palm sa	plings	Cattle	•	PS Birds / Hatching eggs / Broilers	Total
	Qtv.	Amount	Qty.	Amount	Amount	
Balance as April 1, 2022	911,943	6.45	1,107	8.36	83.54	98.33
Add:						
Purchases	1,720,356	12.35	132	0.46	108.27	121.08
Production/ Cost of Development		6.83	442	3.66	386.32	396.81
Less:				-		
Sales / Disposals	(870,758)	(9.22)	(478)	(2.85)	(477.18)	(489.25)
Change in fair value less cost to sell:		3.91	-	(0.23)	0.36	4.04
Realised				0.63	-	0.63
Unrealised		(0.19)	-	(0.44)	(20.33)	(20.96)
Acquisition through Business Combination		-	-	-	-	-
Balance as at March 31, 2023	1,761,541	20.32	1,203	9.40	101.31	131.02
Add:	, ,		,			
Purchases	2,931,037	24.94	308	1.32	89.89	116.15
Production/ Cost of Development		12.53	433	5.59	237.34	255.46
Less:				-		
Sales / Disposals	(1,210,762)	(15.19)	(415)	(3.38)	(351.51)	(370.08)
Change in fair value less cost to sell:		2.41	-	0.71	5.02	8.14
Realised		(2.58)	-	0.73	(20.69)	(22.54)
Unrealised		4.99	-	(0.02)	25.71	30.68
Balance as at March 31, 2024	3,481,816	45.01	1,529	13.65	82.04	140.69
As at March 31, 2023						
Non Current		20.32		9.40	3.45	33.17
Current		20.02		3.40	97.85	97.85
As at March 31, 2024					37.03	37.03
Non Current		45.01		13.65	9.12	67.78
Current		-		-	72.91	72.91

#### Note 3e: Biological Assets other than bearer plants (Continued)

The group has operations in oil palm business whereby the group purchases the saplings and sells the saplings once it has achieved the desired growth. During the year ended March 31, 2024, the group purchased 29,31,037 (Previous year: 17,20,356) number of saplings, out of which 29,31,037 (Previous year: 17,20,356) were still under cultivation.

#### B. Measurement of Fair value

#### i. Fair Value hierarchy

The fair value measurements for oil palm saplings, cattles and PS Birds /Hatching eggs /Broilers have been categorised as Level 3 fair values based on the inputs to valuation technique used.

#### ii. Level 3 Fair values

The following table shows a break down of the total gains (losses) recognised in respect of Level 3 fair values-

Amount ₹ in Crore

Particulars	March 31, 2024	March 31, 2023
	Oil palm saplings/Cattles	Oil palm saplings/Cattles
Gain/(loss) included in 'other operating revenue'	7.06	3.05
Change in fair value (realised)	(23.62)	(0.63)
Change in fair value (unrealised)	30.68	3.68

Amount ₹ in Crore

Particulars	March 31, 2024	March 31, 2023
	PS Birds / Hatching eggs / Broilers	PS Birds / Hatching eggs / Broilers
Gain/(loss) included in 'cost of goods sold'	-	0.36
Change in fair value (realised)	-	(20.33)
Change in fair value (unrealised)	-	20.69

#### iii. Valuation techniques and significant unobservable inputs

Туре	Valuation technique	Significant unobservable inputs	Inter-relationship between significant unobservable inputs and fair value measurement	
Oil Palm Saplings - it comprises the stock under cultivation	Cost approach and percentage completion method	Estimated cost of completing the stock under cultivation ₹ 106.9 to 137.19 per sapling (Previous year ₹ 95.06 to ₹ 128.59).		
Biological assets - it comprises of: PS Bird; Hatching eggs; and Contract farm- Broilers	As per relevent market price prevailing at the year end	Estimated price of each component - PS birds - ₹ 28.58 (31 March 2023: ₹ 33.87) per Hatching eggs, - Hatching eggs - ₹ 40.20 (31 March 2023: ₹ 39.87) per Day Old Chicks, - Contract farms- Broilers (average rate) - ₹ 115.00 (31 March 2023: ₹ 74.00) per kg for live bird"	would increase/(decrease) if - Estimated price of each component of poultry stock	
Cattles	Market approach with the help of Valuation certificate	Estimated price impact on age, breed and yield of the Cattle	The estimated fair valuation would increase/(decrease) if - Estimated yield of the cattle is increased or decreased	

Note 3e: Biological Assets other than bearer plants (Continued)

#### C. Risk Management strategies related to agricultural activities

The group is exposed to the following risks relating to its plantations, Cattles and PS Bird /Hatching egg /Broiler

#### i. Regulatory and environmental risks

The group is subject to laws and regulations in the country in which it operates. It has established various environmental policies and procedures aimed at compliance with the local environmental and other laws.

#### ii. Supply and demand risks

The Group is exposed to risks arising from fluctuations in the price and sales volume of plants and milk. For oil palm plants, when possible, the group manages this risk by aligning its harvest volume to market supply and demand. Management performs regular industry trend analyses for projected harvest volumes and pricing. For milk, the Group manage this risk by effective marketing tie up for sale of milk.

The Group is exposed to the risk arising from the fluctuations in the price of Hatching eggs, commercial day old chicks and live birds. when the price goes down the management possibly manage this risk by diverting more live birds for processing and when prices goes up the management sells more Hatching eggs, Day old Chicks and Live Birds.

#### iii. Climate and other risks

The Group's oil palm plantations are exposed to the risk of damage from climatic changes, diseases, forest fires and other natural forces. The group has extensive processes in place aimed at monitoring and mitigating those risks, including regular plantation health surveys and industry pest and disease surveys.

The Group is exposed to risks arising from fluctuations in yield and health of the Cattle. Group manages this risk by effective sourcing and maintenance of cattle.

The Group's Live stock are exposed to the extreme climatic changes in summer and winter season. However, the Group has extensive processes in place aimed at monitoring and mitigating those risks, including regular health inspections of Live Stock and adopting Industry best practices by professional qualified veterinarian doctors.

A reasonably possible change of 10% in Estimated cost of completing the stock under cultivation and cattles at the reporting date would have increased (decreased) profit or loss by the amounts shown below.

	Profit or (loss) for the year ended March 31, 2024		Profit or (loss) for the year ended March 31, 2023	
	10% increase	10% decrease	10% increase	10% decrease
Variable cost (Oil palm saplings)	(0.73)	0.77	(0.48)	0.51
Estimated change in valuation- Cattle	1.36	(1.36)	0.94	(0.94)
Estimated change in valuation- Poultry (PS Birds /Hatching eggs / Broilers)	4.63	(4.63)	10.63	(10.63)
Cash flow sensitivity (net)	5.26	(5.22)	11.09	(11.06)

## Note 4a: Equity accounted investees

(Refer Note No 1 sub note 7 ii for Accounting Policy on Equity accounted investees)

								Amount	:₹ in Crore
Part	icular	S		Note	Face Value	As a	nt	As at	
					(₹ unless	March 31	, 2024	March 31	l, <b>202</b> 3
					stated	Number	Value	Number	Value
					otherwise)				
(I)		estme erwise	nt in Equity Instruments (Fully Paid up unless stated						
	(a)		oted Investment						
	,	(i)	Associates						
		( )	Godrej Consumer Products Ltd.		1	242,812,860	3,986.34	242,812,860	4,275.94
	(b)	Ung	uoted Investment						· ·
	. ,	(i)	Associates						
			Personalitree Academy Ltd.	1	10	389,269	1.10	389,269	1.10
			Share Application Money			,	0.03	,	0.03
			Less: Provision for Diminution in value of Investments				(1.13)		(1.13)
		(ii)	Joint Ventures						
			ACI Godrej Agrovet Private Limited		100	1,850,000	139.12	1,850,000	106.62
			Omnivore India Capital Trust		100,000	1,505.29	12.80	2,071.17	34.81
			Joint Ventures and Associates of Property Business			· · · · · · · · · · · · · · · · · · ·			
			Godrej Real View Developers Private Limited		10	41,432,000	19.05	26,954,000	7.22
-	-		Wonder Projects Development Private Limited		10	21,401,200	-	21,401,200	3.92
			Pearlite Real Properties Private Limited		10	3,871,000	26.39	3,871,000	25.66
			Godrej Greenview Housing Private Limited		10	19,915,200	10.17		9.95
			Godrej Green Homes Private Limited		10	360,813	-	360,813	31.72
			Godrej Skyline Developers Private Limited		10	-		581,429	-
			Godrej Redevelopers (Mumbai) Private Limited		10	28,567	46.47	28,567	41.21
			Godrej Macbricks Private Limited		10	21,625,000	10.85	21,625,000	9.62
			Munjal Hospitality Private Limited		10	60,961,200	80.27	60,961,200	82.40
			Madhuvan Enterprises Private Limited		1	105,553,183	2.38	85,240,683	-
			Vivrut Developers Private Limited		10	20,577,324	10.92	20,577,324	15.24
			Vagishwari Land Developers Private Limited		100	346	56.98	234	34.66
			Yerwada Developers Private Limited		10	12,863,813	14.20	12,863,813	14.87
(II)	Inve	stme	nt In Limited Liability Partnerships			12,000,010	0	,000,0.0	
			andmarks LLP				0.11		0.11
		-	ealty LLP				8.06		12.28
			nitis Developers LLP				4.73		3.51
			pusing Projects LLP				19.74		18.16
			ojects North Star LLP				41.97		38.56
			ojects North LLP				50.26		52.41
	-		e Township Developers LLP				159.08		220.83
			ousing Projects LLP				149.56		163.93
			y Estate LLP				58.86		-
			Industrial Parks LLP				0.08		-
		,	* *						
							4,908.39		5,203.63
			ount of Quoted Investments				3,986.34		4,275.94
			ount of Unquoted Investments				923.18		928.82
			vision for Diminution in the Value of Investments				(1.13)		(1.13)
Mar	ket Va	alue o	f Quoted Investments				30,395.31		23,507.93

Note

<sup>1.</sup> Includes ₹ 0.03 crore paid towards share application money to Personalitree Academy Limited which is considered Doubtful.

Note 4b: Non Current Financial Assets - Investments

			_		ınt ₹ in Crore
Particulars	Note Face Value	e As a March 31		As at March 31, 2023	
		Number	Amount	Number	Amount
(I) Investment in Equity Instruments (Fully Paid up unless stated otherwise	se)	Hamber	Amount	Humber	Amount
At Fair Value Through Profit and Loss					
(a) Quoted Investment					
Zicom Electronics Security System Ltd.	10	173,918	-	173,918	
Ruchi Soya Industries Ltd.*	2	35	0.00	35	0.00
Agro Tech Foods Ltd.*	10	1	0.00	1	0.00
Colgate Palmolive India Ltd.*	1	2	0.00	2	0.00
Dabur India Ltd.*	1	6	0.00	6	0.00
Gillette India Ltd.*	10	1	0.00	1	0.00
Hindustan Unilever Ltd.	1	751	0.17	751	0.19
Marico Ltd.*	1	80	0.00	80	0.00
Bajaj Finance Ltd.	2	450	0.33	450	0.25
Procter & Gamble Hygiene & Health Care Ltd.*	10	1	0.00	1	0.00
Cera Sanitaryware Ltd.	5	1,189	0.81	1,189	0.76
HDFC Bank Ltd.	2	444	0.06	444	0.07
Infosys Ltd.	5	610	0.09	610	0.09
Venkys India Ltd.*	10	1	0.00	1	0.00
Just Dial Ltd	10	82	0.01	82	0.00
Advanced Enzyme Technologies Ltd.	2	3,000	0.10	3,000	0.07
Vadilal Industries Ltd.	10	2,000	0.86	2,000	0.44
DCM Ltd.	10	5,000	0.04	5,000	0.04
Maruti Suzuki India Ltd.	5	50	0.06	50	0.04
KSE Limited	10	65,467	10.51	65,467	10.66
Ujjivan Financial Services Ltd.	10	12,204	0.58	12,204	0.31
Bharat Petroleum Corporation Limited	10	2,000	0.12	2,000	0.07
Wockhardt Ltd.	5	1,000	0.06	1,000	0.02
Whirpool of India Ltd.	10	500	0.06	500	0.07
Ansal Buildwell Limited*	10	100	0.00	100	0.00
Ansal Housing Limited*	10	300	0.00	300	0.00
Ansal Properties and Infrastructure Limited*	5	600	0.00	600	0.00
Unitech Limited*	2	13,000	0.00	13,000	0.00
The Great Eastern Shipping Company Limited*	10	72	0.00	72	0.00
Radhe Developers (India) Limited*	10	100	0.00	100	0.00
DCM NOUVELLE LIMITED	10	5,000	0.10	5,000	0.07
United Textiles Limited*	10	23,700	0.00	23,700	0.00
(b) Unquoted Investment					
Bharuch Eco-Aqua Infrastructure Ltd.	10	440,000	0.44	440,000	0.44
Less : Provision for Diminution in the Value of Investment			(0.44)		(0.44)
					-
Avesthagen Ltd.	7	469,399	12.43	469,399	12.43
Less : Provision for Diminution in the Value of Investment			(12.43)		(12.43)
CBay Infotech Ventures Pvt. Ltd.	10	110 570	2.33	110 570	2.33
Less : Provision for Diminution in the Value of Investment	IU	112,579		112,579	
Less . Flovision for Diffillingtion in the value of investment			(2.33)		(2.33)
Gharda Chemicals Ltd.	1 100	114	0.12	114	0.12

Note 4b: Non Current Financial Assets - Investments (Continued)

Par	ticulars		Note	Face Value	Asa	 at	Aniou As a	nt ₹ in Crore nt
	ouiu.o		11010		March 31, 2024		March 31	
					Number	Amount	Number	Amount
		Less : Provision for Diminution in the Value of Investment				(0.12)		(0.12)
		HyCa Tashnalagiaa Dyt. Ltd.		10	10.496	1.24	12,436	1.24
		HyCa Technologies Pvt. Ltd.		10	12,436		12,430	
		Less : Provision for Diminution in the Value of Investment				(1.24)		(1.24)
		Tahir Properties Ltd (Partly paid) *	2	100	25	0.00	25	0.00
		Boston Analytics Inc.		\$1	1,354,129	6.91	1,354,129	6.91
		Less : Provision for Diminution in the Value of Investment				(6.91)		(6.91)
						-	- <del>-</del>	
		The Saraswat Co-op Bank Ltd. *		10	4,500	0.03	4,500	0.03
		Sachin Industrial Co-operative Society Ltd. *				0.00		0.00
		Isprava Vesta Pvt. Ltd. (previously known as Isprava Technologies Ltd.)		10	195,831	0.04	195,831	0.04
		Isprava Hospitality Pvt. Ltd.		10	35,434	0.04	35,434	0.04
		Clean Max Enviro Energy Solution Pvt Ltd .		10	3,133	1.01	3,133	1.01
		Clean Max Kaze Private Limtied		10	-	-	24,418	4.29
		AB Corp Limited*		10	25,000	0.00	25,000	0.00
		Lok Housing and Construction Limited*		10	100	0.00	100	0.00
		Global Infrastructure & Technologies Limited*		10	100	0.00	100	0.00
		Premier Energy and Infrastructure Limited*		10	100	0.00	100	0.00
		D.S. Kulkarni Developers Limited*		10	100	0.00	100	0.00
		GOL Offshore Limited *		10	18	0.00	18	0.00
		Modella Textiles Private Limited		100	2	0.00	2	0.00
		Lotus Green Construction Private Limited*		100	1	0.00	1	0.00
		Alacrity Housing Limited*		10	100	0.00	100	0.00
		Brookings Institution India Centre*		100	125	0.00	125	0.00
		Shamrao Vithal Co-operative Bank Ltd				0.01		0.01
		ir Value Through Other Comprehensive Income						
	_ ` '	Quoted Investment						
		KSE Limited		10	103,750	16.63	103,750	16.97
(II)		tment in Debentures or Bonds						
		r Value Through Profit and Loss						
	. ,	Unquoted Investment						
		(i) Joint Ventures		1000	0.040.000	000.00	0.040.000	004.04
		Godrej Green Homes Limited		1000	3,318,000	306.03	3,318,000	331.80
		Godrej Skyline Developers Private Limited		100	0.005.470	-	5,304,000	48.67
		Madhuvan Enterprises Private Limited		1000	3,835,473	38.32	2,665,473	26.38
		Vivrut Developers Private Limited		1000	664,500	66.45	664,500	66.45
		Munjal Hospitality Private Limited		100	2,262,000 887,984	22.61	2,010,000	20.09
		Vagishwari Land Developers Private Limited  Yerwada Developers Private Limited		1000		88.79 45.75	805,224	80.52 45.75
	At Am	nortised cost		1000	475,500	45.75	475,500	43.73
		Unquoted Investment						
	_ ` '	(i) Joint Ventures						
		Godrej Real View Developers Private Limited		1000	34,200	-	213,560	24.02

Note 4b: Non Current Financial Assets - Investments (Continued)

Amount ₹ in Crore

Particulars	Note	Note Face Value	As at March 31, 2024		As at March 31, 2023	
			Number	Amount	Number	Amount
Godrej Macbricks Private Limited (formerly known as Ashank Macbricks Private Limited)		1000	237,500	23.75	237,500	24.06
(III) Investment in Preference Shares (Fully Paid up unless stated otherwise						
At Fair Value Through Profit and Loss						
(a) Unquoted Investment						
Tahir Properties Ltd (Class - A) (partly paid) *		100	25	0.00	25	0.00
Less: Forfeited*				0.00		0.00
			_	0.00		0.00
(IV) Investment in Partnership Firms					-	
View Group LP *	3			0.00		0.00
Less : Provision for Diminution in the Value of Investment				(0.00)	-	(0.00)
(V) Other Investment			-	-		-
Investment in Units of Venture Capital Fund						
Indian Fund for Sustainable Energy (Infuse Capital)		100	107,918	2.20	162,684	3.32
				625.61		706.58
Aggregate Amount of Quoted Investments				30.60		30.12
Aggregate Amount of Unquoted Investments				618.49		699.94
Aggregate Provision for Diminution in the Value of Investments				(23.47)		(23.47)
Market Value of Quoted Investments				30.60		30.12

<sup>\*</sup> Amount less than ₹ 0.01 crore.

#### Notes

- 1 The said shares have been refused for registration by the investee company.
- 2 Uncalled Liability on partly paid shares
  - Tahir Properties Ltd. Equity ₹ 80 per share (Previous year 2023 ₹ 80 per share).
- 3 View Group LP has been dissolved on December 14, 2012, however, the Company has still not received an approval from RBI for writing-off the investment.

#### Note 5: Non Current Financial Assets - Trade Receivables

Amount ₹ in Crore

	Particulars	As at March 31, 2024	As at March 31, 2023
(I)	Unsecured and Considered Good	65.05	160.27
		65.05	160.27

#### Trade Receivables ageing schedule

Amount ₹ in Crore

	Undisputed Trade receivables			Disput	Total		
March 31, 2024	(i) Considered good	(ii) Which have significant increase in credit risk	(iii) Credit impaired	(i) Considered good	(ii) Which have significant increase in credit risk	(iii) Credit impaired	
Not due	37.56	-	-	-	-	-	37.56
Less than 6 months	-	-	-	-	-	-	-
6 months -1 year	-	-	-	-	-	-	-
1-2 Years	11.55	-	-	-	-	-	11.55
2-3 years	10.80	-	-	-	-	-	10.80

Note 5: Non Current Financial Assets - Trade Receivables (Continued)

More than 3 years	5.13	-	-	-	-	-	5.13
Total	65.05	-	-	-	-	-	65.05

Amount ₹ in Crore

	Undisputed Trade receivables			Disput	Total		
March 31, 2023	(i) Considered good	(ii) Which have significant increase in credit risk	(iii) Credit impaired	(i) Considered good	(ii) Which have significant increase in credit risk	(iii) Credit impaired	
Not due^	96.44	-	-	-	-	-	96.44
Less than 6 months	-	-	-	-	-	-	-
6 months -1 year	2.30	-	-	-	-	-	2.30
1-2 Years	61.53	-	-	=	-	-	61.53
2-3 years	-	-	-	-	-	-	-
More than 3 years	-	-	-	-	-	-	-
Total	160.27	-	-	-	-	-	160.27

<sup>\*</sup> Trade Receivables having legal cases / arbitration have been considered as disputed

#### Note 6: Non Current Financial Assets - Loans

Amount ₹ in Crore

	Particulars	As at March 31, 2024	As at March 31, 2023	
(I)	Loans from financing activity			
	Secured and Considered Good			
	Housing loan	3,985.59	2,737.73	
	Non-housing loan	3,634.76	1,887.03	
	Unsecured and Considered Good			
	Non-housing loan	960.25	60.26	
	Unsecured and Considered Doubtful			
	Non-housing loan	44.14	21.25	
	Less : Allowance for Bad and Doubtful Loans	(44.14) -	(21.25) -	
(II)	Other Loans			
	(a) Secured and Considered Doubtful (credit impaired) (refer note 1 and 2 below)	10.33	10.33	
	Less : Allowance for Bad and Doubtful Loans	(10.33) -	(10.33) -	
	(b) Unsecured and Considered Good			
	Loans to Others	62.44	67.07	
	Loans to employees	1.14	1.37	
		8,644.18	4,753.46	
	There are no loans which have significant increase in credit ris	sk.		

### Notes

<sup>1</sup> The Company had advanced an amount of ₹ 10.33 crore under diverse loan-cum-pledge agreements to certain individuals who had pledged certain equity shares as security. The Company enforced its security and lodged the shares for transfer in its name. The said transfer application of the Company was rejected, and the Company had preferred an application to the Company Law Board (CLB) against rejection of the said transfer application. The CLB rejected the application of the Company and advised the parties to approach the High Court. The

### Note 6: Non Current Financial Assets - Loans (Continued)

Company filed an appeal before the Hon'ble Bombay High Court against the order of the Company Law Board under section 10F of the Companies Act, which was disposed with the direction that the transfer of shares be kept in abeyance till the pendency of the arbitration proceedings between the parties. The Hon'ble Bombay High Court had by its order dated September 18, 2012, restrained the Company from inter alia, dealing, selling or creating third party rights, etc. in the pledged shares and referred the matter to arbitration. The Company filed a Special Leave Petition (SLP) before the Supreme Court against this interim order of the Hon'ble Bombay High Court which was dismissed by the Hon'ble Supreme Court. The Ld. Sole Arbitrator, Justice (Retired ), A.P. Shah on June 29, 2019 passed an Award ruling that the Company shall return all the pledged shares along with the original loan-cum-pledge agreements and the power of attorneys executed by the said individuals in favour of the Company to the said individuals upon the said individuals repaying an amount of ₹ 10.33 crores to the Company.

The Company has challenged this Award before the Hon'ble High Court of Bombay by way of Section 34 petition under the Arbitration & Conciliation Act 1996. The Hon'ble Bombay High Court by its Order dated September 13, 2019 has stayed the operation and execution of the said Award dated June 29, 2019 till the final disposal of the said Section 34 Petition. The matter is pending for final hearing before the Hon'ble Bombay High Court.

The management is confident of recovery of this amount as the underlying value of the said shares is substantially greater than the amount of loan advanced. However, on a conservative basis, the Company has provided for the entire amount of ₹ 10.33 crore in the books of account.

2 Details of Loans under section 186 (4) of Companies Act, 2013.

Amount ₹ in Crore

Amount ₹ in Crore

1.46

Particulars	As at March	า 31, 2024	As at March 31, 2023		
	Maximum Balance During the Year	Amount outstanding	Maximum Balance During the Year	Amount outstanding	
Loans where there is no repayment schedule			,		
(i) Federal & Rashmikant	5.83	5.83	5.83	5.83	
(ii) M/s Dhruv & Co. (Regd.)	4.18	4.18	4.18	4.18	
(iii) D. R. Kavasmaneck & Dr. P. R. Kavasmaneck	0.32	0.32	0.32	0.32	

#### Note 7: Non Current Financial Assets - Others

**Particulars** As at As at March 31, 2024 March 31, 2023 Bank Deposits with more than 12 months maturity 124.78 39.94 (Refer Note 1 below) Security Deposit (II)Unsecured and Considered Good 44.58 48.94 Unsecured and Considered Doubtful (credit 1.20 1.20 impaired) (1.20)Less: Allowance for Bad and Doubtful Deposit (1.20)Secured (III)3.15 Interest Accrued on Loans (Refer Note 2 below) 3.15 Less: Allowance for Doubtful Loans (3.15)(3.15)(IV) Unsecured 1.03 Interest Accrued on Loans 1.03 Less: Allowance for Doubtful Loans (1.03)(1.03)(V) Others Other Receivables (includes interest receivable 3.39

1.46

on loan)
Claim Receivable

## Note 7: Non Current Financial Assets - Others (Continued)

		Amount ₹ in Crore
Particulars	As at	As at
	March 31, 2024	March 31, 2023
(c) Excessive Interest Spread (EIS) Receivable	25.15	6.27
(d) Deposits	5.53	4.83
	201.51	104.83

#### Notes

Bank Deposit with more than 12 months maturity includes.

- a) Fixed Deposits of ₹ 0.23 crore (Previous year ₹ 0.33 crore) are pledged with government authorities.
  - b) Fixed deposits held as margin money and lien marked for issuing bank guarantees amounting to ₹ 33.91 crore (Previous Year: ₹ 34.42 crore).
- 2 Interest on loan referred to in sub note (2) under Note 6 Non Current Loans, amounting to ₹ 3.15 crore was accrued upto March 31, 2000 and has been fully provided for, no interest is being accrued thereafter.

#### Note 8 : Deferred Tax Assets (Net of Liabilities)

Amount ₹ in Crore **Particulars** As at As at March 31, 2024 March 31, 2023 Deferred tax liabilities arising on account of: Property, plant and equipment & Intangible assets 218.58 205.32 134.50 Investments 6.05 **Biological Assets** 8.92 7.16 362.00 218.53 Deferred tax assets arising on account of: Provision for Retirement Benefits 20.27 45.61 Indexation benefit on land and shares 1.06 1.06 Inventories 28.25 13.07 Equity-settled share-based payments 2.02 1.84 (d) MAT Credit Entitlement 13.02 9.26 (e) (f) Provision for Doubtful Debts / Advances 49.44 46.90 **Brought forward Losses** 164.00 112.11 (g) 197.71 **Unabsorbed Depreciation** 185.24 Other Provisions 323.81 272.35 (i) Leases 0.32 0.44 (j) 799.88 687.88 Deferred Tax Assets (Net of Liabilities) 437.88 469.35 (Refer note 44)

### Note 9: Other Non Current Assets

			Amount ₹ in Crore
	Particulars	As at	As at
		March 31, 2024	March 31, 2023
(I)	Capital Advances		
	Considered Good	14.09	34.09
(11)	Other Advances		
	(a) Balance with Government Authorities	16.10	16.41
	(b) Prepaid Expense	2.32	0.71
	(c) Others Considered Good	13.30	13.10
	Others Considered Doubtful	1.22	1.22
	Allowance for Doubtful Advance	(1.22)	(1.22)
		45.81	64.31

#### Note 10: Inventories

			Amount ₹ in Crore
	Particulars	As at	As at
		March 31, 2024	March 31, 2023
(I)	Raw Materials	1,085.19	1,123.44
	Raw Materials (relating to Property development)	21.58	28.93
(II)	Packing Material	3.25	4.50
(III)	Work in Progress (Refer note 2 below)	229.07	257.59
(IV)	Construction Work in Progress (Refer note 3 below)	21,873.01	11,653.72
(V)	Project in Progress	0.03	0.03
(VI)	Finished Goods	447.34	402.60
(VII)	Finished Goods - Property Development (Refer note 3 below)	488.78	387.47
(VIII)	Stock in Trade (refer note 54 and 35b (1))	214.36	49.39
(IX)	Stores and Spares	80.18	69.24
		24,442.79	13,976.91

#### Notes

- 1 Inventories are valued at lower of cost and net realisable value. Cost is computed on weighted average basis and is net of GST Input Tax Credit.
- 2 The write-down of inventories to net realisable value during the year amounted to ₹ 22.22 Crore (Previous Year: ₹ 15.26 Crore).
- 3 The write-down/ (write-down reversal) of inventories to net realisable value during the year amounted to ₹ (30.71) Crore (Previous Year: ₹ 10.31 Crore).
- 4 Working capital facilities sanctioned by banks under consortium arrangement are secured by hypothecation of stocks. Monthly statements of stock and book debts are filed with the bank which are in agreement with the books of accounts.

Note 11: Current Financial Assets - Investments

				Amount ₹ in Crore
Particulars	Note	Face	As at	As at
		Value	March 31, 2024	March 31, 2023
(I) (a) Quoted investment in Mutual Funds (At Fair Value Through Profit and Loss)			1,253.78	1,018.28
(b) Unquoted investment in Mutual Funds (At Fair Value Through Profit and Loss)			1,788.25	1,080.47
(II) Other Investment				
At Fair Value Through Profit and Loss				
(a) Unquoted Investment				
Optionally Convertible Loan Notes/Promissory Notes				
Boston Analytics Inc. (15%)	1	\$ 750,000	3.00	3.00
Less: Provision for Diminution in the Value of Investment			(3.00)	(3.00)
			-	-
Boston Analytics Inc. (20%)	1	\$ 15,50,000	6.73	6.73
Less : Provision for Diminution in the Value of Investment			(6.73)	(6.73)
			-	-
Boston Analytics Inc. (12%)	2	\$ 950,000	4.69	4.69
Less : Provision for Diminution in the Value of Investment			(4.69)	(4.69)
			-	
(III) Investment in Quoted Treasury bill			93.13	-
(IV) Investment in equity of associates				
(a) Unquoted				
Al Rahaba International Trading Limited Liability Company		AED 1500	<u> </u>	
			3,135.17	2,098.75
ggregate Amount of Quoted Investments			1,346.91	1,018.28
Aggregate Amount of Unquoted Investments			1,802.67	1,094.89
Aggregate Provision for Diminution in the Value of Investments			(14.42)	(14.42)
Market Value of Quoted Investments			1,346.91	1,018.28

#### Note

- The Optionally Convertible Promissory Notes (15%) of Boston Analytics Inc. in respect of which the Company did not exercise the conversion option and Boston Analytics Inc. promissory notes (20%) where there was a partial conversion option which the Company did not exercise, were due for redemption on June 30, 2009 and August 21, 2009, respectively. The said promissory notes have not been redeemed as of the Balance Sheet date and have been fully provided for.
- 2 12% promissory notes were repayable on or before December 31, 2011, along with interest on maturity. The said promissory notes have not been redeemed as of the Balance Sheet date and have been fully provided for.

### Note 12: Current Financial Assets- Trade Receivables

Amount ₹ in Crore

Parti	culars	As at March 31, 2024	As at March 31, 2023
(I)	Secured and Considered Good (Refer Note 1 below)	103.23	96.47
(II)	Unsecured and Considered Good	1,174.44	1,403.74
(III)	Unsecured and Considered Doubtful (significant increase in credit risk/credit impaired)	94.80	113.59
	Less: Allowance for significant increase in credit risk/credit impaired	(97.32)	(113.59)
		1,275.15	1,500.21

#### Notes

- 1 Secured by Security Deposits collected from Customers, Letter of Credit or Bank Guarantees held against them.
- 2 Refer note 24 for information on trade receivables pledged as security by the Group.
- 3 Refer note 50 for information on Credit Risk.

Trade Receivables ageing based on due date

Amount ₹ in Crore

	Undisput	ed Trade red	eivables	Disputed	Trade recei	vables*	Consid-	Considered	
As at March 31, 2024	(i) Considered good	(ii) Which have sig- nificant increase in credit risk	(iii) Credit impaired	(i) Consid- ered good	(ii) Which have sig- nificant increase in credit risk	(iii) Credit impaired	ered good Total	Doubtful (credit impaired) Total	Total
Less than 6 months	933.56	-	1.43	0.94	-	-	934.50	1.43	935.93
6 months -1 year	219.03	-	9.86	0.78	-	-	219.82	9.86	229.68
1-2 Years	57.76	7.67	14.61	1.50	-	4.82	59.26	27.11	86.37
2-3 years	7.72	11.06	2.37	1.24	-	1.32	8.95	14.74	23.70
More than 3 years	41.23	27.58	3.57	13.91	-	10.50	55.14	41.64	96.79
Total	1,259.30	46.30	31.84	18.37	-	16.64	1,277.67	94.79	1,372.46
								Amount	₹ in Crore

**Undisputed Trade receivables Disputed Trade receivables\*** Consid-Considered ered good Doubtful (i) Consid-(ii) Which (iii) Credit (i) Consid-(ii) Which (iii) Total (credit ered good impaired ered good Credit have sighave sigimpaired) nificant nificant impaired Total increase increase As at in credit in credit March 31, 2023 risk **Total** risk Less than 6 months 1,210.96 0.98 0.14 1,211.10 0.98 1,212.08 6 months -1 year 202.93 1.82 1.56 0.32 204.49 2.14 206.63 1-2 Years 41.97 28.33 10.72 4.23 52.69 41.08 93.78 8.53 2-3 years 9.88 9.87 1.35 8.87 0.89 18.75 12.11 30.86 More than 3 years 11.54 20.89 3.99 1.64 21.80 13.18 57.27 70.46 10.60 **Total** 1,477.28 39.28 36.47 22.93 10.60 27.24 1,500.21 113.59 1,613.80

<sup>\*</sup> Trade Receivables having legal cases / arbitration have been considered as disputed

## Note 13a: Cash and Cash Equivalents

Amount ₹ in Crore

Part	iculars	As at March 31, 2024	As at March 31, 2023
(I)	Balances with Banks		
	(a) Current Accounts	1,213.30	505.39
	(b) Deposits having maturity less than 3 months	585.30	571.61
	(c) Certificate of Deposits having maturity less than 3 months	24.99	469.66
(II)	Cheques, Drafts on Hand	52.43	27.09
(III)	Cash on Hand	2.79	3.21
		1,878.81	1,576.96

#### Note 13b: Current Financial Assets - Other Bank Balances

Amount ₹ in Crore

Part	iculars	As at March 31, 2024	As at March 31, 2023
(I)	Deposits with more than 3 months but less than 12 months maturity (Refer Note 1 below)	1,627.27	1,376.98
(II)	Other Bank Balances (Refer Note 2 to 3 below)	3.58	1.05
		1,630.85	1,378.03

#### Notes

- 1 Deposits with more than 3 months but less than 12 months maturity includes
  - (i) ₹81.72 Crore (March 31, 2023: ₹77.66 Crore) received from flat buyers and held in trust on their behalf in a corpus fund and towards maintenance charges.
  - (ii) Deposits held as Deposit Repayment Reserve amounting to ₹ 1.83 Crore (March 31 2023: ₹ 0.06 Crore).
  - (iii) Fixed deposits held as margin money and lien marked for issuing bank guarantees amounting to ₹ 27.92 Crore (March 31 2023: ₹ 26.56 Crore)
  - (iv) Fixed deposits with scheduled banks of ₹ 2.71 Crore (March 31, 2023 ₹ 0.71 Crore) held as margin money towards bank guarantees/ sales tax registration/ overdraft limit.
  - (v) Fixed deposit held in Escrow account amounting to ₹ 370.50 Crore (March 31, 2023 ₹ 370.50 Crore)
- 2 Balances with Banks in current accounts ₹ 0.53 Crore (March 31 2023: ₹ 0.55 Crore) is on account of earmarked balance for unclaimed dividend.
- 3 Balances with Banks in current accounts ₹ 4.16 Crore (March 31, 2023: ₹ 3.69 Crore) is amount received from buyers towards maintenance charges.

Note 14: Current Financial Assets- Loans

		Amount ₹ in Crore
Particulars	As at	As at
	March 31, 2024	March 31, 2023
(I) Loans to Related Parties		
(a) Unsecured and Considered Good	1,639.25	2,237.39
(II) Loans from financing activity		
Secured and Considered Good		
Housing loan	100.05	69.56
Non-housing loan	1,229.93	374.67
	1,329.98	444.23
Unsecured and Considered Good		
Non-housing loan	342.84	4.75
Unsecured and Considered Doubtful		
Non-housing loan	7.61	1.56
Less: Allowance for Bad and Doubtful Loans	(7.61)	(1.56)
	-	-
(III) Other Loans		
(a) Unsecured and Considered Good		
Loans to employees	0.58	0.68
Other Loans & Advances	201.30	162.46
Doubtful Loan	0.13	0.13
Less : Allowance for Bad and Doubtful Deposit	(0.13)	(0.13)
	3,513.95	2,849.51

### Note 15: Current Financial Assets- Others

Amount ₹ in Crore

Par	ticulars	As at March 31, 2024	As at March 31, 2023
I	Other Receivables (refer note 1 below)	434.66	411.61
П	Deposits - Projects (refer note 2 below)	116.31	171.48
Ш	Deposits - Others	134.57	98.81
IV	Interest Accrued on Loans and Deposits	634.17	725.18
V	Derivative financial Instrument	0.01	0.25
		1,319.72	1,407.33

Other Receivables includes expenses recoverable.

Deposits - Projects are secured due to specific rights available with the Group through the respective Development Agreements.

## **Note 16: Other Current Assets**

Amount ₹ in Crore

Part	iculars	As at March 31, 2024	As at March 31, 2023
(I)	Advances other than Capital Advance		
	Secured		
	Advance to Suppliers - Considered Good (refer note 1 below)	30.82	4.75
	Unsecured		
	(a) Other Deposits	4.10	3.56
	(b) Advance to Suppliers - Considered Good	339.38	241.42
	Advance to Suppliers - Considered Doubtful	0.53	0.58
	Provision for Doubtful Advance	(0.53)	(0.58)
		339.38	241.42
	(c) Other Receivables - Considered Good (inventory receivable on returns, deferred brokerage)	575.30	267.89
	(d) Balances with Government Authorities		
	i) Considered good	317.16	260.45
	ii) Considered Doubtful	1.81	0.16
	Provision for Doubtful Other Receivable	(1.81) -	(0.16) -
	(e) Advance for Land, Development Rights and Flats	294.98	230.48
	(f) Export Benefits Receivables	0.76	0.97
	(g) Unbilled Revenue (refer note 2 below)	485.71	186.82
	(h) Employee Advance	0.09	0.06
	(i) Prepaid Expenses	66.94	17.94
		2,115.24	1,214.34

#### Note

<sup>1</sup> Advance to Suppliers and Contractors are secured against bank guarantees.

<sup>2</sup> Net of provision of ₹ 6.02 crore (Previous Year : ₹ 6.01 Crore).

Note 17 : Equity

Part	iculars	As March 3		Amount ₹ in Crore  As at  March 31, 2023		
		Nos.	Amount	Nos.	Amount	
			₹ in Crore		₹ in Crore	
1	Authorised Share Capital					
(a)	Equity shares of Re. 1 each	800,000,000	80.00	800,000,000	80.00	
(b)	Unclassified Shares of ₹ 10 each	100,000,000	100.00	100,000,000	100.00	
			180.00		180.00	
2	Issued, Subscribed and Paid up Share Capital					
	Equity Shares of Re. 1 each fully paid up	336,690,741	33.67	336,638,257	33.66	
	Par Value of Equity Share is Re. 1 each					
	Par Value of Unclassified Share is ₹ 10 each					
3	Reconciliation of number of Shares					
	Equity Shares					
	Number of Shares outstanding at the beginning of the year	336,638,257	33.66	336,584,313	33.66	
	Issued during the year	52,484	0.00	53,944	0.00	
	Number of Shares outstanding at the end of the year	336,690,741	33.67	336,638,257	33.66	
4	Rights, Preferences And Restrictions attached to Shares					
	Equity Shares: The Company has one class of equity shares. Each					
	equity share entitles the holder to one vote. The final dividend proposed					
	by the Board of Directors is subject to the approval of the shareholders					
	in the ensuing Annual General Meeting. In the event of liquidation, the					
	equity shareholders are eligible to receive the remaining assets of the					
	Company after distribution of all preferential amounts in proportion to					
	their shareholding.					
5	Share Holding Information					
a)	Shareholders holding more than 5% of Equity Shares in the Company:	40 500 070	4.00	10 500 070	1.00	
	Rishad Kaikhushru Naoroji and others (Partners of RKN Enterprises)-	42,583,272	4.26	42,583,272	4.26	
	12.65% (previous year 12.65%)					
	Godrej Foundation - 13.37% (previous year 13.37%)	45,014,972	4.50	45,014,972	4.50	
	Jamshyd Naoroji Godrej 9.33% (previous year 9.34%)	31,429,854	3.14	31,429,854	3.14	
	Nyrika Holkar 8.01% (previous year 8.01%)	26,962,038	2.26	26,962,038	2.26	
6	Equity Shares Reserved for Issue Under Employee Stock Grant (Re. 1 each)					
	Employee Stock Grant for which vesting date shall be such date as may					
	be decided by the Compensation Committee (*)					
(a)	Employee Stock Grant vesting on 31/05/23	-	-	17,589	0.00	
(b)	Employee Stock Grant vesting on 21/05/23			12,335	0.00	
(c)	Employee Stock Grant vesting on 21/05/24	10,522	0.00	12,335	0.00	
(d)	Employee Stock Grant vesting on 01/06/23		<u>-</u>	509	0.00	
(e)	Employee Stock Grant vesting on 01/06/24	509	0.00	509	0.00	
(f)	Employee Stock Grant vesting on 27/05/23	-	-	17,179	0.00	
(g)	Employee Stock Grant vesting on 30/05/23	-	-	2,707	0.00	
(h)	Employee Stock Grant vesting on 05/09/23	-	-	1,452	0.00	
(i)	Employee Stock Grant vesting on 06/12/23	- 10 707	-	713	0.00	
(j)	Employee Stock Grant vesting on 27/05/24	19,707	0.00	22,051	0.00	
(k)	Employee Stock Grant vesting on 27/05/25	19,707	0.00	22,051	0.00	
(l)	Employee Stock Grant vesting on 19/05/24	22,213	0.00	-	-	
(m)	Employee Stock Grant vesting on 10/08/24	1,626	0.00	-		
(n)	Employee Stock Grant vesting on 19/05/25	23,839	0.00	-	-	
(0)	Employee Stock Grant vesting on 19/05/26  The exercise period in respect of the stock grants mentioned above is on	23,839	0.00	-	-	

The exercise period in respect of the stock grants mentioned above is one month.

<sup>7</sup> The Company has not issued any bonus shares or shares for consideration other than cash and has not bought back any shares during the past five years.

The Company has not allotted any shares pursuant to contract without payment being received in cash.

<sup>8</sup> There are no calls unpaid.

<sup>9</sup> There are no forfeited shares.

<sup>(\*)</sup> Amount less than ₹ 0.01 crore.

Note 17 : Equity (Continued)

Details of shares held by promoters

Sr.	Entity Type	Promoter Name	As at N	/larch 31, 20	24	As at March 31, 2023		
No.			No. of	% of	%	No. of	% of	%
			Shares	Total	change	Shares	Total	change
				Shares	•		Shares	•
1	Promoter	Adi Barjorji Godrej	607,692	0.18	0.00	607,692	0.18	0.00
2	Promoter	Nadir Barjorji Godrej	599,008	0.18	0.00	599,008	0.18	0.00
3	Promoter	Jamshyd Naoroji Godrej	31,429,854	9.33	(0.01)	31,429,854	9.34	0.00
4	Promoter	Smita Godrej Crishna	607,634	0.18	0.00	607,634	0.18	0.00
5	Promoter	Rishad Kaikhushru Naoroji	50	0.00	0.00	50	0.00	0.00
6	Promoter Group	Tanya Arvind Dubash	741,755	0.22	0.00	741,755	0.22	0.00
7	Promoter Group	Nisaba Godrej	741,753	0.22	0.00	741,753	0.22	0.00
8	Promoter Group	Pirojsha Adi Godrej	741,758	0.22	0.00	741,758	0.22	0.00
9	Promoter Group	Karla Bookman	237,000	0.07	0.00	237,000	0.07	0.00
10	Promoter Group	Sasha Godrej	241,200	0.07	0.00	241,200	0.07	0.00
11	Promoter Group	Lana Godrej	265,000	0.08	0.00	265,000	0.08	0.00
12	Promoter Group	Burjis Nadir Godrej	5,694,975	1.69	0.00	5,694,975	1.69	
13	Promoter Group	Sohrab Nadir Godrej	5,282,647	1.57	0.00	5,282,647	1.57	-
14	Promoter Group	Hormazd Nadir Godrej	1,731,000	0.51	0.00	1,731,000	0.51	0.00
15	Promoter Group	Pheroza Jamshyd Godrej	33	0.00	0.00	33	0.00	0.00
16	Promoter Group	Navroze Jamshyd Godrej	10,157,316	3.02	0.00	10,157,316	3.02	0.00
17	Promoter Group	Raika Jamshyd Godrej	997,089	0.30	0.00	997,089	0.30	0.00
18	Promoter Group	Vijay Mohan Crishna	-	0.00	0.00	-	0.00	0.00
19	Promoter Group	Nyrika Holkar	26,962,038	8.01	0.00	26,962,038	8.01	1.28
20	Promoter Group	Freyan Crishna Bieri	13	0.00	0.00	13	0.00	0.00
21	Promoter Group	Adi Godrej, Tanya Dubash, Nisaba Godrej	11,507,016	3.42	0.00	11,507,016	3.42	0.00
		and Pirojsha Godrej (Trustees of ABG Family Trust)						
22	Promoter Group	Tanya Dubash and Pirojsha Godrej (Trustees	11,934,517	3.54	(0.01)	11,934,517	3.55	0.00
		of TAD Family Trust)						
23	Promoter Group	Tanya Dubash and Pirojsha Godrej (Trustees	1	0.00	0.00	1	0.00	0.00
		of TAD Children Trust)						
24	Promoter Group	Nisaba Godrej and Pirojsha Godrej (Trustees of NG Family Trust)	11,934,518	3.54	(0.01)	11,934,518	3.55	0.00
25	Promoter Group	Nisaba Godrej and Pirojsha Godrej (Trustees	1	0.00	0.00	1	0.00	0.00
20	r romoter droup	of NG Children Trust)		0.00	0.00	'	0.00	0.00
26	Promoter Group	Pirojsha Godrej and Nisaba Godrej (Trustees	11 191 318	3.32	0.00	11,191,318	3.32	0.00
20	r romotor aroup	of PG Family Trust)	11,101,010	0.02	0.00	11,101,010	0.02	0.00
27	Promoter Group	Pirojsha Godrej and Nisaba Godrej (Trustees	1	0.00	0.00	1	0.00	0.00
	r romotor aroup	of PG Children Trust)	·	0.00	0.00	·	0.00	0.00
28	Promoter Group	Pirojsha Godrej and Nisaba Godrej (Trustees	1	0.00	0.00	1	0.00	0.00
20	r romotor aroup	of PG Lineage Trust)		0.00	0.00	· ·	0.00	0.00
29	Promoter Group	Nadir Godrej, Hormazd Godrej and Rati	11 507 016	3.42	0.00	11,507,016	3.42	0.00
25	r romoter droup	Godrej (Trustees of NBG Family Trust)	11,507,010	0.72	0.00	11,507,010	0.72	0.00
30	Promoter Group	Nadir Godrej, Hormazd Godrej and Rati	7,999,103	2.38	0.00	7,999,103	2.38	0.00
30	i ioiliotei dioup	Godrej (Trustees of BNG Family Trust)	7,999,100	2.00	0.00	7,999,100	2.00	0.00
31	Promoter Group		0 204 102	2.40	0.00	8,394,193	2.40	0.00
31	Promoter Group	Nadir Godrej, Hormazd Godrej and Rati	8,394,193	2.49	0.00	0,394,193	2.49	0.00
20	Dromotor Group	Godrej (Trustees of SNG Family Trust)	0.025.601	2.65	0.00	0.025.601	2.65	0.00
32	Promoter Group	Nadir Godrej, Hormazd Godrej and Rati	8,935,621	2.65	0.00	8,935,621	2.65	0.00
20	Dramater Ore:	Godrej (Trustees of HNG Family Trust)		0.00	0.00		0.00	0.00
33	Promoter Group	Nadir Godrej, Hormazd Godrej and Rati	1	0.00	0.00	1	0.00	0.00
0.4	Dromotes Osses			0.00	0.00		0.00	0.00
34	Promoter Group		1	0.00	0.00	1	0.00	0.00
34	Promoter Group	Godrej (Trustees of RNG Family Trust)  Nadir Godrej, Hormazd Godrej and Rati Godrej (Trustees of BNG Successor Trust)	1	0.00	0.00	1	0.	.00

Note 17 : Equity (Continued)
Details of shares held by promoters

Sr.	Entity Type	Promoter Name	As at N	March 31, 20	24	As at March 31, 2023		
No.	, ,,,	-	No. of % of %			No. of	%	
			Shares	Total	change	Shares	% of Total	change
				Shares	J		Shares	J
35	Promoter Group	Nadir Godrej, Hormazd Godrej and Burjis	1	0.00	0.00	1	0.00	0.00
		Godrej (Trustees of BNG Lineage Trust)						
36	Promoter Group	Nadir Godrej, Hormazd Godrej and Rati	1	0.00	0.00	1	0.00	0.00
	•	Godrej (Trustees of SNG Successor Trust)						
37	Promoter Group	Nadir Godrej, Hormazd Godrej and Sohrab	1	0.00	0.00	1	0.00	0.00
		Godrej (Trustees of SNG Lineage Trust)						
38	Promoter Group	Jamshyd Godrej, Pheroza Godrej and	-	0.00	-	-	0.00	0.00
		Navroze Godrej (Trustees of JNG Family						
		Trust)						
39	Promoter Group	Jamshyd Godrej, Pheroza Godrej and	1	0.00	0.00	1	0.00	0.00
		Navroze Godrej (Trustees of PJG Family						
		Trust)						
40	Promoter Group	Jamshyd Godrej, Pheroza Godrej and	1	0.00	0.00	1	0.00	0.00
		Navroze Godrej (Trustees of NJG Family						
		Trust)						
41	Promoter Group	Jamshyd Godrej, Pheroza Godrej and	1	0.00	0.00	1	0.00	0.00
		Navroze Godrej (Trustees of RJG Family						
		Trust)						
42	Promoter Group	Jamshyd Godrej, Pheroza Godrej and	-	0.00	-	-	0.00	0.00
		Navroze Godrej (Trustees of The Raika						
		Godrej Family Trust)						
43	Promoter Group	Jamshyd Godrej, Pheroza Godrej and	-	0.00	-	-	0.00	0.00
		Navroze Godrej (Trustees of Navroze						
		Lineage Trust)						
44	Promoter Group	Jamshyd Godrej, Pheroza Godrej and	-	0.00	-	-	0.00	0.00
		Navroze Godrej (Trustees of Raika Lineage						
		Trust)						
45	Promoter Group	Smita Godrej Crishna, Vijay Mohan Crishna,	-	0.00	-	-	0.00	0.00
		Freyan Crishna Bieri and Nyrika Holkar						
		(Trustees of SGC Family Trust)						
46	Promoter Group	Smita Godrej Crishna, Freyan Crishna Bieri	8,414,608	2.50	0.00	8,414,608	2.50	(1.29)
		and Nyrika Holkar (Trustees of FVC Family						
		Trust)						
47	Promoter Group	Smita Godrej Crishna, Freyan Crishna Bieri	=	0.00	-	-	0.00	0.00
		and Nyrika Holkar (Trustees of NVC Family						
		Trust)						
48	Promoter Group	Smita Godrej Crishna, Vijay Mohan Crishna,	1	0.00	0.00	1	0.00	0.00
		Freyan Crishna Bieri and Nyrika Holkar						
		(Trustees of VMC Family Trust)						
49	Promoter Group	Smita Godrej Crishna, Freyan Crishna Bieri	1	0.00	0.00	1	0.00	0.00
		and Nyrika Holkar (Trustees of NVC Children						
		Trust)						
50	Promoter Group	Smita Godrej Crishna, Freyan Crishna Bieri	1	0.00	0.00	1	0.00	0.00
		and Nyrika Holkar (Trustees of FVC Children						
		Trust)						
51	Promoter Group	Rishad Kaikhushru Naoroji & Others	42,583,272	12.65	0.00	42,583,272	12.65	0.00
		(Partners of RKN Enterprises)	46.5			4 6 4 6		
52	Promoter Group	Anamudi Real Estates LLP	1,916,792	0.57	0.00	1,916,792	0.57	0.00
53 54	Promoter Group	Godrej Seeds & Genetics Limited	0.770.000	0.00	- 0.00	0.770.000	0.00	0.00
	Promoter Group	AREL Enterprise LLP	2,770,983	0.82	0.00	2,770,983	0.82	0.00

### Note 18: Other Equity

Refer Statement of Changes in Equity for detailed movement in Equity balance

#### I Summary of Other Equity Balance

			Amount ₹ in Crore
Part	iculars	As at	As at
		March 31, 2024	March 31, 2023
T	Capital Reserve on Account of Amalgamation	17.64	17.64
П	Capital Redemption Reserve	31.46	31.46
Ш	Securities Premium	927.51	925.14
IV	Capital Reserve	28.81	28.81
V	Special Reserve	24.40	9.34
VI	Items of Other Comprehensive Income	219.84	248.94
VII	Employee Stock Grants Outstanding	12.24	10.15
VIII	General Reserve	106.09	106.09
IX	Debenture Redemption Reserve	6.42	-
X	Gain on sale of subsidiary without losing control	180.67	180.67
XI	Non Controlling Interest Reserve	2,075.78	2,097.05
XII	Retained Earnings	4336.78	4,295.33
		7,967.64	7,950.62

Refer statement of changes in equity for detailed movement in Other Equity balances.

#### II Nature and purpose of reserve

- a Capital Reserve on Account of Amalgamation : During amalgamation, the excess of net assets taken over the cost of consideration paid is treated as Capital Reserve on account of Amalgamation.
- b Capital Redemption Reserve : The Company has recognised Capital Redemption Reserve on buyback of equity shares from its retained earnings.
- c Securities Premium: The amount received in excess of face value of the equity shares is recognised in Securities Premium. In case of equity-settled share based payment transactions, the difference between fair value on grant date and nominal value of share is accounted as securities premium. It is utilised in accordance with the provisions of section 52 of the Companies Act, 2013.
- d Capital Reserve: During amalgamation, the excess of net assets taken, over the cost of consideration paid is treated as capital reserve and also created on Sale of treasury Shares, also profit on sale of treasury shares held by the ESOP Trust is recognised in Capital Reserve. The utilisation will be as per the requirements of the Companies Act, 2013.
- e Special Reserve: Reserve created under section 45IC of RBI Act, 1934 & 29C of NHB Act, 1987.
- f Foreign Currency Translation Reserve: The translation reserve comprises all foreign currency differences arising from the translation of the financial statements of foreign operations.
- g Employee Stock Grants Outstanding: The fair value of the equity-settled share based payment transactions with employees is recognised in Statement of Profit and Loss with corresponding credit to Employee Stock Grants Outstanding Account.
- h General Reserve: The Company has transferred a portion of the net profit of the Company before declaring dividend to general reserve pursuant to the earlier provisions of Companies Act, 1956. Mandatory transfer to general reserve is not required under the Companies Act, 2013.
- i Debenture Redemption Reserve: The Company is required to create a debenture redemption reserve out of the profits which is available for payment of dividend for the purpose of redemption of debentures.
- j Gain on sale of subsidiary without losing control: The Company participated in the IPO of Godrej Agrovet Limited (GAVL) as a promoter shareholder and sold part of its stake and realised a gain in the Standalone financial statements. Since the Company continues to hold controlling stake in GAVL, the resultant gain is not considered as a part of Consolidated net profits, but is included in Reserves as per the accounting treatment prescribed under IND AS 110 (Consolidated Financial Statements).
- k Non- controlling Interest Reserve: It represents the difference between the consideration paid and the carrying value of non- controlling interest acquired in subsidiaries.

## Note 18: Other Equity (Continued)

- The Group uses hedging instruments as part of its management of foreign currency risk associated with foreign currency borrowings. For hedging foreign currency risk, the Group used foreign currency forward contracts which are designated as cash flow hedges. To the extent these hedges are effective, the change in fair value of the hedging instrument is recognised in the cash flow hedge reserve. Amounts recognised in the cash flow hedge reserve is reclassified to statement of profit & loss when the hedged item affects the profit & loss.
- m Retained Earnings: Retained earnings are the profits that the Group has earned till date, less any transfers to general reserve, dividends or other distributions paid to shareholders.

### III Other Comprehensive Income accumulated in Other Equity, net of tax

		Amount ₹ in Crore
Particulars	As at	As at
	March 31, 2024	March 31, 2023
Opening Balance	248.94	101.95
Exchange Difference in translating financial statements of foreign operations	(31.09)	146.89
Cash flow hedges	1.98	0.10
	219.84	248.94

### Note 19: Non Current Financial Liabilities - Borrowings

			Amount ₹ in Crore
Part	ticulars	As at	As at
		March 31, 2024	March 31, 2023
(I)	Secured Borrowings		
	(a) Non-convertible debentures (Refer Note 1a below)	595.43	399.19
	(b) Term Loans		
	(i) From Banks (Refer Note 1b below)	4,610.46	3,704.57
(II)	Unsecured Borrowings		
	(a) Non-convertible debentures (Refer Note 4 below)	6,252.87	2,792.75
	(b) Term Loans		
	(i) From Banks (Refer Note 2 below)	134.73	187.41
		11,593.49	7,083.92

#### Notes:

1a Secured Non convertible debentures has interest ranging from 8.00 % to 8.60 % repayable by April 2027

## Note 19: Non Current Financial Liabilities - Borrowings (Continued)

1b Amount ₹ in Crore

Pa	rticulars	As at March 31, 2024	As at March 31, 2023
i)	Term loans are borrowed at floating rate of interest ranging from 6.48 $\%$ p.a. to 9.90 $\%$ p.a. (previous year 5.60 $\%$ p.a. to 9.32 $\%$ p.a.).	4,600.50	3,683.43
	Term loan taken from banks are secured by first ranking <i>pari passu</i> charge with a minimum asset cover on standard receivables of the borrower, both present and future, however standard receivable excludes receivables which are / or will be exclusively charged to National Housing Bank (NHB). There is also first ranking <i>pari passu</i> charge on cash and cash equivalents of the borrower, both present and future, to the extent required to make up any shortfall in the stipulated security cover over the standard receivables."		
ii)	Term loans from bank is repayable in 16 quarterly instalments commencing from 29th June 2023. Current interest rate of the loan is 7.95% (previous year 7.95%). Secured by way of negative Lien created on the plant and machinery purchased by availing the term loan.	9.96	21.14

#### 2 Unsecured Loans from Banks

Amount ₹ in Crore

Particulars	As at March 31, 2024	As at March 31, 2023
Loan carries interest rate of 7.85% is repayable in quarterly installments commencing from January $01,2026$ .	100.00	-
Loan carries interest at one month Treasury bill rate p.a. Current interest rate of the loan is 8.60% per annum and is repayable in 12 structured quarterly instalments commencing from 26 June 2024.	10.00	-
Loan carries interest rates of 7.70 % p.a link to 1 month T Bill are repayable in 26 equal quarterly installments amounting to $\rat{0.32}$ crores from the date of the Financial Statements.	7.09	-
Loan carries Interest Rates of 3 months T Bill + 175 bps. The loan is repayable in 19 instalments commencing from November 2020.	0.80	4.40
Loan carries interest rate of 4.75% to 8.16 %p.a. (previous year 4.75% to 7.60 %p.a) These loans are repayable at various dates in equal quarterly installment.	15.81	13.21
Loan carries interest rates of Repo rate + 2.30% repayable in instalments on different dates upto 40 months from the date of the Financial Statements	1.03	3.09
Loan carries interest at 1 year MCLR for an original term upto 72 months and repayable starting March 2022 to March 2025	-	153.85
Loan carries interest rate of 6.95% (Previous year 4.75%) repayable in 28 equal quarterly instalments commencing from February 15, 2019.	-	2.00
Loan carries interest rate of 7.39 % to 7.83% and is repayable in installments on different dates till FY 2024-25.	-	10.86

During the year, the Company has issued 140,000 Unsecured Redeemable Non Convertible Debentures (NCD) of face value ₹ 1 lakh each. The total value of NCD is ₹ 1400 crore. The NCD is listed on National Stock Exchange. The Company will utilise the proceeds to meet its business purposes, investments in body corporate(s), repayment / prepayment of certain loans and for general corporate purposes.

During the previous year, the Company has issued 55,000 Unsecured Redeemable Non Convertible Debentures (NCD) of face value ₹ 1 lac each. The total value of NCD is ₹ 550 crore. The NCD is listed on National Stock Exchange. The Company will utilise the proceeds to meet its business purposes, investments in body corporate(s), repayment / prepayment of certain loans and for general corporate purposes.

The NCD proceeds have been utilised as under:

Note 19: Non Current Financial Liabilities - Borrowings (Continued)

Amount ₹ In Crore

Amount received from NCD (7500 NCDs of Face value of 1 (0,0)000 each)  Amount received from NCD (30,000 NCDs  Of Tace value of 1 (0,0)000 each)  Amount received from NCD (30,000 NCDs  Of Tace value of 1 (0,0)00 each)  Amount received from NCD (40,000 NCDs  Of Tace value of 1 (0,0)00 each)  Amount received from NCD (40,000 NCDs  Of Tace value of 1 (0,0)00 each)  Amount received from NCD (40,000 NCDs  Of Tace value of 1 (0,0)00 each)  Single principal to be single principal to the repaid at the end of the end of the repaid at the end of the end of the repaid at the end of the en						
Single principal to be Single principal to be repaid at the end of the repaid at the end of the repaid at the end of the term, 28th September, term, 27th Aug, 2027 term, 28th Feb, 2027  147.16  500.00  1577			•	750.00	750.00	2,250.00
Single principal to be Single principal to be Single principal to be Single principal to be repaid at the end of the rem, 28th September, term, 27th Aug, 2027 term, 28th Feb, 2027  147.16  500.00  15.77						
Single principal to be Single principal to be Single principal to be repaid at the end of the repaid at the end of the repaid at the end of the tem, 2007 tem, 28th Feb, 2027 2008  147.16  500.00  15.77		•	300:00			300.00
Single principal to be Single principal to be repaid at the end of the tem, 28th September, term, 27th Aug, 2027 term, 28th Feb, 2027  147.16  500.00  147.16						
500.00  Single principal to be Single principal to be repaid at the end of the repaid at the end of the repaid at the end of the term, 28th September, term, 27th Aug, 2027 term, 28th Feb, 2027  147.16  500.00  15.77		250.00				250.00
Single principal to be Single principal to be Single principal to be repaid at the end of the term, 20th Aug, 2027 term, 26th Feb, 2027 2028						
Single principal to be Single principal to be repaid at the end of the repaid at the end of the repaid at the end of the tepaid at the end of the tem, 2007 tem, 28th Feb, 2027 2028						400.00
Single principal to be Single principal to be repaid at the end of the tem, 28th September, term, 27th Aug, 2027 term, 28th Feb, 2027 147.16  147.16  500.00  15.77						
Single principal to be Single principal to be repaid at the end of the repaid at the end of the term, 28th September, term, 27th Aug, 2027 term, 28th Feb, 2027 142.8  147.16  500.00 15.27	200:00					1,000.00
Single principal to be Single principal to be Single principal to be repaid at the end of the repaid at the end of the tem, 28th September, term, 27th Aug, 2027 term, 28th Feb, 2027 2028  - 147.16  - 500.00  - 500.00  - 15.77						
147.16	Single principal to be repaid at the end of the term, 28th Aug, 2026	Single principal to be repaid at the end of the term, 12th June, 2026	Single principal to be repaid at the end of the term, 12th Dec, 2025	Single principal to be repaid at the end of the term, 14th May, 2025	Single principal to be repaid at the end of the term, 26th Apr, 2024	
147.16 602.84					43.45	43.45
602.84						
602.84						
602.84						
602.84						
602.84				750.00	706.55	1,603.71
602.84						
602.84						
602.84						
602.84						
90009						602.84
00009						
00.003						
90009						
90009						
00 009		250.00	300:00			934.73
00 009						
500.00						
0000	200:00					1,015.27
invested in Mutual Fund and Bank Fixed						
Densit						

\* with effect from October 27, 2023 the coupon rate was revised from 6.92% to 7.17% & 6.43% to 6.68%

Particulars	NCD 8.25%	NCD 8.15%	%0CD 8.30%	% NCD 8.50%	NCD 8.65%	NCD 8.65%	NCD 8.40%	Total
Amount received from NCD (75,000 NCD of face Value ₹ 1,00,000 each)	750.00							750.00
Amount received from NCD (75,000 NCD of face Value ₹ 1,00,000 each)		750.00					•	750.00
Amount received from NCD (1,00,000 NCD of face Value ₹ 1,00,000 each)		•	1,000.00					1,000.00
Amount received from NCD (16,000 NCD of face Value ₹ 1,00,000 each)		•		160.00				160.00
Amount received from NCD (4,900 NCD of face Value ₹ 1,00,000 each)		•			49.00			49.00
Amount received from NCD (5,000 NCD of face Value ₹ 1,00,000 each)		•				50.00		50.00
Amount received from NCD (4,900 NCD of face Value ₹ 1,00,000 each)	•	•			•	•	49.00	49.00
Repayment Terms	Single principal to be repaid at the end of the term, July 03, 2028	Single principal to be repaid at the end of the term, July 03, 2026	Single principal to be repaid at the end of the term, March 19, 2027	Single principal to be repaid at the end of the term, September 28, 2028	Single principal to be repaid at the end of the term, August 21, 2026	Single principal to be repaid at the end of the term, October 23, 2026	Single principal to be repaid at the end of the term, August 21, 2026	

The Group does not have any default as on the Balance Sheet date in repayment of loan or interest. Refer note 50 (iii) for information on Liquidity Risk.

### Note 20: Non Current Financial Liabilities - Others

Amount ₹ in Crore

Par	ticulars	As at March 31, 2024	As at March 31, 2023
(I)	Employee Benefits Payable (Refer Note 33)	34.83	22.67
(II)	Security Deposits	1.34	1.34
		36.17	24.01

### **Note 21: Non Current Provisions**

Amount ₹ in Crore

Pai	ticulars	As at March 31, 2024	As at March 31, 2023
Т	Defined Benefit Obligation (Refer Note 46)	44.72	35.69
II	Other Long Term Benefit	8.32	7.32
		53.04	43.01

## Note 22 : Deferred Tax Liabilities (Net of Assets)

			Amount ₹ in Crore
	Particulars	As at March 31, 2024	As at March 31, 2023
(I)	Deferred tax liabilities arising on account of:		
	(a) Property, plant and equipment	218.46	211.54
	(b) Investments	-	=
	(c) Leases	-	-
	(d) Biological Assets	1.74	1.12
	(e) Other provisions	36.97	38.62
		257.17	251.28
(II)	Deferred tax assets arising on account of:		
	(a) Provision for Retirement Benefits	0.94	0.71
	(b) Provision for Doubtful Debts / Advances	8.00	8.27
	(c) Investments	1.08	0.99
	(d) Biological Assets	-	-
	(e) Brought Forward Losses	26.75	0.80
	(f) Leases	0.87	9.60
		37.64	20.37
	Deferred Tax Liabilities (Net of Assets)	219.53	230.91
	(refer note 44)		

#### Note 23: Other Non Current Liabilities

			Amount ₹ in Crore
	Particulars	As at	As at
		March 31, 202	4 March 31, 2023
(I)	Others		
	Deferred Grant	13.7	9 14.65
		13.7	9 14.65

## Note 24: Current Financial Liabilities Borrowings

			Amount ₹ in Crore
	Particulars	As at	As at
		March 31, 2024	March 31, 2023
(I)	Secured Borrowings		
	(a) Term Loan		
	(i) From Banks (Refer note 1 below)	779.14	92.79
	(b) Non-convertible debentures (Refer note 2 below)	103.58	-
	(c) Loans Repayable on Demand		
	(i) From Banks (Refer Note 3 below)	759.02	32.95
	(d) Other Loans		
	(i) Cash Credit (Refer Note 4 below)	250.84	12.05
	(ii) Working Capital Loan (Refer Note 5 below)	2,209.32	1,175.46
(II)	Unsecured Borrowings		
	(a) Term Loans		
	(i) From Other Parties (Refer Note 6 below)	905.00	1,045.00
	(b) Loans Repayable on Demand		
	(i) From Banks (Refer Note 7 below)	3,816.78	3,096.01
	(c) Other Loans		
	(i) Commercial Papers (Refer Note 8 below)	6,356.72	4,234.86
	(ii) Working Capital Loan (Refer Note 9 below)	234.29	248.74
	(iii) Cash Credit (Refer note 4 (ii) below)	9.33	26.61
	(iv) Buyer's Credit (Refer Note 4 (iii) below)	-	21.96
(III)	Current Maturities of Long term Debt	1,789.97	2,378.19
		17,213.98	12,364.63

#### **Notes**

1

Amount ₹ in Crore

Particulars	As at	As at
	March 31, 2024	March 31, 2023
Loan borrowed at floating rate of interest ranging from 7.35 % to 8.25 % (previous year 5.60% p.a. to	779.14	92.79
9.32%) repayable by March 24 (previous year March 23) (refer note (aii) below)		

#### a Security

- Working capital facilities sanctioned by banks under consortium arrangement are secured by hypothecation of inventories and receivables.
- ii) Term loan taken from a bank is secured by first ranking *pari passu* charge with a minimum asset cover on standard receivables of the borrower, both present and future, however standard receivable excludes receivables which are / or will be exclusively charged to National Housing Bank (NHB). There is also first ranking *pari passu* charge on cash and cash equivalents of the borrower, both present and future, to the extent required to make up any shortfall in the stipulated security cover over the standard receivables.
- 2 Secured Non convertible debentures has interest ranging from 8.00 % to 8.60 %.
- 3 (i) Loan repayable on demand includes Short Term loans borrowed at floating rate of interest ranging from 7.35 % to 8.25 % (previous year 5.60% p.a. to 9.32% ).
  - (ii) Caroa Properties LLP: Term Loan ₹ 5.00 Crore (Previous Year: NIL) [Total sanctioned amount of ₹ 205.00 Crore (₹ 205.00 Crore of Term Loan and Overdraft Limit (OD) of ₹ 90.00 Crore which is sub limit of Term loan)] is secured by the way of registered mortgage over land/development rights pertaining to current & future phases and first charge on current assets, liquid investments and receivables of the LLP. This term loan including OD are repayable in 10 equal quarterly installments post moratorium of 30 months from the date of first disbursement.
  - (iii) Godrej Residency Private Limited: Term Loan of ₹ 150.00 Crore (Previous Year: NIL) with total sanctioned amount of ₹ 700 Crore from Federal Bank is secured by Mortgage of Immovable property at cadastral survey no.1906 of Byculla division Eward, Mumbai 400 011 along with structures standing thereon excluding (20 Yes Bank units on which charge is of Yes Bank and the units already sold since the launch of the project till loan sanction) and hypothecation on the future receivables, arising out of present and future construction thereon of unsold units and existing sold / booked / alienated units from the project, except Yes Bank units and hypothecation of entire

#### Note 24: Current Financial Liabilities Borrowings (Continued)

current assets of the Company, both present and future. The Term loan is repayable in 12 equal quarterly instalments after completion of 3 years moratorium period.

- (iv) Godrej Skyline Developers Private Limited: Term loan of ₹ 203.59 Crores (Previous Year: NIL) availed by the Company from Bajaj Housing Finance Limited (BHFL) with total Sanctioned amount of ₹ 250.00 Crore (Previous Year: NIL) is secured by way of mortgage of land admeasuring 128020 sq.mt situated at Village Mamurdi Taluka Haveli District Pune, unsold units of the Project and exclusive charge on receivables under the documents entered into with the customers of the project by the borrower and all insurance proceeds both present and future and repayable within 72 months from the date of first disbursement (i.e. 30 August 2023) or earlier at BHFL's option.
- (v) Maan Hinje Township Developers LLP: Term Loan of ₹ 199.82 crore (Previous Year: NIL) total sanctioned amount ₹ 300 Crore is secured by (a) Exclusive charge by way of registered mortgage on the property. (b) Exclusive chargeby way of registered mortgage on the project and other project excluding the sold units (as specified in Annexure IC, but including any cancellations) (c) Exclusive charge by way of registered mortgage on the future scheduled receivables of the project and other project and all insurance proceeds, both present and future. (d) Exclusive charge by way of registered mortgage on security of all rights, title, interest, claims, benefits, demands under the project documents of the project and other project both present and future and repayable in 18 monthly installments commencing from the end of 30 months from the date of first disbursement.
- 4 (i) The Cash Credit (CC) of ₹ 139.30 Crore from SBI is secured by a primary first charge by way of hypothecation of stock and receivables (Present and future) of Godrej Properties Limited and by a collateral of Mortgage of Immovable property (including all fit-outs therein) of the Company at Unit No 5C, on the 5th Floor in Godrej One (along with car parking spaces) at Pirojshanagar, Vikhroli East, Mumbai and Second Charge by way of hypothecation of Other Current Assets (Present and Future) of Godrej Properties Limited.

Previous Year: ₹ 12.05 Crore from SBI is secured by a primary charge of hypothecation of Current Assets of Godrej Properties Limited and work-in-progress of Godrej Projects Development Limited (wholly owned subsidiary of Godrej Properties Limited) and by a collateral of Mortgage of Immovable property (including all fit-outs therein) of Godrej Properties Limited at Unit No 5C, on the 5th Floor in Godrej One (along with car parking spaces) at Pirojshanagar, Vikhroli East, Mumbai and the hypothecation of Current Assets excluding work-in-progress of Godrej Projects Development Limited (wholly owned subsidiary of Godrej Properties Limited).

The Cash Credit (CC) of ₹ 111.54 Crore from SBI is secured by a collateral of Mortgage of Immovable property (including all fit-outs therein) of Godrej Properties Limited at Unit No 5C, on the 5th Floor in Godrej One (along with car parking spaces) at Pirojshanagar, Vikhroli East, Mumbai and the First pari passu charge by way of hypothecation of Other Current Assets (Present and future) of Godrej Properties Limited.

Previous Year: Nil from SBI is secured by a collateral of Mortgage of Immovable property (including all fit-outs therein) of the Company at Unit No 5C, on the 5th Floor in Godrej One (along with car parking spaces) at Pirojshanagar, Vikhroli East, Mumbai and the hypothecation of Current Assets excluding work-in-progress of Godrej Projects Development Limited (wholly owned subsidiary of Godrej Properties Limited).

- (ii) Cash credit from banks are repayable on demand and carries interest rate ranging from 7.00% to 9.00% and MCLR 0.25 % (Previous year: 4.75% to 8.95%).
- (iii) No Buyers Credit transaction are in banks as on 31 March 2024. (Previous Year: 7.46% to 8.05%).
- 5 (i) The Working Capital Loan (WCL) carries interest of 7.80%-8.45% (Previous Year: 6.60% -7.35%). WCL of ₹ 1350.00 Crore from SBI is secured by a primary first charge by way of hypothecation of stock and receivables (Present and future) of Godrej Properties Limited and by a collateral of Mortgage of Immovable property (including all fit-outs therein) of Godrej Properties Limited at Unit No 5C, on the 5th Floor in Godrej One (along with car parking spaces) at Pirojshanagar, Vikhroli East, Mumbai and Second Charge by way of hypothecation of Other Current Assets (Present and Future) of Godrej Properties Limited.

Previous Year: ₹ 750.00 Crore from SBI was secured by a primary charge of hypothecation of Current Assets of Godrej Properties Limited and work-in-progress of Godrej Projects Development Limited (wholly owned subsidiary of Godrej Properties Limited) and by a collateral of Mortgage of Immovable property (including all fit-outs therein) of Godrej Properties Limited at Unit No 5C, on the 5th Floor in Godrej One (along with car parking spaces) at Pirojshanagar, Vikhroli East, Mumbai and the hypothecation of Current Assets excluding work-in-progress of Godrej Projects Development Limited (wholly owned subsidiary of Godrej Properties Limited)

The WCL of ₹ 850.00 Crore from SBI is secured by a collateral of Mortgage of Immovable property (including all fit-outs therein) of Godrej Properties Limited at Unit No 5C, on the 5th Floor in Godrej One (along with car parking spaces) at Pirojshanagar, Vikhroli East, Mumbai and the First pari passu charge by way of hypothecation of Other Current Assets (Present and future) of Godrej Properties Limited.

Previous Year: ₹ 375.00 Crore from SBI was secured by a collateral of Mortgage of Immovable property (including all fit-outs therein) of the Company at Unit No 5C, on the 5th Floor in Godrej One (along with car parking spaces) at Pirojshanagar, Vikhroli East, Mumbai and the hypothecation of Current Assets excluding work-in-progress of Godrej Projects Development Limited (wholly owned subsidiary of Godrej Properties Limited).

(ii) The working capital demand Loan from bank has been repaid during the current year, carrying interest rate of 7.45% and was secured against inventories and receivables.

## Note 24 : Current Financial Liabilities Borrowings (Continued)

6 Unsecured Loans from Bank

		Amount ₹ in Crore
Particulars	As at March 31, 2024	As at March 31, 2023
Loan carries interest rate from 8.65% p.a.to 8.75% repayable by Aug'24	70.00	-
Loan carries interest rate from 8.15 % p.a.to 8.36 % repayable by June'24	295.00	-
Loan carries interest rate from 8.4% p.a.to 8.45% repayable by June'24	115.00	-
Loan carries interest rate from 8.08% p.a.to 8.20% repayable by June'24	275.00	-
Loan carries interest rate of 8.66% p.a.repayable by May'24	50.00	-
Loan carries interest rate of 7.85% repayable by Apr'24	100.00	-
Loan carries interest rate from 7.60% p.a.to 8.15% repayable by Aug'23	-	100.00
Loan carries interest rate of 8.0% repayable by May'23	-	50.00
Loan carries interest rate of 8.25% repayable by Apr'23	-	35.00
Loan carries interest rate from 8.05% p.a.to 8.45% repayable by June'23	-	330.00
Loan carries interest rate from 8.42% p.a.to 8.63% repayable by Apr'23	-	120.00
Loan carries interest rate from 7.89% p.a.to 7.97% repayable by May'23	-	200.00
Loan carries interest rate from 7.55% p.a.to 7.65% repayable by Apr'23	-	100.00
Loan carries interest rate from 8.45% p.a.to 8.63% repayable by May'23	-	110.00

#### Note 7

		Amount ₹ in Crore
Particulars	As at March 31, 2024	As at March 31, 2023
Loan carries interest at 7.53% - 9.10% (Previous year 4.13%-7.90% ) are repayable within one year	3,816.78	3,073.91
Loan carries interest at 6.30% repayable by April 23	-	22.10

Overdraft facilities ₹ 13.80 Crore (Previous Year ₹ NIL Crore) is an unsecured facility and is repayable on demand.

Note 8 Commercial Papers

		Amount ₹ in Crore
Particulars	As at March 31, 2024	As at March 31, 2023
Commercial Papers carries interest at 7.71% p.a. to 8.01% p.a. repayable during the period April to June 2024.	3,268.73	-
Commercial Papers carries interest at 7.15% p.a. to 7.80% p.a. repayable during the period April to June 2023.	-	1,959.14
Commercial Paper carries interest rate of 7.75% to 8.44% (Previous year 7.37% to 8.30%) repayable during the period April to June 2024.	726.02	844.07
Commercial Papers carries interest at 7.77% - 8.02% (Previous Year: 5.40% - 7.95%) repayable within 18 days to 80 days	1,011.19	1,133.54
Commercial Papers carries interest at 7.20% p.a. to 8.70% p.a (Previous year 4.0% p.a. to 8.15% p.a.) repayable within 1 year	1,350.77	298.11

- 9 Working capital Demand loan from banks carries interest rate of 7.25% to 9.00% (Previous year 4.10% to 8.25%) and T Bill rate 1 to 1.17% (Previous year T Bill rate and Repo Rate + 1.50%). These loans are repayable on different dates.
  - It also includes Other Loans of ₹ 11.57 crores (previous year ₹ 11.65 crores) as Unsecured Term Loan and Unsecured Working Capital Loans. Term Loan and Working Capital Loans are repayable within One year.
- 10 Refer note 50 (III) for information on Liquidity Risk.
- 11 The Group does not have any default as on the Balance Sheet date in repayment of loan or Interest.

Note 25 : Current Financial Liabilities - Trade Payables

Amount ₹ in Crore **Particulars** As at As at March 31, 2024 March 31, 2023 **Trade Payables** Outstanding dues of Micro and Small Enterprises (Refer Note below) 241.75 150.68 Outstanding dues of creditors other than Micro and Small Enterprises 4,372.40 4,129.83 (II)Acceptances 374.84 588.30 4,988.99 4,868.81

Refer note 50 (III) for information on Liquidity Risk.

				Amoi	unt ₹ in Crore
Particulars	Not Due and	1-2 years	2-3 years	More than 3	Total
	Less than 1			years	
	year				
Outstanding for following periods from due date of payment					
As at March 31, 2024					
(i) MSME	227.52	5.84	6.29	1.89	241.54
(ii) Others	4,140.55	517.87	43.03	41.08	4,742.53
(iii) Disputed dues – MSME	0.18	0.01	0.01	0.02	0.22
(iv) Disputed dues – Others	0.19	0.04	0.12	4.35	4.70
	4,368.43	523.77	49.45	47.34	4,988.99
As at March 31, 2023					
(i) MSME	141.45	5.49	0.34	0.57	147.85
(ii) Others	4,638.20	43.14	13.40	14.65	4,709.40
(iii) Disputed dues – MSME	0.15	0.02	0.03	2.63	2.83
(iv) Disputed dues – Others	-	-	0.26	8.48	8.73
	4,779.80	48.65	14.03	26.33	4,868.81

### Note 26: Current Financial Liabilities- Others

			Amount ₹ in Crore
Part	iculars	As at	As at
		March 31, 2024	March 31, 2023
(I)	Interest Accrued but not due (refer note 1 below)	310.59	205.13
(11)	Unpaid Dividends	0.53	0.55
(III)	Unpaid Matured Deposits	-	0.06
(IV)	Others		
	(a) Non Trade Payable	99.24	141.60
	(b) Advance Share of Profit from Joint Ventures	-	2.94
	(c) Deposits	154.93	142.46
	(d) Derivative Liability	0.32	0.89
	(e) Others (includes payable for development rights, accrual for expenses employee benefits payable etc.)	1,196.89	956.65
	·	1,451.38	1,244.54
		1,762.50	1,450.28

### Note 27: Other Current Liabilities

Amount ₹ in Crore **Particulars** As at As at March 31, 2024 March 31, 2023 Other Advances 2,261.87 Amount received against Sale of Flats / Units 8,811.74 Advances from Customers 143.71 (b) 79.65 (II)Others (a) Other Liabilities (includes advance from customer for maintenance, etc.) 938.72 739.70 (b) Statutory Liabilities 232.20 131.10 **Deferred Grant** (c) 0.89 0.94 10,127.26 3,213.26

### **Note 28: Current Provisions**

				Amount ₹ in Crore
Part	ticula	ars	As at	As at
			March 31, 2024	March 31, 2023
(I)	Pro	ovision for Employee Benefits		
	a)	Defined Benefit Obligation (Refer Note 46)	16.83	16.57
	b)	Other Long Term Benefit	5.17	4.42
(II)	Oth	ners		
	a)	Provision for Sales Return (Refer note 1 below)	60.60	75.72
	b)	Provision for tax dues (refer note 2 below)	30.73	36.87
	c)	Others	2.76	3.03
			116.09	136.61

#### Note:

		Amount ₹ in Crore
Movement of provision for sales return	As at March 31, 2024	As at March 31, 2023
Opening Provision	75.72	120.67
Add : Provision made for the year	116.18	179.68
Less: Utilised during the year	131.30	224.63
Less:- Reversed during the year	-	-
Closing Provision	60.60	75.72

The Group makes a provision on estimated sales return based on historical experience. The Sales returns are generally expected within a year.

<sup>2</sup> Provision for tax dues: Utilised: ₹ 6.14 (Previous Year: ₹ Nil) and Accrued - Nil Crores (Previous Year: ₹ 7.20 Crore).

Note 29: Revenue From Operations

			Amount ₹ in Crore
Par	iculars	Year ended	Year ended
		March 31, 2024	March 31, 2023
I	Sale of Products	15,286.57	15,995.69
П	Sale of Services	257.79	269.36
Ш	Interest income on loans from financing activity	749.25	279.28
IV	Other Operating Revenue		
	(a) Export Incentives	12.76	15.91
	(b) Rental Income	47.02	46.99
	(c) Processing Charges	8.04	6.97
	(d) Sale of Scrap	11.46	5.14
	(e) Dividend Income	0.39	0.33
	(f) Other Income from Customers of Property Business	109.94	82.86
	(g) Net gain on de-recognition of financial assets at amortized cost (in relation to financing	23.49	7.17
	activity)		
	(h) Others	86.85	27.50
		16,593.56	16,737.20
	Fair value of Biological Assets	7.06	3.05
		16,600.62	16,740.25

<sup>1</sup> Dividend Income has been disclosed under Revenue from Operations since Finance and Investments is an Operating Business Segment for the Group.

The Group derives revenue from the sale of products and services in the following major segments:

Amount ₹ in Crore

Sale of Products	Year ended	Year ended
	March 31, 2024	March 31, 2023
Chemicals	2,660.32	4,137.12
Animal Feeds	5,000.08	4,950.62
Veg Oils	1,652.60	1,901.50
Estate and Property Development	2,880.71	2,166.42
Dairy	1,572.38	1,500.23
Crop Protection	1,219.61	1,188.51
Finance and Investments	749.25	279.28
Hospitality	40.66	-
Others	518.01	420.65
	16,293.61	16,544.33

<sup>2</sup> Disaggregation of revenue from contracts with customers.

## Note 29: Revenue From Operations (Continued)

3 Reconciliation of revenue from contracts with customers

Amount ₹ in Crore

Pai	rticulars	Year ended March 31, 2024	Year ended March 31, 2023
	Revenue from contracts with customers as per the contract price	16,532.39	16,826.47
	Adjustments made to contract price on account of :-		
a)	Less: Discounts / Rebates / Incentives	(417.61)	(318.06)
b)	Less: Sales Returns /Credits / Reversals	(1.19)	-
c)	Add: Significant financing component	180.48	35.60
d)	Add: Revenue recognised on entitlement of Transferable Development Rights	-	0.33
e)	Any other adjustments	(0.45)	(0.01)
	Revenue from contracts with customers as per the statement of Profit and Loss	16,293.61	16,544.33

4 Geographical disaggregation

Amount ₹ in Crore

Particulars	Year ended March 31, 2024	Year ended March 31, 2023
Sales in India	14,991.08	14,452.42
Sales outside India	1,302.53	2,091.91

5 Refer note 57 (b) for significant changes in contract assets and contract liabilities balances and 57 (c) for note on performance obligation.

#### Note 30: Other Income

Amount ₹ in Crore

Part	Particulars		Year ended March 31, 2023
I	Interest Income	620.85	635.48
II	Gain on Foreign Exchange Translation	4.05	4.80
Ш	Fair value gain upon acquisition of control (refer note 54)	497.07	-
IV	Profit on sale of Property, Plant and Equipment	1.62	70.11
٧	Profit on Sale of Current Investments	138.01	151.89
VI	Changes in fair value of financial assets of FVTPL	57.33	27.54
VII	Claims Received	1.78	1.75
VIII	Liabilities no longer required written back	2.45	3.46
IX	Royalty & Technical Knowhow	11.59	5.92
Χ	Grant amortization	1.48	1.25
ΧI	Miscellaneous Income (refer note below)	160.12	119.91
		1,496.36	1,022.11

#### Note:

Miscellaneous Income includes Rs 40.00 crores related to excess provision written back upon completion of project (previous year Rs 0.04 crores)

### Note 31a: Cost of Material Consumed

Amount ₹ in Crore **Particulars** Year ended Year ended March 31, 2024 March 31, 2023 **Raw Material Consumed** Inventory at the Commencement of the year 1,123.44 1,293.67 8,905.96 Add: Purchases (Net) 9,934.93 10,029.40 11,228.60 Less: Inventory at the Close of the year (1,085.19)(1,123.44)8,944.21 10,105.16 Total Raw Material Consumed **Packing Material Consumed** Inventory at the Commencement of the year 4.50 4.65 Add: Purchases (Net) 61.07 69.57 65.57 74.22

(3.25)

62.32

9,006.53

(4.50)

69.72

10,174.88

### Note 31b: Cost of Sale - Property Development

Less: Inventory at the Close of the year

**Total Packing Material Consumed** 

Total Material Consumed (I+II)

		Amount ₹ in Crore
Particulars	Year ended March 31, 2024	Year ended March 31, 2023
Land/Development Rights	2,584.10	4,686.99
Construction, Material & Labour	1,764.18	936.45
Architect Fees	61.98	26.84
Other Cost	1,368.70	436.51
Finance Cost	1,008.05	366.97
Total Cost of Sale - Property Development	6,787.01	6,453.76

Note 32: Changes in Inventories of Finished Goods, Stock in Trade and Work in Progress

			Amount ₹ in Crore
Par	ticulars	Year ended	Year ended
		March 31, 2024	March 31, 2023
I	Inventory at the Commencement of the year		
	Finished Goods	790.07	760.28
	Stock in Trade	49.39	89.63
	Work in Progress	11,911.31	5,505.06
	Stock under cultivation	20.32	6.45
	Transferrable Development Rights	-	0.25
	Biological Assets	101.30	83.54
	Total Inventory at the Commencement of the year	12,872.40	6,445.21
II	Add: Acquired through business combination and asset acquisition (refer note 54)	5,465.78	1,169.71
	Less : Transferred to Capital Work-in-Progress	(92.53)	-
Ш	Inventory at the End of the year		
	Finished Goods	(936.12)	(790.07)
	Stock in Trade	(214.36)	(49.39)
	Work in Progress	(22,133.79)	(11,911.31)
	Stock under cultivation	(45.01)	(20.32)
	Biological Assets	(82.04)	(101.30)
	Total Inventory at the End of the year	(23,411.32)	(12,872.39)
	Changes in Inventories (I+II-III)	(5,165.67)	(5,257.46)

## Note 33: Employee Benefit Expense

			Amount ₹ in Crore
Par	rticulars	Year ended	Year ended
		March 31, 2024	March 31, 2023
Т	Salaries and Wages	1,070.34	837.87
Ш	Contribution to Provident and Other Funds	56.00	44.62
III	Expenses on Employee Stock Option Scheme	10.96	9.65
IV	Staff Welfare Expense	73.60	50.90
		1,210.90	943.04

### Note 34: Finance Costs

			Amount ₹ in Crore
Pai	articulars		Year ended
		March 31, 2024	March 31, 2023
I	Interest	2,075.01	1,221.10
	Less: Transferred to Construction work-in-progress and Capital work-in-progress	(1,024.06)	(408.18)
	Net Interest	1,050.95	812.92
Ш	Other Borrowing Costs	301.47	129.78
		1,352.42	942.70

#### Notes:

Finance costs of one of the subsidiaries are net of interest capitalized to Capital work in Progress ₹ 8.60 crore (previous year ₹ 1.81 crore )

## Note 35 a: Depreciation and Amortisation Expenses

Amount ₹ in Crore

Part	Particulars		Year ended March 31, 2023
Т	Depreciation on Property, Plant and Equipment	303.01	245.73
П	Depreciation on Investment Property	6.72	6.86
Ш	Amortisation on Intangible Assets	20.45	17.04
IV	Depreciation on Rights of Use Assets	59.58	44.13
	Less : Transferred to Construction work-in-progress and intangible assets under development	(19.01)	(9.24)
		370.75	304.52

#### Note 35 b: Other Expenses

Amount ₹ in Crore

Partic	Particulars		Year ended
		March 31, 2024	March 31, 2023
I	Consumption of Stores and Spares	60.16	78.57
II	Power and Fuel	330.23	321.92
Ш	Processing Charges	290.31	278.70
IV	Loan Sourcing Cost	30.91	9.98
٧	Rent	29.68	25.11
VI	Rates & Taxes	36.44	23.50
VII	Repairs and Maintenance		
	(a) Machinery	52.37	52.56
	(b) Buildings	12.19	26.18
	(c) Other Assets	13.77	9.30
VIII	Project Maintenance Expenses of Property Business	130.63	80.11
IX	Insurance	18.95	21.22
Χ	Freight	140.68	205.08
XI	Commission	6.67	11.94
XII	Advertisement and Publicity	542.98	360.16
XIII	Selling and Distribution Expenses	17.86	18.16
XIV	Bad Debts Written Off	27.87	34.91
XV	Provision / (Write back) for Doubtful Debts and Advances	32.77	25.93
XVI	Loss on Foreign Exchange Translation	1.13	4.45
XVII	Loss on Sale of Property, Plant and Equipment	3.78	-
XVIII	Research Expense	10.03	10.01
XIX	Legal and Professional fees	117.75	74.42
XX	Miscellaneous Expenses (refer note 1 and 2 below)	817.81	500.74
		2,724.97	2,172.95

Godrej Projects Development Limited ("GPDL"), a wholly owned subsidiary of the Godrej Properties Limited (subsidiary of the Company), for one of its projects, Godrej Summit in Gurgaon, which was completed in phases in 2017 and 2018, has appointed an external expert to undertake a detailed independent assessment of a quality issue discovered in the project. This assessment identified the presence of chloride in the concrete used in the project, which when in contact with water, leads to corrosion of steel reinforcement. The external experts advised that with the required repair and maintenance framework, the building is expected to perform as per its intended design life. Accordingly, an estimated amount of ₹ 155.00 crore towards repair, maintenance, customer claims, or any ancillary costs has been provided in Other Expenses. GPDL has also made an offer to buy back units or to provide rentals to all the unit holders of the project till completion of required Repair & maintenances.

<sup>2</sup> Other Expenses includes financial assets written off ₹ 20.83 Crore (Previous Year: ₹ 47.39 Crore).

## Note 36: Earnings Per Share

Basic EPS amounts are calculated by dividing the profit for the year attributable to equity holders of the Company by the weighted average number of Equity shares outstanding during the year.

Diluted EPS amounts are calculated by dividing the profit attributable to equity holders of the Company by the weighted average number of Equity shares outstanding during the year plus the weighted average number of Equity shares that would be issued on conversion of all the dilutive potential Equity shares into Equity shares.

		Amount ₹ in Crore
Particulars		Year ended
	March 31, 2024	March 31, 2023
Calculation of weighted average number of equity shares - Basic		
(i) Number of equity shares at the beginning of the year (in units)	336,638,257	336,584,313
(ii) Number of equity shares issued during the year (in units)	52,484	53,944
(iii) Number of equity shares outstanding at the end of the year (in units)	336,690,741	336,638,257
(iv) Weighted average number of equity shares outstanding during the year (in units)	336,676,501	336,624,771
Calculation of weighted average number of equity shares - Diluted		
(i) Number of potential equity shares at the beginning of the year (in units)	336,747,687	336,692,382
(ii) Effect of Dilution/ Share based payments	65,016	55,305
(iii) Number of potential equity shares at the end of the year (in units)	336,812,703	336,747,687
(iv) Weighted average number of potential equity shares outstanding during the year (in units)	336,806,014	336,740,889
Net Profit Attributable to Owners of the Company	59.97	974.78
Earnings per share attributable to owners of the Company		
(i) Basic Earnings Per Share of ₹ 1 each	1.78	28.96
(ii) Diluted Earnings Per Share of ₹ 1 each	1.78	28.95
	Calculation of weighted average number of equity shares - Basic  (i) Number of equity shares at the beginning of the year (in units)  (ii) Number of equity shares issued during the year (in units)  (iii) Number of equity shares outstanding at the end of the year (in units)  (iv) Weighted average number of equity shares outstanding during the year (in units)  Calculation of weighted average number of equity shares - Diluted  (i) Number of potential equity shares at the beginning of the year (in units)  (ii) Effect of Dilution/ Share based payments  (iii) Number of potential equity shares at the end of the year (in units)  (iv) Weighted average number of potential equity shares outstanding during the year (in units)  Net Profit Attributable to Owners of the Company  Earnings per share attributable to owners of the Company  (i) Basic Earnings Per Share of ₹ 1 each	Calculation of weighted average number of equity shares - Basic  (i) Number of equity shares at the beginning of the year (in units) 336,638,257  (ii) Number of equity shares issued during the year (in units) 52,484  (iii) Number of equity shares outstanding at the end of the year (in units) 336,690,741  (iv) Weighted average number of equity shares outstanding during the year (in units) 336,676,501  Calculation of weighted average number of equity shares - Diluted  (i) Number of potential equity shares at the beginning of the year (in units) 336,747,687  (ii) Effect of Dilution/ Share based payments 65,016  (iii) Number of potential equity shares at the end of the year (in units) 336,812,703  (iv) Weighted average number of potential equity shares outstanding during the year (in units) 336,806,014  Net Profit Attributable to Owners of the Company 59.97  Earnings per share attributable to owners of the Company  (i) Basic Earnings Per Share of ₹ 1 each 1.78

### Note 37 : Contingent Liabilities

				Amount ₹ in Crore
Part	Particulars		As at March 31, 2024	As at March 31, 2023
I	Clai	ms against the Group not acknowledged as debts		
	(a)	Excise duty / Service Tax demands relating to disputed classification, post manufacturing expenses, assessable values, etc. which the Group has contested and is in appeal at various levels.	254.50	294.35
	(b)	Customs Duty demands relating to lower charge, differential duty, classification, etc.	14.28	13.03
	(c)	Sales Tax demands relating to purchase tax on Branch Transfer / disallowance of high seas sales, etc. at various levels.	77.83	84.30
	(d)	GST demands relating to issues pertaining to CENVAT credit transition to GST. The said amount includes up-to-date interest.	370.31	11.98
	(e)	Octroi demand relating to classification issue on import of Palm Stearine and interest thereon.	0.29	0.29
	(f)	Stamp duties claimed on certain properties which are under appeal by the Group.	1.82	1.82
	(g)	Income tax demands relating to disallowance against sec. 14A in respect of exempt income, Depreciation on Land/ rights in Land of Godrej One etc. against which the Group has preferred appeals.	191.05	169.02
	(h)	Industrial relations matters under appeal.	0.51	0.43
	(i)	Claims not acknowledged as debts represent cases filed by parties in the Consumer forum, Civil Court and High Court and disputed by the Group as advised by our advocates. In the opinion of the management the claims are not sustainable.	587.24	515.07
	(j)	Demand of Arrears of Rent / Compensation by Mumbai Port Trust Authority (refer note 5 below)	175.07	159.58
	(k)	Others	4.00	4.12

### Note 37: Contingent Liabilities (Continued)

	A			
Par	Particulars		As at March 31, 2023	
Ш	Surety Bonds / Guarantees	,	,	
	<ul> <li>(a) Surety Bonds given by the Holding Company in respect of refund received from excise authority for exempted units of associate company (refer Note 1 below)</li> </ul>	31.65	31.65	
	(b) Bonds issued by Group on behalf of related party	1.21	1.21	
	(c) Guarantees given by Bank, counter guaranteed by the Group	264.59	177.64	
	(d) Guarantees given by the Group relating to Joint Ventures	23.64	34.46	
Ш	Contingent liabilities relating to interest in Associates	110.32	205.95	

#### Notes

- (1) The Corporate surety bond of ₹ 31.65 crore (previous year ₹ 31.65 crore) is in respect of refund received from excise authority for exempted units (North East) of Godrej Consumer Products Limited, an associate company.
- (2) The Group has reviewed all its pending litigations and proceedings and has adequately provided for where provisions are required and disclosed as contingent liabilities where applicable, in its financial statements. The Group does not expect the outcome of these proceedings to have a materially adverse effect on its financial results.
  - It is not practicable to estimate the timings of cash outflows, if any, in respect of the above pending resolution of the respective proceedings as it is determinable only on receipt of judgements/decisions pending with various forums/authorities.
- (3) The Hon'ble Supreme Court of India ("SC") by its judgement dated February 28, 2019, in the case of RPFC, West Bengal v/s Vivekananda Vidyamandir and others, clarified the principles based on which allowances paid to the employees should be identified for inclusion in basic wages for the purposes of computation of Provident Fund contribution. Subsequently, a review petition against this decision was filed and the SC reiterated its decision given in the above referred judgment.
  - In view of the management, the liability pertaining to Godrej Properties Limited and its subsidiaries for the period from date of the SC judgement to March 31, 2019 is not significant and has been provided in the consolidated financial statements. Further, the impact for the past period, if any, is not ascertainable and consequently no effect has not been given in the accounts.
- (4) The National Green Tribunal, Principal Bench, New Delhi (the "NGT") has on July 30, 2021 pronounced an order ("Order") against, *inter alia*, Godrej Properties Limited (a subsidiary Company) and its joint venture company viz Wonder Projects Development Private Limited ("WPDPL") in respect of matter challenging the environmental clearance granted in relation to project being developed by WPDPL in Bengaluru. WPDPL has challenged the said order before the Hon'ble Supreme Court. The Supreme Court has on August 26, 2021 directed the parties to maintain status quo. The subsidiary company is confident of the merits and compliances in the said case.
- (5) The Company had received a notice from a Lessor demanding differential rent amounting to ₹ 175.07 crores upto March 31, 2024, for certain plots of land situated at Wadala. The Company has filed detailed replies denying any liability to pay such differential lease rental. Management has obtained legal advice, basis which, the Company believes that it has a very strong case and accordingly, no provision for the same has been made in the financial statements but has been considered as a contingent liability.

#### Note 38: Commitments

Par	ticulars	As at March 31, 2024	As at March 31, 2023	
I	Estimated amount of contracts remaining to be executed on capital account (net of advances) and not provided for.	263.87	467.51	
П	Outstanding Export Obligation under EPCG Scheme	0.49	0.49	
Ш	Uncalled liability on partly paid shares / debentures (*)	0.00	0.00	
IV	Undisbursed commitments in respect of the loan agreements in relation to Financing business	3,516.51	2,589.07	
V	Commitments relating to interest in Associates	67.02	17.48	

<sup>\*</sup> Amount less than ₹ 0.01 crore

#### Notes

- One of the Subsidiary Company enters into construction contracts for Civil, Elevator, External Development, MEP work etc. with its vendors. The total amount payable under such contracts will be based on actual measurements and negotiated rates, which are determinable as and when the work under the said contracts are completed.
- 2 One of the Subsidiary Company entered into development agreements with owners of land for development of projects. Under the agreements the Group is required to pay certain payments/ deposits to the owners of the land and share in built up area/ revenue from such developments in exchange of undivided share in land as stipulated under the agreements.

Note 39: Information on Subsidiaries, Joint Ventures and Associates:

(a) The subsidiary Companies considered in the Consolidated Financial Statements are :

Sr.	Name of the Company		Percentage of Holding	
No.		business / Country of incorporation	As at March 31, 2024	As at March 31, 2023
	Subsidiaries of Godrej Industries Limited			
1	Godrej Agrovet Limited	India	64.88%	64.90%
2	Godrej Properties Limited (refer note 1 below)	India	47.34%	47.34%
3	Godrej Capital Limited	India	89.48%	87.23%
4	Godrej International Limited	Isle of Man	100%	100%
5	Godrej International Trading & Investments Pte. Ltd.	Singapore	100%	100%
6	Godrej One Premises Management Private Limited	India	58%	58%
7	Godrej Industries Limited Employee Stock Option Trust (dissolved w.e.f. October 03, 2023)	India	NA	100%
	Subsidiaries of Godrej Agrovet Limited			
8	Godvet Agrochem Limited	India	100%	100%
9	Astec Lifesciences Limited	India	64.77%	64.77%
10	Behram Chemicals Private Limited	India	65.63%	65.63%
11	Comercializadora Agricola Agroastrachem Cia Ltda	Columbia	100%	100%
12	Creamline Dairy Products Limited	India	51.91%	51.91%
13	Godrej Maxximilk Private Limited	India	100%	100.00%
14	Godrej Tyson Foods Limited	India	51.00%	51.00%
	Subsidiaries of Godrej Capital Limited			
15	Godrej Housing Finance Limited	India	100%	100%
16	Godrej Finance Limited	India	100%	100%
17	Godrej Capital Limited Employee Stock Option Trust	India	100%	100%
	Subsidiaries of Godrej Properties Limited			
18	Godrej Projects Development Limited	India	100%	100%
19	Godrej Garden City Properties Private Limited	India	100%	100%
20	Godrej Hillside Properties Private Limited	India	100%	100%
21	Godrej Home Developers Private Limited	India	100%	100%
22	Godrej Prakriti Facilities Private Limited	India	100%	100%
23	Prakritiplaza Facilities Management Private Limited	India	100%	100%
24	Godrej Highrises Properties Private Limited	India	100%	100%
25	Godrej Genesis Facilities Management Private Limited	India	100%	100%
26	Citystar InfraProjects Limited	India	100%	100%
27	Godrej Residency Private Limited	India	50.01%	50.01%
28	Godrej Properties Worldwide Inc., USA (Dissolved w.e.f. February 02, 2024)	USA	N.A.	100%
29	Godrej Precast Construction Private Limited	India	100%	100%
30	Godrej Green Woods Private Limited	India	100%	100%
31	Godrej Realty Private Limited	India	100%	100%
32	Godrej Living Private Limited	India	100%	100%
33	Ashank Land & Building Private Limited (w.e.f. May 19, 2022)	India	100%	100%
34	Godrej Home Constructions Limited (w.e.f March 29, 2023)	India	100%	74%
35	Wonder City Buildcon Private Limited (w.e.f March 29, 2023)	India	100%	74%
36	Godrej Skyline Developers Private Limited (w.e.f September 28, 2023)	India	93%	44%
37	Godrej Real Estate Distribution Company Private Limited (w.e.f July 20, 2023)	India	100%	N.A.
	Limited Liability Partnership (LLP) (held through Godrej Properties Limited)			

Note 39: Information on Subsidiaries, Joint Ventures and Associates: (Continued)

Sr. No.	Name of the Company	Place of	Percentage of Holding	
		business / Country of incorporation	As at March 31, 2024	As at March 31, 2023
1	Godrej Highrises Realty LLP	India	100%	100%
2	Godrej Project Developers & Properties LLP	India	100%	100%
3	Godrej Skyview LLP	India	100%	100%
4	Godrej Green Properties LLP	India	100%	100%
5	Godrej Projects (Soma) LLP	India	100%	100%
6	Godrej Athenmark LLP	India	100%	100%
7	Godrej City Facilities Management LLP	India	100%	100%
8	Godrej Florentine LLP	India	100%	100%
9	Godrej Olympia LLP	India	100%	100%
10	Godrej Buildwell Projects LLP (formerly known as Godrej Construction Projects LLP)	India	100%	100%
11	Oasis Landmarks LLP	India	51%	51%
12	Ashank Facility Management LLP	India	100%	100%
13	Maan-Hinje Township Developers LLP (w.e.f Mar 29, 2023)	India	99%	99%
14	Godrej Reserve LLP (w.e.f Oct 1, 2022)	India	99.80%	99.80%
15	Ashank Realty Management LLP	India	100%	100%
16	Godrej Property Developers LLP (Subsidiary upto February 29, 2024)	India	NA	NA
17	Dream World Landmarks LLP (w.e.f September 30, 2023)	India	40%	40%
18	Caroa Properties LLP (w.e.f Mar 28, 2024)	India	57.59%	35%
19	Godrej Vestamark LLP (w.e.f June 23, 2023)	India	100%	58%

#### Note

The equity holding of the Company in Godrej Properties Limited is 47.34%. The Company (GIL) has power and de facto control over Godrej Properties Limited (GPL) (even without overall majority of shareholding and voting power). Accordingly, GIL continues to consolidate GPL as a subsidiary.

Note 39: Information on Subsidiaries, Joint Ventures and Associates: (Continued)

(b) Interests in Joint Ventures :

Sr. No.	Name of the Company	Place of	Percentage of Holding	
		business / Country of incorporation	As at March 31, 2024	As at March 31, 2023
(I) Co	mpanies			
	Joint Venture partner of Godrej Agrovet Limited			
1	ACI Godrej Agrovet Private Limited	Bangladesh	50%	50%
2	Omnivore India Capital Trust	India	9.62%	9.62%
3	Al Rahaba International Trading Limited Liability Company (liquidated w.e.f. April 18, 2023)	Abu Dhabi	-	24%
	Joint Venture partner of Godrej Properties Limited			
1	Godrej Redevelopers (Mumbai) Private Limited	India	51.00%	51.00%
2	Wonder City Buildcon Private Limited (Classified as Joint Venture upto Mar 29, 2023)	India	NA	NA
3	Godrej Home Constructions Limited (Classified as Joint Venture upto Mar 29, 2023)	India	NA	NA
4	Godrej Greenview Housing Private Limited	India	20.00%	20.00%
5	Wonder Projects Development Private Limited	India	20.00%	20.00%
6	Godrej Real View Developers Private Limited	India	20.00%	20.00%
7	Pearlite Real Properties Private Limited	India	49.00%	49.00%
8	Godrej Skyline Developers Private Limited (Classified as Joint Venture upto September 27, 2023)	India	NA	44%
9	Godrej Green Homes Private Limited	India	50%	50%
10	Madhuvan Enterprises Private Limited	India	20%	20%
11	Godrej Macbricks Private Limited (formerly known as Ashank Macbricks Private Limited)	India	20%	20%
12	Munjal Hospitality Private Limited	India	12%	12%
13	Yujya Developers Private Limited (Merged with Madhuvan Enterprise Pvt. Ltd. w.e.f. March 27, 2023)	India	NA	NA
14	Vivrut Developers Private Limited	India	20%	20%
15	Yerwada Developers Private Limited	India	20%	20%
16	Vagishwari Land Developers Private Limited	India	20%	20%
17	Crystalline Home Developers Private Limited (w.e.f. September 5, 2023 upto December 1, 2023)	India	NA	NA

Sr. No.	Name of the Company	Place of business / Country of	Percentage of Holding		Percentage of Voting Rights	
		incorporation	As at	As at	As at	As at
			March 31, 2024	March 31, 2023	March 31, 2024	March 31, 2023
(II) L	imited Liability Partnership (LLP)					
1	Godrej Property Developers LLP (Joint	India	NA	32%	NA	50%
	Venture upto February 06, 2024)					
2	Mosiac Landmarks LLP	India	1%	1%	66.67%	66.67%
3	Dream World Landmarks LLP	India	40%	40%	66.67%	66.67%
	(Classified as Joint Venture upto					
	September 29, 2023)					
4	Oxford Realty LLP	India	35%	35%	51%	51%

Note 39: Information on Subsidiaries, Joint Ventures and Associates: (Continued)

Sr. No.	Name of the Company	Place of business / Country of	Percentage of Holding		Percentage of Voting Rights	
		incorporation	As at	As at	As at	As at
			March 31, 2024	March 31, 2023	March 31, 2024	March 31, 2023
5	Godrej SSPDL Green Acres LLP	India	37%	37%	66.67%	66.67%
6	M S Ramaiah Ventures LLP	India	50.05%	49.50%	100%	51%
7	Caroa Properties LLP (Classified as	India	NA	35%	NA	66.67%
	Joint Venture upto March 27, 2024)					
8	Godrej Housing Projects LLP	India	50%	50%	51%	51%
9	Godrej Amitis Developers LLP	India	46%	46%	50%	50%
	(formerly known as Amitis Developers					
	LLP)					
10	A R Landcraft LLP	India	40%	40%	50%	50%
11	Prakhhyat Dwellings LLP	India	50%	50%	50%	50%
12	Godrej Highview LLP	India	40%	40%	50%	50%
13	Godrej Irismark LLP	India	50%	50%	50%	50%
14	Godrej Projects North Star LLP	India	55%	55%	50%	50%
15	Godrej Developers & Properties LLP	India	37.50%	37.50%	50%	50%
16	Roseberry Estate LLP	India	49%	49%	50%	50%
17	Suncity Infrastructures (Mumbai) LLP	India	60%	60%	50%	50%
18	Godrej Reserve LLP (Classified as Joint Venture upto Sep 30, 2022)	India	NA	NA	NA	NA
19	Maan-Hinje Township Developers LLP (Classified as Joint Venture upto Mar 28, 2023)	India	NA	NA	NA	NA
20	Mahalunge Township Developers LLP	India	40%	40%	40%	40%
21	Godrej Vestamark LLP (Classified as	India	NA	58%	NA	50%
	Joint Venture upto June 22, 2023)					
22	Manyata Industrial Parks LLP	India	1%	1%	50%	50%
23	Godrej Odyssey LLP	India	55%	55%	50%	33.33%
24	Universal Metro Properties LLP	India	49%	49%	50%	50%
25	Embellish Houses LLP	India	50%	50%	50%	50%
26	Manjari Housing Projects LLP	India	40%	40%	40%	40%
27	Godrej Projects North LLP	India	50.10%	50.10%	100%	100%

## (c) Investment in Associates :

Sr. No.	Name of the Company	Country of Incorporation	Percentage of Holding	
			As at March 31, 2024	As at March 31, 2023
1	Godrej Consumer Products Limited	India	23.74%	23.74%
2	Personalitree Academy Limited	India	25.49%	25.49%
3	Al Rahaba International Trading LLC (Associate of Godrej Agrovet Limited)	U.A.E	NA	24%

#### Note 40: Disclosures of Joint Ventures and Associates

#### 1 Equity accounted investees

Financial information of Joint Ventures and Associates that are material to the Group is provided below:

Amount ₹ in Crore

Name of the entity	Place of business / Country of	% of ownership interest	Relationship	Accounting method	Carrying	Amounts
	incorpora- tion				March 31, 2024	March 31, 2023
Godrej Consumer Products Limited	India	23.74%	Associate	Equity method	3,986.34	4,275.94
ACI Godrej Agrovet Private Limited	Bangladesh	50%	Joint Venture	Equity method	139.12	106.62
Al Rahaba International Trading	U.A.E	24%	Associate	Equity method	-	-
Limited Liability Company (liquidated						
w.e.f. April 18, 2023)						
Personalitree Academy Ltd.	India	25.49%	Associate	Equity method	-	-
Roseberry Estate LLP	India	49.00%	Joint Venture	Equity method	58.86	-
Total equity accounted investments					4,184.32	4,382.56
Omnivore India Capital Trust	India		Investment	Equity method	12.80	34.81
			entity & Joint			
			venture			

2 Summary financial information of material Joint Venture and Associates not adjusted for the percentage ownership held by the Company, is as follows:

						ount ₹ in Crore
Particulars	Godrej Consu Lim	mer Products ited	ACI Godrej Ag Lim		Roseberry Estate LLP	Godrej Greenview Housing Private Limited
	As at March 31, 2024	As at March 31, 2023	As at March 31, 2024	As at March 31, 2023	As at March 31, 2024	As at March 31, 2023
Ownership	23.74%	23.74%	50%	50%	49%	20%
Cash and cash equivalent	407.78	357.62	64.07	16.47	317.76	135.24
Other current assets	5,145.71	5,448.35	505.58	374.14	626.30	315.16
Total current assets	5,553.49	5,805.97	569.65	390.61	944.06	450.40
Total non-current assets	12,942.40	11,692.80	236.16	220.67	0.07	7.97
Total assets	18,495.89	17,498.77	805.81	611.28	944.13	458.36
Current liabilities						
Financial liabilities (excluding trade payables and provisions)	3,530.39	1,149.24	150.76	80.12	156.62	91.69
Other liabilities	2,059.95	2,142.07	332.34	274.22	682.83	308.03
Total current liabilities	5,590.34	3,291.31	483.10	354.34	839.45	399.72
Non Current liabilities						
Financial liabilities (excluding trade payables and provisions)	35.83	246.73	48.16	45.79	-	-
Other liabilities	271.15	166.50	-	-	0.13	-
Total non current liabilities	306.98	413.23	48.16	45.79	0.13	-
Total liabilities	5,897.32	3,704.54	531.26	400.13	839.58	399.72
Net assets	12,598.57	13,794.23	274.55	211.15	104.55	58.65
Groups' share of net assets	2,991.21	3,275.09	137.28	105.58	51.23	11.73
Adjustment on Consolidation	-	-	1.84	1.04	7.63	(11.73)
Carrying amount of interest in Associate / Joint Venture	3986.34*	4275.95*	139.12	106.62	58.86	-

<sup>\*</sup>Carrying amount of interest in Associate includes certain investment purchased from open markets, accordingly the same is higher than the Groups' share of net assets.

Note 40: Disclosures of Joint Ventures and Associates (Continued)

Amount ₹ in Crore

Particulars	Mahalunge Township Developers LLP	Godrej Green Homes Pvt Ltd	Oxford Realty LLP	Godrej Irismark LLP	Godrej Project North Star LLP	Manjari Housing Projects LLP
	As at March 31, 2023	As at March 31, 2023	As at March 31, 2023	As at March 31, 2023	As at March 31, 2023	As at March 31, 2023
Ownership	40%	50%	35%	50%	55%	40%
Cash and cash equivalent	199.70	6.47	20.89	63.69	110.52	32.88
Other current assets	1,075.76	73.13	185.59	69.85	103.99	790.12
Total current assets	1,275.46	79.60	206.48	133.54	214.51	823.00
Total non-current assets	100.72	1,268.10	5.22	1.81	22.13	36.42
Total assets	1,376.19	1,347.70	211.70	135.35	236.64	859.42
Current liabilities						
Financial liabilities (excluding trade payables and provisions)	6.10	59.26	116.89	96.61	0.59	74.40
Other liabilities	1,046.15	29.43	70.95	69.71	165.45	519.61
Total current liabilities	1,052.26	88.69	187.84	166.32	166.04	594.01
Non Current liabilities						
Financial liabilities (excluding trade payables and provisions)	-	-	-	-	-	-
Other liabilities	0.64	1,297.31	-	-	-	-
Total non current liabilities	0.64	1,297.31	-	-	-	-
Total liabilities	1,052.90	1,386.00	187.84	166.32	166.04	594.01
Net assets	323.29	(38.30)	23.86	(30.97)	70.60	265.41
Groups' share of net assets	290.35	(19.15)	8.35	(15.49)	38.83	218.51
Adjustment on Consolidation	(69.52)	50.87	3.93	15.49	(0.27)	(54.58)
Carrying amount of interest in Associate / Joint Venture	220.83	31.72	12.28	-	38.56	163.93

Summarised statement of profit and loss of material joint ventures and associates

Particulars	Godrej Consu Lim		ACI Godrej A Lim	grovet Private ited	Roseberry Estate LLP	Godrej Greenview Housing Private Limited
	Year ended March 31, 2024	Year ended March 31, 2023	Year ended March 31, 2024	Year ended March 31, 2023	Year ended March 31, 2024	Year ended March 31, 2023
Total Income	14,225.07	13,412.01	1,954.02	1,946.70	1,722.14	487.34
Depreciation and amortisation	240.96	236.29	27.03	26.93	0.34	0.01
Interest expense	296.37	175.74	(29.34)	(16.08)	15.11	19.66
Expenses other than above	11,152.64	10,885.51	-	-	1,337.93	459.85
Income tax expense	758.78	430.27	(26.27)	(12.52)	146.48	0.08
Profit / (Loss) for the year	(560.55)	1,702.46	131.20	65.77	222.28	7.74
Other comprehensive income	(134.34)	553.05	1.56	0.02	-	-
Total comprehensive income	(694.89)	2,255.51	132.76	65.79	222.28	7.74
Group's share of profit as per JV / Associate Books	(133.09)	404.21	65.60	32.89	106.30	1.55
Add: Adjustments on Consolidation	-	-	-	-	-	-
Group's share of profit	(133.09)	404.21	65.60	32.89	106.30	1.55
Group's share of Other comprehensive income	(31.90)	131.31	0.78	0.01	-	-
Group's share of Total comprehensive income	(164.98)	535.51	66.38	32.90	106.30	1.55

Note 40: Disclosures of Joint Ventures and Associates (Continued)

Amount ₹ in Crore

Particulars	Mahalunge Township Developers LLP	Godrej Green Homes Pvt Ltd	Manjari Housing Projects LLP	Oxford Realty LLP	Godrej Irismark LLP	Godrej Project North Star LLP
	Year ended March 31, 2023	Year ended March 31, 2023	Year ended March 31, 2023	Year ended March 31, 2023	Year ended March 31, 2023	Year ended March 31, 2023
Total income	609.43	82.95	356.89	421.32	432.91	583.33
Depreciation and amortisation	2.44	63.75	1.04	0.10	0.15	0.30
Interest expense	18.41	124.58	10.79	1.82	10.18	0.32
Expenses other than above	593.00	30.74	335.23	367.97	410.39	443.40
Income tax expense	(1.61)	-	(9.65)	21.66	5.62	47.52
Profit / (Loss) for the year	(2.80)	(136.12)	19.48	29.76	6.57	91.80
Other comprehensive income	-		-			
Total comprehensive income	(2.80)	(136.12)	19.48	29.76	6.57	91.80
Group's share of profit as per JV / Associate Books	(1.12)	(68.06)	7.79	10.42	3.29	50.49
Add: Adjustments on Consolidation	_	-	-	_	-	-
Group's share of profit	(1.12)	(68.06)	7.79	10.42	3.29	50.49
Group's share of Other comprehensive income	-	-	-	_	-	
Group's share of Total comprehensive income	(1.12)	(68.06)	7.79	10.42	3.29	50.49

Aggregate information for those joint ventures and associate that are not material to the Group are as under:

(i) Investment In Joint Ventures by Godrej Properties Limited (a subsidiary company)

	Am	ount ₹ in Crore
Particulars	Year ended March 31, 2024	Year ended March 31, 2023
Carrying amount of Investment in Joint Ventures	711.27	389.21
Loss For the Year	(154.56)	(196.86)
Other Comprehensive Income for the year	-	-
Total Comprehensive Income	(154.56)	(196.86)
Group's share of total comprehensive income	(78.56)	(45.08)

(ii) Net Asset of Omnivore India Capital Trust and group's share [(joint venture of Godrej Agrovet Limited (a subsidiary Company)]

	ount ₹ in Crore	
Particulars	As at March 31, 2024	As at March 31, 2023
Net Assets	133.13	361.63
Groups' share of net assets (in %)	9.62%	9.62%
Groups' share of net assets (Amount)	12.80	34.81

₹ 0.00 represents amount less than ₹ 0.01 crore

Note 41: Financial Information of subsidiaries that have material non-controlling interests

1 Subsidiaries that have material non-controlling interests is provided below:

Name of the entity	Place of business / country of	Ownership interest held by the group		Ownership interest held by non-controlling interest		Principal activities
	incorporation	As at March 31, 2024	As at March 31, 2023	As at March 31, 2024	As at March 31, 2023	
Godrej Agrovet Limited	India	64.88%	64.90%	35.12%	35.10%	Animal Feeds, Agri Inputs, Vegetable Oil, Dairy, Integrated Poultry business, Cultivation of Seeds
Godrej Properties Limited	India	47.34%	47.34%	52.66%	52.66%	Estate and Property Development
Godrej Capital Limited	India	89.48%	87.23%	10.52%	12.77%	Housing Finance

<sup>2</sup> The following table summarises Financial Information of subsidiaries that have material non-controlling interests, before any inter-company eliminations

(i) Summarised Statement of Profit and Loss

Amount ₹ in Crore

Particulars	Godrej Agro	Godrej Agrovet Limited Godrej Properties Lim		erties Limited	ed Godrej Capital Limited		
	Year ended	Year ended	Year ended	Year ended	Year ended	Year ended	
	March 31, 2024	March 31, 2023	March 31, 2024	March 31, 2023	March 31, 2024	March 31, 2023	
Total Income	9,601.87	9,481.18	4,334.22	3,039.00	889.19	346.91	
Profit for the year	359.45	295.36	747.06	620.60	50.03	(31.12)	
Other Comprehensive Income	(1.63)	(4.69)	(1.30)	1.13	(0.62)	(0.04)	
Profit allocated to non-	126.07	112.82	403.73	350.13	5.38	(3.99)	
controlling interests							
OCI allocated to non-	(0.84)	1.74	0.66	0.59	(0.07)	(0.01)	
controlling interests							
Dividends paid to non-	64.12	65.81	-	-	-	-	
controlling interests							

(ii) Summarised Balance Sheet

Particulars	Godrej Agrovet Limited Godrej Properties Limited			erties Limited	Godrej Cap	ital Limited
	As at	As at	As at	As at	As at	As at
	March 31, 2024	March 31, 2023	March 31, 2024	March 31, 2023	March 31, 2024	March 31, 2023
Non-current liabilities	589.18	364.37	2,701.48	31.99	5,224.12	4,112.26
Current liabilities	2,192.97	2,377.98	22,731.94	13,786.16	3,592.43	962.69
	2,782.15	2,742.35	25,433.41	13,818.15	8,816.55	5,074.95
Non-current assets	3,419.40	3,180.46	3,284.71	2,932.79	9,057.28	5,092.35
Current assets	2,283.87	2,305.49	32,450.15	20,172.51	2,214.26	1,437.64
	5,703.27	5,485.96	35,734.86	23,105.30	11,271.54	6,529.99
Net assets	2,921.12	2,743.60	10,301.45	9,287.15	2,454.99	1,455.04
Net assets attributable to non- controlling interest	1,288.20	1,226.80	5,571.24	4,901.41	258.29	187.03

#### Note 41: Financial Information of subsidiaries that have material non-controlling interests (Continued)

#### (iii) Summarised Cash Flow

Amount ₹ in Crore

Particulars	Godrej Agrovet Limited		Godrej Prope	erties Limited	Godrej Capital Limited	
	Year ended	Year ended	Year ended	Year ended	Year ended	Year ended
	March 31, 2024	March 31, 2023	March 31, 2024	March 31, 2023	March 31, 2024	March 31, 2023
Cash flows from(used in)	678.00	874.02	(692.57)	(2,860.64)	(4,498.65)	(3,169.40)
operating activities						
Cash flows from(used in)	(327.34)	(284.25)	(2,079.76)	2,488.06	103.03	(214.53)
investing activities						
Cash flows from(used in)	(327.62)	(594.41)	3,257.95	832.22	4,041.70	3,891.46
financing activities						
Net increase /(decrease) in	23.04	(4.64)	485.62	459.64	(353.92)	507.53
cash and cash equivalents						

#### Note 42: Goodwill

The Goodwill arises from the Group's Cash Generating Units as follows:

Amount ₹ in Crore

Particulars	As at	As at
	March 31, 2024	March 31, 2023
CGUs of Godrej Agrovet Limited	480.6	480.61
CGUs of Godrej Properties Limited	193.70	193.70
CGUs of Godrej Capital Limited	298.5 <sup>-</sup>	298.51
	972.82	972.82

#### 1 Godrej Agrovet Limited

The recoverable amount of this CGU is the higher of its fair value less cost to sell and its value in use. The goodwill allocated to Agrovet business pertains to a listed entity and accordingly, the fair value of the CGU is determined based on market capitalisation (level 1 fair value).

#### 2 Godrej Properties Limited

The recoverable amount of this CGU is the higher of its fair value less cost to sell and its value in use. The goodwill allocated to estate & property development pertains to a listed entity and accordingly, the fair value of the CGU is determined based on market capitalisation (level 1 fair value).

#### 3 Godrej Capital Limited

During the previous year Godrej Capital Limited (subsidiary of the Company) has recognised goodwill of ₹ 294.50 crore for the cash generating unit (CGU) of housing financial services. The recoverable amount of the CGU of housing financial services is determined on the basis of its value-in-use calculations. The management has used five year period for calculating value in use.

#### Note 43: Income Tax Expense

I Tax Expense relating to continuing operations recognised in the Consolidated Statement of Profit and Loss

Amount ₹ in Crore

Particulars	Year ended	Year ended
	March 31, 2024	March 31, 2023
Current Income Tax	313.24	277.00
Adjustments in respect of earlier years	(4.64)	0.92
Deferred Income Tax Liability / (Asset), net		
Origination and reversal of temporary differences	69.92	(9.65)
Adjustments in respect of earlier years	2.05	3.63
Mat Credit (Utilisation)/Entitlement	-	-
Recognition of previously unrecognised tax losses	(11.29)	(11.96)
Deferred Tax Expense	60.68	(17.98)
Tax Expense For the Year	369.28	259.94

II Amounts recognised in other comprehensive income

Amount ₹ in Crore

Particulars	Year ended March 31, 2024	Year ended March 31, 2023
Items that will not be reclassified to profit or loss		
Tax on remeasurements of defined benefit liability (asset)	0.96	1.08
Tax on effective portion of gains and loss on hedging instruments in a cash flow hedge	0.14	(0.02)
	1.10	1.06

III Reconciliation of effective tax rate

Particulars	Year ended	Year ended
	March 31, 2024	March 31, 2023
Profit Before Tax	964.44	1,680.58
Tax using the Company's domestic tax rate	236.33	421.41
Tax effect of		
Tax impact of income not subject to tax	(17.24)	(12.10)
Tax effects of amounts which are not deductible for taxable income	0.84	7.02
Previously unrecognised tax losses and unabsorbed depreciation now recouped to reduce	23.22	(40.42)
deferred tax expense		
Deferred tax assets not recognized because realization is not probable	41.66	(2.02)
Change in recognised deductible temporary differences	18.44	3.39
Adjustment for current tax of prior years	(6.53)	4.56
Tax on share of loss/(profit) of equity accounted investees	74.58	(71.34)
MAT credit of previous year reversed in current year	-	-
Effect of different tax rate	5.75	(4.63)
Effect of change in tax rate	3.32	(23.89)
Others	(11.08)	(15.26)
	369.28	259.94

Note 44: Movement in deferred tax balances

Amount ₹ in Crore	

Particulars	Deferred tax asset March 31, 2023	Deferred tax liability March 31, 2023	Net balance March 31, 2023	Recog- nised in profit or loss	Tax for earlier years	Recog- nised in OCI	Acquired through business combina- tion	Net balance March 31, 2024	Deferred tax asset March 31, 2024	Deferred tax liabil- ity March 31, 2024
Property, plant and equipment	(205.32)	(211.54)	(416.86)	(21.19)	(0.75)	-	1.76	(437.04)	(218.58)	(218.46)
Indexation benefit on land and shares	1.06	-	1.06	-	-	-	-	1.06	1.06	-
Investments	(6.05)	0.99	(5.07)	128.42	-	0.08	(0.02)	(133.43)	134.50	1.08
Inventories	13.07	-	13.07	15.18	-	-	-	28.25	28.25	-
Employee benefits	45.61	0.71	46.32	(25.67)	-	0.53	0.04	21.21	20.27	0.94
Equity-settled share-based payments	1.84	-	1.84	0.19	-	-	-	2.02	2.02	-
MAT Credit Entitlement	9.26	-	9.26	3.28	0.47	-	-	13.01	13.02	(0.01)
Biological Assets	(7.16)	(1.12)	(8.28)	(2.38)	-	-	-	(10.66)	(8.92)	(1.74)
Leases	0.44	9.60	10.05	(8.05)	(0.80)	-	-	1.18	0.32	0.87
Provision for Doubtful Debts / Advances	46.90	8.27	55.18	2.27	-	-	-	57.44	49.44	8.00
Brought forward Losses	112.11	0.80	112.91	40.94	(0.97)	-	37.87	190.75	164.00	26.75
Unabsorbed Depreciation	185.24	-	185.24	12.40	-	-	0.07	197.71	197.71	-
Other provisions	272.33	(38.60)	233.75	52.85	-	0.31	(0.05)	286.84	323.79	(36.95)
Tax assets (Liabilities)	469.35	(230.91)	238.44	(58.63)	(2.05)	0.92	39.67	218.35	437.88	(219.53)
Net tax assets	469.35	(230.91)	238.44	(58.63)	(2.05)	0.92	39.67	218.35	437.88	(219.53)

Amount ₹ in Crore

Particulars	Deferred tax asset March 31, 2022	Deferred tax liability March 31, 2022	Net balance March 31, 2022	Recog- nised in profit or loss	Tax for earlier years	Recog- nised in OCI	Acquired through business combina- tion	Net balance March 31, 2023	Deferred tax asset March 31, 2023	Deferred tax liability March 31, 2023
Property, plant and equipment	(174.15)	(184.80)	(358.95)	(53.70)	(4.21)	-	-	(416.86)	(205.32)	(211.54)
Indexation benefit on land and shares	1.06	-	1.06	-	-	-	-	1.06	1.06	-
Investments	(27.45)	0.19	(27.26)	21.02	-	1.19	-	(5.05)	(6.05)	0.99
Inventories	16.63	-	16.63	(3.19)	-	-	(0.38)	13.07	13.07	-
Employee benefits	52.50	2.01	54.51	(7.88)	-	(0.31)	-	46.32	45.61	0.71
Equity-settled share-based payments	1.19	-	1.19	0.65	-	-	-	1.84	1.84	-
MAT Credit Entitlement	7.02	-	7.02	2.24	-	-	-	9.26	9.26	-
Biological Assets	(7.04)	0.01	(7.03)	(1.25)	-	-	-	(8.28)	(7.16)	(1.12)
Leases	0.11	(0.32)	(0.21)	9.69	0.57	-	-	10.05	0.44	9.60
Provision for Doubtful Debts / Advances	30.83	9.61	40.44	14.73	-	-	-	55.18	46.90	8.27
Brought forward Losses	128.81	-	128.82	(15.92)	-	-	-	112.91	112.11	0.80
Unabsorbed Depreciation	154.68	-	154.68	30.56	-	-	-	185.24	185.24	-
Other provisions	241.19	(33.11)	208.09	24.67	-	1.00	-	233.75	272.33	(38.60)
Tax assets (Liabilities)	425.39	(206.42)	218.99	21.62	(3.64)	1.88	(0.38)	238.45	469.35	(230.91)
Net tax assets	425.39	(206.42)	218.99	21.62	(3.64)	1.88	(0.38)	238.45	469.35	(230.91)

The Group offsets tax assets and liabilities if and only if it has a legally enforceable right to set off current tax assets and current tax liabilities and the deferred tax assets and deferred tax liabilities relate to income taxes levied by the same tax authority.

#### Note 44: Movement in deferred tax balances (Continued)

Significant management judgment is required in determining provision for income tax, deferred income tax assets and liabilities and recoverability of deferred income tax assets. The recoverability of deferred income tax assets is based on estimates of taxable income in which the relevant entity operates and the period over which deferred income tax assets will be recovered.

Deferred tax assets are recognized for unused tax losses, unused tax credits and deductible temporary differences to the extent that it is probable that future taxable profits will be available against which they can be used. Details of unused tax losses and unused tax credit is given in note V below.

As the Group does not have any intention to dispose off investments in unlisted subsidiaries and associates in the foreseeable future, deferred tax asset on indexation benefit in relation to such investments has not been recognised.

Tax losses carried forward in respect of the Company

Amount ₹ in Crore

Particulars	As at	As at
	March 31, 2024	March 31, 2023
Expiry date		
3/31/2023	-	91.54
3/31/2024	110.09	110.09
3/31/2025	133.22	133.22
3/31/2026	119.43	119.43
3/31/2027	100.02	100.02
3/31/2028	103.87	103.87
3/31/2029	69.07	69.07
3/31/2032	79.40	-
	715.10	727.24
Unabsorbed Depreciation never expires	949.73	815.09

#### Note 45: Leases

#### 1. Right of use Assets- Cost, Accumulated Depreciation and Carrying Amount

Particulars	Leasehold	Leasehold Land	Other	Total	
	Buildings		equipments		
Cost					
As at April 01, 2022	186.82	125.51	11.66	323.99	
Additions	95.07	53.44	9.71	158.23	
Acquisition through Business Combinations	0.75	=	-	0.75	
Disposals/Other adjustments	(1.99)	(7.99)	-	(9.98)	
Balance at March 31, 2023	280.65	170.96	21.37	472.98	
Additions	58.46	8.61	3.32	70.39	
Disposals/Other adjustments	(26.32)	(4.44)	(1.97)	(32.73)	
Balance at March 31, 2024	312.79	175.13	22.72	510.64	
Accumulated depreciation and impairment					
As at April 01, 2022	84.33	13.75	8.10	106.18	
Depreciation	35.50	4.87	3.75	44.13	
Disposals/Other adjustments	(1.33)	(8.00)	-	(9.33)	
Balance at March 31, 2023	118.50	10.63	11.85	140.98	
Depreciation	49.27	5.23	5.08	59.58	
Disposals/Other adjustments	(18.11)	(0.05)	(1.98)	(20.14)	
Balance at March 31, 2024	149.65	15.81	14.95	180.43	
Carrying amounts					
Balance at March 31, 2023	162.15	160.34	9.52	332.00	
Balance at March 31, 2024	163.13	159.33	7.77	330.21	

#### Note 45 : Leases (Continued)

#### 2. Breakdown of lease expenses

Amount ₹ in Crore

Particulars	Year ended	Year ended
	March 31, 2024	March 31, 2023
Short-term lease expense	28.84	29.34
Low value lease expense	0.42	0.13
Variable lease expense	2.78	-
Total lease expense	32.04	29.47

#### 3. Cash outflow on leases

Amount ₹ in Crore

Particulars	Year ended March 31, 2024	Year ended March 31, 2023
Repayment of lease liabilities	66.81	47.67
Interest on lease liabilities	13.19	10.79
Short-term lease expense	28.84	29.34
Low value lease expense	0.42	0.13
Variable lease expenses (other than short term)	2.78	-
Total cash outflow on leases	112.04	87.93

#### 4. Maturity analysis (undiscounted amounts)

Amount ₹ in Crore

		, c
Particulars	As at March 31, 2024	As at March 31, 2023
Less than one year	75.92	62.47
One to five years	130.39	134.53
More than five years	25.42	37.24
Total undiscounted lease liabilities	231.73	234.24
Lease liabilities included in the Balance Sheet	188.43	193.88
Current	60.97	51.16
Non-Current Non-Current	127.46	142.72
Weighted average effective interest rate %	6.5% - 9%	6.5% - 9%

The above amounts include principal and interest

#### As a Lessor

#### 5. Undiscounted lease payments to be received for operating leases

Particulars	Year ended March 31, 2024	Year ended March 31, 2023
Year 1	35.57	34.43
More than 1 year and less than 5 years	63.49	54.27
Later than 5 years	-	-
Total	99.05	88.70

#### Note 46: Employee Benefits

#### I DEFINED CONTRIBUTION PLAN

#### Provident Fund:

The contributions to the Provident Fund and Family Pension Fund of certain employees are made to a Government administered Provident Fund and there are no further obligations beyond making such contributions.

#### II DEFINED BENEFIT PLAN

#### Gratuity:

The Group participates in the Employees' Group Gratuity-cum-Life Assurance Scheme of ICICI Prudential Life Insurance Co. Ltd, HDFC Standard Life Insurance Co. Ltd. and SBI Life Insurance Co. Ltd., a funded defined benefit plan for qualifying employees. Gratuity is payable to all eligible employees on death or on separation / termination in terms of the provisions of the Payment of Gratuity (Amendment) Act, 1997, or as per the Group's scheme whichever is more beneficial to the employees.

The liability for the Defined Benefit Plan is provided on the basis of a valuation, using the Projected Unit Credit Method, as at the Balance Sheet date, carried out by an independent actuary.

#### Provident Fund:

The Group manages the Provident Fund plan through a Provident Fund Trust for a majority of its employees which is permitted under The Employees' Provident Fund and Miscellaneous Provisions Act, 1952. The plan envisages contribution by the employer and employees and guarantees interest at the rate notified by the Provident Fund authority. The contribution by employer and employee, together with interest, are payable at the time of separation from service or retirement, whichever is earlier.

The Group has an obligation to fund any shortfall on the yield of the trust's investments over the administered interest rates on an annual basis. These administered rates are determined annually predominantly considering the social rather than economic factors and the actual return earned by the Group has been higher in the past years. The actuary has provided a valuation for provident fund liabilities on the basis of guidance issued by Actuarial Society of India and based on the below provided assumptions there is no shortfall as at March 31, 2024.

Amount ₹ in Crore

Particulars	March 31, 2024	March 31, 2023
Plan assets at period end, at fair value	341.24	309.10
Provident Fund Corpus	334.53	302.47
Valuation assumptions under Deterministic Approach:		
Weighted Average Yield	5.00%-8.46%	5.00%-8.42%
Weighted Average YTM	7.19%-7.20%	7.46%-8.83%
Guaranteed Rate of Interest	8.25%	8.15%

#### Pension:

The Group has Pension plan for eligible employees. The liability for the Defined Benefit Plan is provided on the basis of a valuation, using the Projected Unit Credit Method, as at the Balance Sheet date, carried out by an independent actuary.

#### Note 46: Employee Benefits (Continued)

III The amounts recognised in the Group's Consolidated financial statements as at the year end are as under:

Par	ticulars	Grat	uity	Pens	ion
		As at March 31, 2024	As at March 31, 2023	As at March 31, 2024	As at March 31, 2023
a)	Change in Present Value of Obligation				
	Present value of the obligation at the beginning of the year	108.73	103.40	0.04	0.07
	Current Service Cost	9.11	8.76	-	-
	Past Service Cost	-	-	-	-
	Interest Cost	8.03	6.61	-	-
	Contribution by Plan Participants	-	-	-	-
	Actuarial (Gain) / Loss on Obligation due to demographic assumptions	(0.07)	(3.12)	-	-
	Actuarial (Gain) / Loss on Obligation due to experience adjustments	3.58	5.67	-	-
	Actuarial (Gain) / Loss on Obligation due to financial assumptions	2.62	(1.19)	0.03	0.03
	Effect of Liability Transfer in / out	1.46	1.22	-	-
	Benefits Paid	(19.02)	(13.07)	(0.06)	(0.06)
	Acquisitions	1.02	0.45	-	-
	Present value of the obligation at the end of the year	115.47	108.73	0.01	0.04
b)	Change in Plan Assets				
	Fair value of Plan Assets at the beginning of the year	56.46	57.47	-	-
	Return on Plan Assets	2.34	(0.16)	-	-
	Actuarial (Gain) / Loss on Plan Assets	(0.28)	0.46	-	-
	Contributions by the Employer	6.77	5.66	-	-
	Interest Income	3.05	2.66	-	-
	Effect of Liability Transfer in / out	0.26	0.78	-	-
	Benefits Paid	(15.22)	(9.49)	-	-
	Fair value of Plan Assets at the end of the year	53.94	56.46	-	-
c)	Amounts Recognised in the Balance Sheet :				
	Present value of Obligation at the end of the year	115.47	108.73	-	-
	Fair value of Plan Assets at the end of the year	53.94	56.46	-	-
	Net Obligation at the end of the year	61.53	52.27	-	-
d)	Amounts Recognised in the statement of Profit and Loss :				
	Current Service Cost	9.11	8.76	-	-
	Interest cost on Obligation	8.03	6.61	-	-
	Return on Plan Assets	(2.34)	0.16	-	-
	Net Cost Included in Personnel Expenses	14.80	15.53	-	_
e)	Amounts Recognised in Other Comprehensive Income (OCI):				
	Actuarial (Gain) / Loss on Obligation For the Period	6.12	1.35		
	Return on Plan Assets, Excluding Interest Income	(0.28)	0.46		
	Net (Income) / Expense For the Period Recognised in OCI	5.84	1.81	-	-
	The cumulative amount of actuarial (gains) / losses on obligations				
	recognised in other comprehensive income as at March 31, 2024 is				
	₹ (4.50) crore (Previous Year: ₹ (3.00) crore).				
f)	Actual Return on Plan Assets	2.62	(0.62)	-	-
g)	Actuarial Assumptions				
	i) Discount Rate	7.14%- 7.19% P.A.	7.20%- 7.43% P.A.	7.19% P.A.	7.35% P.A.
	ii) Expected Rate of Return on Plan Assets	7.19% P.A.	7.35% P.A.		

Note 46: Employee Benefits (Continued)

Amount ₹ in Crore

			,	
Particulars	Grat	uity	Pension	
	As at March 31, 2024	As at March 31, 2023	As at March 31, 2024	As at March 31, 2023
iii) Salary Escalation Rate	5.30%-	5.00%-		
	14.00% P.A.	14.00% P.A.		
iv) Mortality	Indian	Indian	Indian	Indian
	Assured	Assured	Assured	Assured
	Lives	Lives	Lives	Lives
	Mortality	Mortality	Mortality	Mortality
	(2012-14)	(2012-14)	(2012-14)	(2012-14)
	Urban	Urban	Urban	Urban

The estimates of future salary increases, considered in actuarial valuation, take account of inflation, seniority, promotion and other relevant factors, such as supply and demand in the employment market.

#### IV Sensitivity analysis

Reasonably possible changes at the reporting date to one of the relevant actuarial assumptions, holding other assumptions constant, would have affected the defined benefit obligation by the amounts shown below.

Amount ₹ in Crore

Particulars	March 31,	2024	March 31	March 31, 2023	
	Increase	Decrease	Increase	Decrease	
Discount rate (1% movement)	(4.54)	4.99	(4.12)	4.56	
Future salary growth (1% movement)	5.02	(4.55)	4.56	(4.19)	
Rate of employee turnover (1% movement)	0.04	(0.26)	0.36	(0.50)	

The sensitivity analysis above have been determined based on a method that extrapolates the impact on defined benefit obligation as a result of reasonable changes in key assumptions occurring at the end of the reporting period.

#### V. Plan assets comprise the following

Amount ₹ in Crore

Particulars	March 31, 2024	March 31, 2023
Insurer managed fund (100%)	53.94	56.46

#### VI. Expected future benefit payments of Gratuity

Particulars	Amount ₹ in
	Crore
1st following year	27.98
2nd following year	13.83
3rd following year	14.81
4th following year	13.50
5th following year	12.88
Sum of Years 6 to 10	19.63
Thereafter	59.29

#### Note 46: Employee Stock Benefit Plans (Continued)

#### 1 Employee Stock Grant Scheme of Godrej Industries Limited

- (a) The Company had set up the Employees Stock Grant Scheme 2011 (ESGS) pursuant to the approval by the Shareholders at their Meeting held on January 17, 2011.
- (b) The ESGS Scheme is effective from April 1, 2011, (the "Effective Date") and shall continue to be in force until (i) its termination by the Board or (ii) the date on which all of the shares to be vested under Employee Stock Grant Scheme 2011 have been vested in the Eligible Employees and all restrictions on such Stock Grants awarded under the terms of ESGS Scheme, if any, have lapsed, whichever is earlier.
- (c) The Scheme applies to the Eligible Employees who are in whole time employment of the Company or its Subsidiary Companies. The entitlement of each employee would be decided by the Compensation Committee of the respective Company based on the employee's performance, level, grade, etc.
- (d) The total number of Stock Grants to be awarded under the ESGS Scheme are restricted to 25,00,000 (Twenty Five Lac) fully paid up equity shares of the Company. Not more than 5,00,000 (Five Lac) fully paid up equity shares or 1% of the issued equity share capital at the time of awarding the Stock Grant, whichever is lower, can be awarded to any one employee in any one year.
- (e) The Stock Grants shall vest in the Eligible Employees pursuant to the ESGS Scheme in the proportion of 1/3rd at the end of each year from the date on which the Stock Grants are awarded for a period of three consecutive years, or as may be determined by Compensation Committee, subject to the condition that the Eligible Employee continues to be in employment of the Company or the Subsidiary company as the case may be.
- (f) The Eligible Employee shall exercise her / his right to acquire the shares vested in her / him all at one time within 1 month from the date on which the shares vested in her / him or such other period as may be determined by the Compensation Committee.
- (g) The Exercise Price of the shares has been fixed at Re. 1 per share. The fair value of the employee share options has been measured using the Black-Scholes Option Pricing Model and charged to the Statement of Profit and Loss. The value of the options is treated as a part of employee compensation in the financial statements and is amortised over the vesting period.

Following table lists the average inputs to the model used for the plan for the year ended March 31, 2024:

Particulars	Year ended March 31, 2024	Year ended March 31, 2023	Description of the Inputs used
Dividend yield %	0.00%	0.00%	Dividend yield of the options is based on recent dividend activity.
Expected volatility %	8.12%-11.8%	10%-13%	Expected volatility of the option is based on historical volatility, during a period equivalent to the option life, of the observed market prices of the Company's publicly traded equity shares.
Risk free Interest rate %	6.82% to 6.87%	5.9% to 6.8%	Risk-free interest rates are based on the government securities yield in effect at the time of the grant.
Expected life of share options	1 to 3 years	1 to 3 years	-
Weighted Average Market price on date of granting the options	459.70	433.65	

#### Note 46: Employee Stock Benefit Plans (Continued)

(h) The Status of the above plan is as under:

Particulars	Num	bers		
	Year ended March 31, 2024	Year ended March 31, 2023	Weighted average Exercise Price (₹)	Weighted average Share Price (₹)
Options Outstanding at the Beginning of the Year	109,430	108,069		463.03
Options Granted	81,306	70,305		
Options Vested	52,484	53,944	1.00	
Options Exercised	52,484	53,944	1.00	
Options Lapsed / Forfeited	16,290	15,000	-	
Total Options Outstanding at the end of the year	121,962	109,430		

<sup>(</sup>i) The weighted average exercise price of the options outstanding as on March 31, 2024 is ₹ 1 (previous year ₹ 1 per share) and the weighted average remaining contractual life of the options outstanding as on March 31, 2024 is 0.89 years (previous year 0.88 years)

#### 2 Godrej Properties Limited Employee Stock Option Plans & Stock Grant Scheme

(i) Employee Stock Grant Scheme

The Company instituted an Employee Stock Grant Scheme (GPL ESGS) approved by the Board of Directors, the Shareholders and the Remuneration Committee.

a

Particulars		No. of Options					
	As at March 31, 2024	As at March 31, 2023	Weighted average Exercise Price (₹)	Weighted average Share Price (₹)			
Options Outstanding at the beginning of the year	49,485	63,338					
Options granted	36,853	34,934	-				
Less: Options exercised	20,030	33,377	5.00	1,336.36			
Less : Option lapsed	16,861	15,410	-				
Options Outstanding at the year end	49,447	49,485	-				

b) The weighted average exercise price of the options outstanding as at March 31, 2024 is ₹ 5 per share (Previous Year: ₹ 5 per share) and the weighted average remaining contractual life of the options outstanding as at March 31, 2024 is 0.96 years (Previous Year: 0.72 years)

The following table lists the average inputs to the model used for the plan for the year ended March 31, 2024:

Particulars	Year ended March 31, 2024	Year ended March 31, 2023	Description of the Inputs used
Dividend yield %	-	-	Dividend yield of the options is based on recent dividend activity.
Expected volatility %	32%-63%	39%-71%	Expected volatility of the option is based on historical volatility, during a period equivalent to the option life, of the observed market prices of the Company's publicly traded equity shares.
Risk free Interest rate %	3.98%-7.02%	3.62%-7.07%	Risk-free interest rates are based on the government securities yield in effect at the time of the grant.
Expected life of share options	1 to 3 years	1 to 3 years	
Weighted Average Market price on date of granting the options	₹ 1,354.61	₹ 1,338.21	

c) The fair value of the employee share options has been measured using the Black-Scholes Option Pricing Model. The weighted average fair value of the options granted is ₹ 1,351.63 (Previous Year: ₹ 1,333.47).

#### Note 46: Employee Stock Benefit Plans (Continued)

- d) The expense arising from ESGS scheme during the year is ₹ 3.92 Crore (Previous Year: ₹ 4.15 Crore).
- 3 Godrej Agrovet Limited Employee Stock Option Plans & Stock Grant Scheme
- (i) Employee Stock Option Plans of Godrej Agrovet Limited

#### **Employee Stock Option - Equity Settled**

- a) The Company had set up the Employees Stock Grant Scheme 2018 (ESGS) pursuant to the approval by the Shareholders by way of postal ballot, the result of which was declared on June 20, 2018.
- b) The ESGS Scheme is effective from April 1, 2018, (the "Effective Date") and shall continue to be in force until (i) its termination by the Board or (ii) the date on which all of the shares to be vested under Employee Stock Grant Scheme 2018 have been vested in the Eligible Employees and all restrictions on such Stock Grants awarded under the terms of ESGS Scheme, if any, have lapsed, whichever is earlier.
- c) The Scheme applies to the Eligible Employees who are in whole time employment of the Company or its Subsidiary Companies. The entitlement of each employee would be decided by the Nomination and Remuneration Committee of the respective Company based on the employee's performance, level, grade, etc.
- d) The total number of Stock Grants to be awarded under the ESGS Scheme are restricted to 25,00,000 (Twenty five Lac) fully paid up equity shares of the Company. Not more than 5,00,000 (Five Lac) fully paid up equity shares or 1% of the issued equity share capital at the time of awarding the Stock Grant, whichever is lower, can be awarded to any one employee in any one year.
- e) The Stock Grants shall vest in the Eligible Employees pursuant to the ESGS Scheme in the proportion of 1/3rd at the end of each year from the date on which the Stock Grants are awarded for a period of three consecutive years, or as may be determined by the Nomination and Remuneration Committee, subject to the condition that the Eligible Employee continues to be in employment of the Company or the Subsidiary company as the case may be.
- f) The Eligible Employee shall exercise her / his right to acquire the shares vested in her / him all at one time within 1 month from the date on which the shares vested in her / him or such other period as may be determined by the Nomination and Remuneration Committee.
- g) The Exercise Price of the shares has been fixed at Re. 10 per share. The fair value of the employee share options has been measured using the Black-Scholes Option Pricing Model and charged to the Statement of Profit and Loss. The value of the options is treated as a part of employee compensation in the financial statements and is amortised over the vesting period.

The Company has provided ₹ 2.92 crore (Previous Year ₹ 2.71 crore) for all the eligible employees for current year.

Following table lists the average inputs to the model used for the plan for the year ended March 31, 2024:

Particulars	Year ended March 31, 2024	Year ended March 31, 2023	Description of the Inputs used
Dividend yield %	2.15%	1.79%	Dividend yield of the options is based on recent dividend activity.
Expected volatility %	22% - 32%	37% - 42%	Expected volatility of the option is based on historical volatility, during a period equivalent to the option life, of the observed market prices of the Company's publicly traded equity shares.
Risk free Interest rate %	6.913% to 6.952%	5.47% to 6.783%	Risk-free interest rates are based on the government securities yield in effect at the time of the grant.
Expected life of share options	1 to 3 years	1 to 3 years	-
Weighted Average Market price on date of granting the options	422.98	532.19	

#### Note 46: Employee Stock Benefit Plans (Continued)

The Status of the above plan is as under:

Particulars	Num	bers		
	As at March 31, 2024	As at March 31, 2023	Weighted average Exercise Price (₹)	Weighted average Share Price (₹)
Options Outstanding at the Beginning of the Year	105,504	104,632		
Options Granted	74,994	63,933		
Options Vested	49,972	47,930		
Options Exercised	49,972	47,930	10.00	422.98
Options Lapsed / Forfeited	22,977	15,131		
Options Lapsed / Forfeited to be re-granted	-	-		
Total Options Outstanding at the end of the year	107,549	105,504		

The weighted average exercise price of the options outstanding as on March 31, 2024 is ₹ 10/- (previous year ₹ 10/- per share)

#### 4 Astec Lifescience Limited Employee Stock Option Plans & Stock Grant Scheme

#### (i) Employee stock option scheme (ESOP, 2012 as amended by the Shareholders by way of a Special Resolution)

The Company had set up the Employees Stock Option Plan 2012 which was amended by the Shareholders by way of a Special Resolution obtained by way of Postal Ballot, whose results have been declared on September 27, 2021.

The Scheme applies to the Eligible Employees who are in whole time employment of the Company or its Subsidiary Companies. The entitlement of each employee would be decided by the Nomination and Remuneration Committee of the respective Company based on the employee's performance, level, grade, etc.

The total number of Stock Option to be awarded under the ESOP Scheme are restricted to 1% of the issued equity share capital at the time of awarding the Stock Option, can be awarded to any one employee in any one year.

The Stock Options shall vest in the Eligible Employees pursuant to the ESOP Scheme in the proportion of 1/3rd at the end of each year from the date on which the Stock Options are awarded for a period of three consecutive years, or as may be determined by the Nomination and Remuneration Committee, subject to the condition that the Eligible Employee continues to be in employment of the Company or the Subsidiary company as the case may be.

The Eligible Employee shall exercise her / his right to acquire the shares vested in her / him all at one time within 1 month from the date on which the shares vested in her / him or such other period as may be determined by the Nomination and Remuneration Committee.

#### (ii) Employee stock option scheme (ESOS, 2015)

The Group has implemented Employees under Employee stock option scheme (ESOS, 2015) which was approved by the Shareholders at the 21st Annual General Meeting. The employee stock option scheme is designed to provide incentives to all the permanent employees to deliver long-term returns. Under the plan, participants are granted options which will vest in 4 years (40% in 1st year, 30% in 2nd year, 20% in 3rd year and 10% in 4th year) from the date of grant. Participation in the plan is at the discretion of the Compensation Committee / Board of Directors of the Group.

Once vested, the options remains exercisable for a period of three years.

Options are granted at the market price on which the options are granted to the employees under ESOS, 2015. When exercisable, each option is convertible into one equity share.

#### (iii) Employee stock option plan (ESOP, 2012)

The Company has implemented Employee Stock Option Plan (ESOP, 2012) which was approved by the Shareholders at the Extra-Ordinary General Meeting of the company in the Year 2012. The employee stock option plan is designed to provide incentives to all the permanent employees to deliver long-term returns. Under the plan, participants are granted options which will vest in 4 years (40% in 1st year, 30% in 2nd year, 20% in 3rd year and 10% in 4th year) from the grant date. Participation in the plan is at the discretion of the Compensation Committee / Board of Directors of the company.

Once vested, the options remains exercisable for a period of seven years.

Options are granted under ESOP 2012 at an exercise price of ₹ 34/- each. When exercisable, each option is convertible into one equity share.

#### Note 46: Employee Stock Benefit Plans (Continued)

Set out below is a summary of options granted under both the plans:

Employee stock option scheme (ESOP, 2012 as amended by the Shareholders by way of a Special Resolution)

Particulars	March 3	March 31, 2024		March 31, 2023	
	Average exercise price per share option (₹)	Number of options	Average exercise price per share option (₹)	Number of options	
Opening balance	10.00	3,533	10.00	3,316	
Granted during the year	10.00	1,856	10.00	1,322	
Exercised during the year	10.00	1,546	10.00	1,105	
Lapsed during the year	-	-	-	-	
Forefeited during the year					
Closing balance		3,843		3,533	
Vested and exercisable				1,546	

#### Employee stock option plan (ESOP, 2012)

Particulars	March 3	March 31, 2024		March 31, 2023	
	Average exercise price per share option (₹)	Number of options	Average exercise price per share option (₹)	Number of options	
Opening balance	34.00	300	34.00	4,300	
Granted during the period	-	-	-	-	
Exercised during the period	34.00	-	34.00	4,000	
Lapsed during the period	-	-	-	-	
Closing balance		300		300	
Vested and exercisable		300		300	

#### Employee stock option scheme (ESOS, 2015)

March 3	March 31, 2024		March 31, 2023	
Average exercise price per share option (₹)	Number of options	Average exercise price per share option (₹)	Number of options	
387.35	2,000	387.35	5,000	
-	-	-	-	
387.35	2,000	387.35	3,000	
-		-		
	-		2,000	
	-		2,000	
	Average exercise price per share option (₹) 387.35	Average exercise price per share option (₹)  387.35  2,000	Average exercise price per share option (₹)  387.35  Number of options exercise price per share option (₹)  387.35  2,000  387.35	

No options expired during the periods covered in the above tables.

#### Note 46: Employee Stock Benefit Plans (Continued)

Share options outstanding at the end of the year have the following expiry date and exercise prices:

Grant date	Expiry date	Exercise	March 31, 2024	March 31, 2023
		price	Share options	Share options
January 31, 2015	January 30, 2026	34.00	300	300
July 26, 2016	July 25, 2023	387.35	-	2,000
October 30,2021	August 31, 2023	10.00	-	1,105
October 30,2021	August 31, 2024	10.00	1,106	1,105
May 6, 2022	June 9, 2023	10.00	-	441
May 6, 2022	June 9, 2024	10.00	441	441
May 6, 2022	June 9, 2025	10.00	440	440
May 9, 2023	May 9, 2024	10.00	618	-
May 9, 2023	May 9, 2025	10.00	619	-
May 9, 2023	May 9, 2026	10.00	619	=
Total	•		4,143	5,832
Weighted average remaining contractual life	of options		0.92	0.78
outstanding at end of period				

#### (i) Fair value of options granted

The fair value of grant date of options granted during the year ended March 31, 2024 is mentioned in the table below. The fair value at grant date is determined using the Black-Scholes model which takes into account the exercise price, the term of option, the share price at grant date and expected price volatility of the underlying share, the expected dividend yield and the risk free interest rate for the term of the option.

Grant date	Expiry date	Fair Value	March 31, 2024	March 31, 2023
January 31, 2015	January 30, 2026	110.49	300	300
July 26, 2016	July 25, 2023	297.00	-	2,000
October 30,2021	August 31, 2023	1,239.65	-	1,105
October 30,2021	August 31, 2024	1,238.16	1,106	1,105
May 6, 2022	June 9, 2023	1,932.04	-	441
May 6, 2022	June 9, 2024	1,930.58	441	441
May 6, 2022	June 9, 2025	1,929.08	440	440
May 9, 2023	May 9, 2024	1,353.88	618	-
May 9, 2023	May 9, 2025	1,352.39	619	-
May 9, 2023	May 9, 2026	1,350.90	619	-
Total			4,143	5,832

#### Note 46: Employee Stock Benefit Plans (Continued)

The model inputs for options granted during the period ended March 31, 2024 included:

ESOP, 2012 as amended, granted on May 9, 2023	9th May, 2023
Exercise Price	₹ 10
Grant Date	9th May, 2023
Expected life of share options	1 to 3 years
Share price at grant date	1355.45
Expected price volatility of the Company's shares	49% to 53%
Expected dividend yield	0.29%
Risk free interest rate	6.90% to 6.96%
ESOP, 2012 as amended, granted on May 6, 2022	May 6, 2022
Exercise Price	₹ 10
Grant Date	May 6, 2022
Expected life of share options	1 to 3 years
Share price at grant date	1933.64
Expected price volatility of the Company's shares	46% to 55%
Expected dividend yield	0.08%
Risk free interest rate	5.487% to 6.932%
ESOP, 2012 as amended, granted on October 30, 2021	October 30, 2021
Exercise Price	₹ 10
Grant Date	October 30, 2021
Expected life of share options	1 to 3 years
Share price at grant date	1242.71
Expected price volatility of the Company's shares	44% to 58%
Expected dividend yield	0.12%
Risk free interest rate	4.107% to 5.124%

#### ESOS, 2015 granted on July 26, 2016

Options are granted for a consideration as mentioned in the below table and 40% of options vest after 1 year, 30% of options after 2 years, 20% of options after 3 years and 10% of options after 4 years. Vested options are exercisable for a period of 3 years after vesting.

Particulars	July 25, 2020	July 25, 2021	July 25, 2022	July 25, 2023
Exercise Price	₹ 387.35	₹ 387.35	₹ 387.35	₹ 387.35
Grant Date	July 26, 2016	July 26, 2016	July 26, 2016	July 26, 2016
Expiry Date	July 25, 2020	July 25, 2021	July 25, 2022	July 25, 2023
Share price at grant date	₹ 387.35	₹ 387.35	₹ 387.35	₹ 387.35
Expected price volatility of the Company's shares	57%	66%	115%	109%
Expected dividend yield	0.00%	0.00%	0.00%	0.00%
Risk free interest rate	8.27%	8.17%	8.20%	8.32%

#### Note 46: Employee Stock Benefit Plans (Continued)

The model inputs for options granted during the year ended March 31, 2016 included:

#### ESOP, 2012- Option B granted on May 16, 2015

Options are granted for a consideration as mentioned below in the table and vest 40% of options after 1 year, 30% of options after 2 years, 20% of options after 3 years and 10% of options after 4 years. Vested options are exercisable for a period of 7 years after vesting.

Particulars	May 15, 2023	May 15, 2024	May 15, 2025	May 15, 2026
Exercise Price	₹ 34/- (March 31,			
	2016 - ₹ 34/-)	2016 - ₹ 34/-)	2016 - ₹ 34/-)	2016 - ₹ 34/-)
Grant Date	May 16, 2015	May 16, 2015	May 16, 2015	May 16, 2015
Expiry Date	May 15, 2023	May 15, 2024	May 15, 2025	May 15, 2026
Share price at grant date	₹ 138/-	₹ 138/-	₹ 138/-	₹ 138/-
Expected price volatility of the Company's shares	71%	139%	121%	108%
Expected dividend yield	0.91%	0.91%	0.91%	0.91%
Risk free interest rate	8.30%	8.19%	8.21%	8.30%

The model inputs for options granted during the year ended March 31, 2015 included:

#### ESOP, 2012- Option A granted on January 31, 2015

Options are granted for a consideration as mentioned below in the table and vest 40% of options after 1 year, 30% of options after 2 years, 20% of options after 3 years and 10% of options after 4 years. Vested options are exercisable for a period of 7 years after vesting.

Particulars	January 30, 2023	January 30, 2024	January 30, 2025	January 30, 2026
Exercise Price	₹ 34/- (March 31,			
	2016 - ₹ 34/-)	2016 - ₹ 34/-)	2016 - ₹ 34/-)	2016 - ₹ 34/-)
Grant Date	January 31, 2015	January 31, 2015	January 31, 2015	January 31, 2015
Expiry Date	January 30, 2023	January 30, 2024	January 30, 2025	January 30, 2026
Share price at grant date	₹ 127.70/-	₹ 127.70/-	₹ 127.70/-	₹ 127.70/-
Expected price volatility of the Company's shares	72%	143%	120%	108%
Expected dividend yield	0.78%	0.78%	0.78%	0.78%
Risk free interest rate	8.27%	8.17%	8.20%	8.32%

The expected price volatility is based on the historic volatility (based on the remaining life of the options), adjusted for any expected changes to future volatility due to publicly available information.

#### 5 Godrej Capital Employee Stock Option Scheme 2021 ("ESOP Scheme 2021")

The Godrej Capital Employee Stock Option Scheme 2021 ("ESOP Scheme 2021") of the Company was approved and adopted by its members at an Extraordinary General Meeting held on January 5, 2021. The Scheme is administered by Company's Board of Directors. The Scheme applies to all the Eligible Employees, who are the permanent employees of the Company or any Subsidiary of the Company, on the date of Grant of Options. The Compensation Committee of the Company would decide the entitlement of each employee based on her/his performance, level, grade, seniority and such other parameters as may be decided by the Compensation Committee. The Exercise Price for each Option will be the face value of the Equity Share of the Company. The Options granted would vest after twenty one months but not later than fifty seven months from the date of Grant of Options. Exercise period is 7 (seven) years from the date of Vesting of Options or such other period as may be decided by the Compensation Committee, within which the Employee should exercise his right to apply for transfer of Equity Shares of the Company to him pursuant to the Option Vested in him in accordance with the ESOP Scheme 2021.

#### Description of the share based payment plans:

The expense recognised for employee services received during the year / period is shown in the following table:

Particulars	For the year ended March 31, 2024	For the year ended March 31, 2023
Expenses arising from equity-settled share-based payment transactions	1.09	0.24
Total	1.09	0.24

#### Note 46: Employee Stock Benefit Plans (Continued)

#### Movements during the year/period:

The following table illustrates the number and weighted average exercise price (WAEP) of, and movement in, share options during the year/period:

Particulars	For the year ended	March 31, 2024	For the year ended	March 31, 2023
	Number	WAEP (₹)	Number	WAEP (₹)
Outstanding at the beginning of the Year	2,637	10	2,759	10
Granted during the Year	-	-	-	-
Lapsed during the year	434	10	122	10
Outstanding at the end of the Year / Period	2,203	10	2,637	10

The weighted average fair values of the options granted during the year was ₹ 4.29 (Previous Period: ₹ 4.29). The weighted average stock price of the options granted during the year ended March 31, 2024 is ₹ 10/- (Previous Period: ₹ 10).

The fair value of each option is estimated on the date of grant using the Black-Scholes model with the following assumptions:

Particulars	For the year March 31, 2024	For the year March 31, 2023
Share price	₹ 10	₹ 10
Risk free interest rate	7%	7%
Volatility	42.70%	42.70%
Time to Maturity	5 years	5 years
Exercise price	₹ 10	₹ 10

Expected Volatility was determined by calculating the historical volatility of the comparable Company's share price over the effects of non-transferability, exercise restrictions and behavioural considerations.

Share options outstanding at the end of the year have the following expiry date and exercise prices:

Grant Date	Expiry date	Exercise price	March 31, 2024	March 31, 2023
			Share Options	Share Options
January 29, 2021	October 28, 2029	10	257.00	319.00
February 3, 2021	November 2, 2029	10	216.00	229.00
Febraury 11, 2021	November 10, 2029	10	9.00	9.00
May 10, 2021	February 5, 2030	10	44.00	61.00
June 22, 2021	March 20, 2030	10	26.00	43.00
January 29, 2021	October 28, 2030	10	269.00	331.00
February 3, 2021	November 2, 2030	10	219.00	232.00
Febraury 11, 2021	November 10, 2030	10	9.00	9.00
May 10, 2021	February 5, 2031	10	45.00	63.00
June 22, 2021	March 20, 2031	10	28.00	45.00
January 29, 2021	October 28, 2031	10	254.00	312.00
February 3, 2021	November 2, 2031	10	202.00	215.00
Febraury 11, 2021	November 10, 2031	10	8.00	8.00
May 10, 2021	February 5, 2032	10	41.00	58.00
June 22, 2021	March 20, 2032	10	24.00	42.00
January 29, 2021	October 28, 2032	10	257.00	319.00
February 3, 2021	November 2, 2032	10	216.00	229.00
Febraury 11, 2021	November 10, 2032	10	9.00	9.00
May 10, 2021	February 5, 2033	10	44.00	61.00
June 22, 2021	March 20, 2033	10	26.00	43.00
Total			2,203.00	2,637.00

#### Note 46: Employee Stock Benefit Plans (Continued)

#### ESOP Scheme 2022

The Godrej Capital Employee Stock Option Scheme 2022 ("ESOP Scheme 2022") of the Company was approved and adopted by its members at an Anuual General Meeting held on June 1, 2022. The Scheme is administered by Company's Board of Directors. The Scheme applies to all the Eligible Employees, who are the permanent employees of the Company or any Subsidiary of the Company, on the date of Grant of Options. The Compensation Committee of the Company would decide the entitlement of each employee based on his/her performance, level, grade, seniority and such other parameters as may be decided by the Compensation Committee. The Exercise Price for each Option will be determined by the Board. The Options granted would vest after a minimum period of twenty four months which may be extended to thirty six months but not later than seventy two months from the date of Grant of Options or as may be decided by Compensation committee. Exercise period is 7 (seven) years from the date of Vesting of Options or such other period as may be decided by the Board, within which the Employee should exercise his right to apply for transfer of Equity Shares of the Company to him pursuant to the Option Vested in him in accordance with the ESOP Scheme 2022.

#### Movements during the year:

The following table illustrates the number and weighted average exercise price (WAEP) of, and movement in, share options during the year:

Particulars	For the year ende	d March 31, 2024	For the year ende	d March 31, 2023
	Number	WAEP	Number	WAEP
Outstanding at the beginning of the year	934	10	-	-
Granted during the year	1,135	10	934.00	10.00
Lapsed during the year	263	10	-	-
Outstanding at the end of the year	1,806	10	934.00	10.00

The weighted average fair values of the options granted during the year was ₹ 1,08,556. The weighted average stock price of the options granted during the year ended March 31, 2024 is ₹ 10.

The fair value of each option is estimated on the date of grant using the Black-Scholes model with the following assumptions:

Particulars	For the year March 31, 2024
Share price	₹ 80,496.49 & ₹ 1,08,556.00
Fair Value of Option	₹ 12,836.81 to ₹ 45,534.12
Risk free interest rate	6.69% to 7.34%
Volatility	16.73% to 29.79%
Time to Maturity	7 years
Exercise price	₹ 80,496.49 & ₹ 1,08,556.00

#### Note 46: Employee Stock Benefit Plans (Continued)

Share options outstanding at the end of the year have the following expiry date and exercise prices:

Grant Date	Expiry date	Exercise price	March 31, 2024 Share Options
November 9, 2022	30-Jun-31	80,496.49	8
November 9, 2022	30-Jun-32	80,496.49	8
November 9, 2022	30-Jun-33	80,496.49	8
November 9, 2022	30-Jun-34	80,496.49	8
November 9, 2022	30-Apr-32	80,496.49	126
November 9, 2022	30-Apr-33	80,496.49	126
November 9, 2022	30-Apr-34	80,496.49	125
November 9, 2022	30-Apr-35	80,496.49	126
November 9, 2022	30-Nov-32	80,496.49	20
November 9, 2022	30-Nov-33	80,496.49	20
November 9, 2022	30-Nov-34	80,496.49	20
November 9, 2022	30-Nov-35	80,496.49	20
March 10, 2023	28-Feb-33	80,496.49	32
March 10, 2023	28-Feb-34	80,496.49	32
March 10, 2023	28-Feb-35	80,496.49	32
March 10, 2023	29-Feb-36	80,496.49	32
July 3, 2023	31-Mar-33	1,08,556.00	174
July 3, 2023	31-Mar-34	1,08,556.00	174
July 3, 2023	31-Mar-35	1,08,556.00	174
July 3, 2023	31-Mar-36	1,08,556.00	174
September 5, 2023	31-Jul-33	1,08,556.00	40
September 5, 2023	31-Jul-34	1,08,556.00	40
September 5, 2023	31-Jul-35	1,08,556.00	38
September 5, 2023	31-Jul-36	1,08,556.00	40
January 8, 2024	31-Dec-33	1,08,556.00	6
January 8, 2024	31-Dec-34	1,08,556.00	6
January 8, 2024	31-Dec-35	1,08,556.00	6
January 8, 2024	31-Dec-36	1,08,556.00	6
March 23, 2024	28-Feb-34	1,08,556.00	46
March 23, 2024	28-Feb-35	1,08,556.00	47
March 23, 2024	29-Feb-36	1,08,556.00	46
March 23, 2024	28-Feb-37	1,08,556.00	46
Total			1,806

Amount ₹ in crore

a) Segment information

Information about operating segments	Chemicals	icals	Animal Feed	Leed	Veg Oils	oiis	Estate & Property Development	Property pment	Finance & Investments	ce & nents	Dairy	2-	Crop Protection	tection	Hospitality	ality	Others	ers	Total	<del>-</del>
	Current	Previous Year	Current	Previous Year	Current	Previous Year	Current	Previous Year	Current	Previous Year	Current	Previous Year	Current	Previous Year	Current	Previous Year	Current	Previous Year	Current	Previous Year
(I) Revenue																				
External Sales	2,689.18	4,164.30	5,007.65	4,956.69	1,675.65	1,927.91	4,357.11	3,097.35	952.02	391.02	1,572.86	1,501.13	1,237.78	1,196.25	40.66		564.06	527.71	18,096.98	17,762.36
Intersegment Sales	7.49	8.67				2.74	17.49	21.90	256.70	134.42							565.12	636.57	846.79	804.30
Total Sales	2,696.67	4,172.97	5,007.65	4,956.69	1,675.65	1,930.65	4,374.60	3,119.25	1,208.72	525.44	1,572.86	1,501.13	1,237.78	1,196.25	40.66		1,129.18	1,164.28	18,943.77	18,566.66
Less: Intersegment Sales	(7.49)	(8.67)				(2.74)	(17.49)	(21.90)	(256.70)	(134.42)							(565.12)	(636.57)	(846.79)	(804.30)
Total Revenue	2,689.18	4,164.30	5,007.65	4,956.69	1,675.65	1,927.91	4,357.11	3,097.35	952.02	391.02	1,572.86	1,501.13	1,237.78	1,196.25	40.66	•	564.06	527.71	18,096.98	17,762.36
(II) Results																				
Segment result before interest and tax	253.95	697.02	238.63	184.76	166.44	261.27	1,105.27	1,003.06	116.25	9.35	30.99	(43.85)	216.43	125.50	0.51		40.75	19.22	2,169.22	2,256.33
Unallocated expenses																			(308.08)	(219.98)
Finance Costs (excluding Interest cost of Financing business)																			(842.42)	(751.24)
Profit Before Share of Profit of Equity Accounted Investees and Tax																			1,017.72	1,285.11
Тахеѕ																			(369.28)	(259.94)
Share of Profit of Equity Accounted Investees (net of Income Tax)																			(53.28)	395.47
Profit after tax																			595.16	1,420.64
Segment Assets	1,939.09	2,102.62	1,870.75	1,804.93	759.95	685.07	35,674.25	23,232.06	16,978.36	12,092.47	848.01	808.71	1,468.64	1,549.19	750.72	583.23	644.49	655.58	60,934.26	43,513.86
Unallocated Assets																			613.94	461.19
Total Assets																			61,548.20	43,975.05
Segment Liabilities	596.07	864.88	515.27	481.23	96.69	92.79	24,708.63	13,256.21	8,816.81	5,074.03	460.19	428.52	898.18	817.57	752.93	585.95	251.12	297.49	37,069.16	21,873.64
Unallocated Liabilities																			9,359.98	7,800.57
Total Liabilities																			46,429.14	29,674.21
Cost incurred during the year to acquire segment assets	136.95	80.02	45.96	86.38	69.66	58.62	72.02	85.70	39.33	40.01	37.05	33.66	152.06	144.16		•	43.94	32.97	627.00	561.52
Cost incurred on unallocated assets																			6.38	1.76
Total Cost incurred during the year to acquire segment assets																			633.38	563.28
Segment Depreciation	48.60	41.35	64.78	51.46	36.96	31.37	68.49	48.12	28.10	18.97	35.54	31.96	50.19	44.45	•	٠	23.87	23.00	356.53	290.68
Unallocated Depreciation																			14.22	13.84
Total Depreciation																			370.75	304.52

Note 47: Segment Information

#### Note 47: Segment Information (Continued)

#### Information about Secondary Business Segments

Amount ₹ in Crore

Revenue by Geographical markets	Current Year	Previous Year
India	16,781.39	15,650.48
Outside India	1,315.59	2,111.88
Total	18,096.98	17,762.36

Amount ₹ in Crore

Carrying Amount of Segment assets	Current Year	Previous Year
India	61,163.71	43,564.76
Outside India	384.49	410.29
Total	61,548.20	43,975.05

#### Notes:

- 1. The Group has disclosed Business Segment as the primary segment. Segments have been identified taking into account the nature of the products, the different risks and returns, the organisational structure and the internal reporting system.
- Chemicals segment includes the business of production and sale of Oleochemicals and Surfactants such as Fatty Acids, Fatty Alcohols, Esters and Waxes, refined glycerine, Alpha Olefin Sulphonates, Sodium Lauryl Sulphate and Sodium Lauryl Ether Sulphate.
- 3. Animal Feed segment includes the business of production and sale of compound feeds for cattle, poultry, shrimp and fish.
- Veg Oils segment includes the business of processing and bulk trading of refined vegetable oils & vanaspati, international vegetable oil trading and Oil Palm Plantation.
- 5. Estate & property development segment includes the business of development and sale of real estate and leasing and leave and licensing of properties.
- Finance & Investments includes financial services (including housing finance) and investments in associates companies and other investments.
- 7. Dairy Business includes milk and milk products
- 8. Crop protection business includes agri inputs.
- 9. Hospitality includes Rooms revenue, Food and Beverage sale & Banquet services.
- 10. Others includes seeds business, poultry, cattle breeding and energy generation through windmills
- 11. Unallocable expenditure includes general and administrative expenses and other expenses incurred on common services at the corporate level and relate to the Group as a whole.
- 12. The geographical segments consists of Sales in India which represent sales to customers located in India and Sales outside India represent sales to customers located outside India.
- 13. Segment Revenue Reconciliation in terms of the measure reported to the Chief Operating Decision Maker:

Particulars	Current Year	Previous Year
Revenue from Operations	16,600.62	16,740.25
Other Income	1,496.36	1,022.11
Total Segment Revenue	18,096.98	17,762.36

#### Note 48: Related Party Information

- a) Names of related parties and description of relationship
- 1 Companies under common ownership
  - 1.1 Godrej & Boyce Manufacturing Company Limited
- 2 Associates / Joint Ventures
  - 2.1 Godrej Consumer Products Limited
  - 2.2 PT Godrej Consumer Products Indonesia
  - 2.3 Strength of Nature, LLC
  - 2.4 Subinite Pty Ltd
  - 2.5 Laboratoria Cuenca S.A.
  - 2.6 Godrej Consumer Products International
  - 2.7 Godrej Nigeria Limited
  - 2.8 Canon Chemicals Limited
  - 2.9 Godrej Household Products Lanka (Private) Limited
  - 2.10 Cosmetica Nacional S.A.
  - 2.11 Lorna Nigeria Limited
  - 2.12 Godrej Global Middle East FZE

#### Associates/ Joint Ventures of Godrej Agrovet Limited

- 2.13 ACI Godrej Agrovet Private Limited, Bangladesh
- 2.14 Omnivore India Capital Trust
- 2.15 Al Rahba International Trading Limited Liability Company, United Arab Emirates (UAE) (upto April 18, 2023)

#### Associates/ Joint Ventures of Godrej Properties Limited

- 2.16 Godrej Redevelopers (Mumbai) Private Limited
- 2.17 Godrej Greenview Housing Private Limited
- 2.18 Wonder City Buildcon Limited (Clasissified as Subsidary w.e.f. March 29, 2023) (Formerly known as Wonder City Buildcon Private Limited)
- 2.19 Godrej Home Constructions Limited (Clasissified as Subsidary w.e.f. March 29, 2023) (Formerly known as Godrej Home Constructions Private Limited)
- 2.20 Wonder Projects Development Private Limited
- 2.21 Godrej Real View Developers Private Limited
- 2.22 Pearlite Real Properties Private Limited
- 2.23 Godrej Skyline Developers Private Limited (Classified as Subsidiary w.e.f. September 28, 2023)
- 2.24 Godrej Green Homes Private Limited (Formerly Known as Godrej Green Homes Limited)
- 2.25 Yujya Developers Private Limited (Merged with Madhuvan Enterprises Private Limited w.e.f. March 16, 2023)
- 2.26 Vivrut Developers Private Limited
- 2.27 Madhuvan Enterprises Private Limited
- 2.28 Mosiac Landmarks LLP
- 2.29 Dream World Landmarks LLP (Classified as Subsidiary w.e.f. September 30, 2023)
- 2.30 Oxford Realty LLP
- 2.31 Godrej SSPDL Green Acres LLP
- 2.32 Caroa Properties LLP (Joint venture upto March 28, 2024)
- 2.33 M S Ramaiah Ventures LLP
- 2.34 Godrej Amitis Developers LLP (formerly known as Amitis Developers LLP)
- 2.35 Godrej Property Developers LLP (Joint venture upto February 06, 2024)

#### Note 48: Related Party Information (Continued)

- 2.36 A R Landcraft LLP
- 2.37 Prakhhyat Dwellings LLP
- 2.38 Godrej Highview LLP
- 2.39 Godrej Projects North Star LLP
- 2.40 Godrej Developers & Properties LLP
- 2.41 Godrej Reserve LLP (Joint venture upto September 30, 2022)
- 2.42 Godrej Irismark LLP
- 2.43 Roseberry Estate LLP
- 2.44 Suncity Infrastructures (Mumbai) LLP
- 2.45 Maan-Hinje Township Developers LLP (Joint venture upto March 29, 2023)
- 2.46 Godrej Vestamark LLP
- 2.47 Manyata Industrial Parks LLP
- 2.48 Godrej Odyssey LLP
- 2.49 Universal Metro Properties LLP
- 2.50 Embellish Houses LLP
- 2.51 Manjari Housing Projects LLP
- 2.52 Mahalunge Township Developers LLP
- 2.53 Yerwada Developers Private Limited
- 2.54 Godrej Projects North LLP
- 2.55 Godrej Housing Projects LLP
- 2.56 Vagishwari Land Developers Private Limited
- 2.57 Munjal Hospitality Private Limited
- 2.58 Godrej Macbricks Private Limited

#### 3 Key Management Personnel

- 3.1 Mr. N. B. Godrej Chairman & Managing Director
- 3.2 Ms. T. A. Dubash Executive Director & Chief Brand Officer
- 3.3 Mr. N. S. Nabar Executive Director & President (Chemicals)
- 3.4 Mr. C. G. Pinto Chief Financial Officer
- 3.5 Ms. Tejal Jariwala Company Secretary

#### 4 Non-Executive Directors

- 4.1 Mr. J.N. Godrej (resigned w.e.f. January 24, 2024)
- 4.2 Mr. P. A. Godrej
- 4.3 Mr. Mathew Eipe
- 4.4 Dr. Ganapati D. Yadav
- 4.5 Ms. Monaz Noble
- 4.6 Ms. Shweta Bhatia
- 4.7 Mr. Sandeep Murthy
- 1.8 Mr. Ajay Kumar Vaghani

#### Relatives of Key Management Personnel

- 5.1 Ms. N. A. Godrej Sister of Ms. Tanya Dubash
- 5.2 Ms. R. N. Godrej Wife of Mr. N. B. Godrej
- 5.3 Mr. B. N. Godrej Son of Mr. N. B. Godrej
- 5.4 Mr. S. N. Godrej Son of Mr. N. B. Godrej
- 5.5 Mr. H. N. Godrej Son of Mr. N. B. Godrej

#### Note 48: Related Party Information (Continued)

- 5.6 Mr. A. D. Dubash Husband of Ms. Tanya Dubash
- 5.7 Master A. A. Dubash Son of Ms. Tanya Dubash
- 5.8 Master A. A. Dubash Son of Ms. Tanya Dubash
- 5.9 Ms. N. N. Nabar Wife of Mr. N. S. Nabar
- 5.10 Mr. P. A. Godrej Brother of Ms. Tanya Dubash

#### 6 Enterprises over which key management personnel exercise significant influence

- 6.1 Anamudi Real Estates LLP
- 6.2 Innovia Multiventures Private Limited
- 6.3 Godrej Seeds & Genetics Limited
- 6.4 ABG Family Trust
- 6.5 NBG Family Trust
- 6.6 TAD Family Trust
- 6.7 TAD Children Trust
- 6.8 AREL Enterprise LLP
- 6.9 TNP Enterprise LLP
- 6.10 ANBG Enterprise LLP
- 6.11 Meghmani Organics Limited

#### 7 Enterprises over which relative of key management personnel exercise significant influence

- 7.1 Shata Trading & Finance Private Limited
- 7.2 Shilawati Trading & Finance Private Limited
- 7.3 NG Family Trust
- 7.4 NG Children Trust
- 7.5 PG Lineage Trust
- 7.6 PG Children Trust
- 7.7 PG Family Trust
- 7.8 BNG Family Trust
- 7.9 BNG Successor Trust
- 7.10 BNG Lineage Trust
- 7.11 SNG Successor Trust
- 7.12 SNG Lineage Trust
- 7.13 RNG Family Trust
- 7.14 SNG Family Trust
- 7.15 HNG Family Trust
- 7.16 Godrej Fund Management and Investment Advisers Private Limited
- 7.17 Karukachal Developers Private Limited
- 7.18 Eranthus Developers Private Limited
- 7.19 Praviz Developers Private Limited
- 7.20 Godrej Holdings Private Limited
- 7.21 Ceres Developers Private Limited
- 7.22 Transpolar Logistics (India) Private Limited
- 7.23 Mindcrescent Wellness Ventures Private Limited

#### 8 Post Employment Benefit Trust where reporting entity exercises significant influence

- 8.1 Godrej Industries Employees Provident Fund
- 8.2 Godrej Industries Ltd Group Gratuity Trust

#### Note 48: Related Party Information (Continued)

#### b) Transactions with Related Parties

Nature of Transaction	Associate/ Joint Venture Companies	Companies under common ownership	Key Management Personnel	Relative of Key Management Personnel	Enterprises over which Key Mangement Personnel exercise significant influence	Enterprises over which Relative of Key Mangement Personnel exercise significant influence	Total
Sale of Goods	119.56	0.84	-	-	50.45	-	170.85
Previous Year	126.87	1.31	-	-	96.75	-	224.93
Purchase of goods	10.37	0.65	-	-	275.41	0.03	286.46
Previous Year	27.08	0.15	-	-	253.71	-	280.94
Licence fees / Service charges / Storage Income	14.15	0.03	-	-	-	0.42	14.60
Previous Year	15.49	-	-	-	-	0.32	15.81
Other Income *	13.17	0.00	-	-	0.00	0.02	13.19
Previous Year	6.93	0.00	-	-	0.00	0.02	6.95
Loans & Advances given	2,374.27	2.42	-	-	-	-	2,376.69
Previous Year	1,378.52	8.04	-	-	-	-	1,386.56
Conversion of Debentures to Equity	17.94	-	-	-	-	-	17.94
Previous Year	167.97	-	-	-	-	-	167.97
Investment in Equity/preference shares	27.64	-	-	-	-	-	27.64
Previous Year	11.65	-	-	-	-	-	11.65
Purchase of Property, Plants & Equipments & Purchase of Investment Property	0.40	2.18	-	-	-	-	2.58
Previous Year	15.91	9.96	-	-	-	-	25.87
Royalty & Techinical fees paid	-	-	-	-	-	-	-
Previous Year	-	-	-	-	-	-	-
Commission / Royalty received	0.24	-	-	-	-	-	0.24
Previous Year	0.24	-	-	-	-	-	0.24
Recovery of establishment & Other Expenses	170.42	<b>-</b>	-	-	1.57	0.45	172.44
Previous Year	183.82	2.34	-	-	6.23	1.71	194.10
Rent, Establishment & other exps paid	21.89	6.88	-	1.07	-	21.51	51.35
Previous Year	15.19	5.99	-	-	6.98	21.48	49.64
Interest received	592.99	-	-	-	-	-	592.99
Previous Year	498.32	-	-	-	-	-	498.32
Dividend income	154.21	-	-	-	-	-	154.21
Previous Year	22.08	-	-	-	-		22.08
Dividend paid	-	-	0.21	0.40	0.61	3.27	4.49
Previous Year	-	-	0.02	0.40	0.73	3.27	4.42
Remuneration to Key Management Personnel							
Short term employee benefit	-	-	25.67	-	-	-	25.67
Post employment benefit	-	-	0.97	-	-	-	0.97
Share based payment	-	-	0.49	-	-	-	0.49
Previous Year							
Short term employee benefit	-		31.04	-	-	-	31.04
Post employment benefit	-		0.87	-	-		0.87
Share based payment	-		0.80	-	-		0.80
Sale of Investments	94.04		-	-	-		94.04
Previous Year	-	-	-	-	-		-
Sale of Units	11.08		-	-	-		11.08
Previous Year	9.71	-	-	-	-	-	9.71
Other Deposits accepted	-		-	-	-		-
Previous Year	-	-	-	-	-	-	

Note 48: Related Party Information (Continued)

Nature of Transaction	Associate/ Joint Venture Companies	Companies under common ownership	Key Management Personnel	Relative of Key Management Personnel	Enterprises over which Key Mangement Personnel exercise significant influence	Enterprises over which Relative of Key Mangement Personnel exercise significant influence	Total
Commission paid to Director	-	-	1.68	0.73	-	-	2.41
Previous Year	-	-	1.18	0.67	-	-	1.85
Investment in Debenture	68.24	-	-	-	-	-	68.24
Previous Year	17.40	-	-	-	-	-	17.40
Loan and Advances repaid	1,466.20	-	-	-	-	-	1,466.20
Previous Year	1,282.20	-	-	-	1.80	-	1,284.00
Sale of Services	217.14	-	-	-	-	7.81	224.95
Previous Year	156.09	1.28	-	-	7.37	-	164.74
Sitting Fees	-	-	1.05	0.09	-	-	1.14
Previous Year	-	-	0.88	0.07	-	-	0.95
Income Received from Other Companies	1.10	-	-	-	-	-	1.10
Previous Year	0.85	-	-	-	-	-	0.85
Commitment / Bank Guarantee / Letter of Credit issued / Corporate/ Performance	0.34	-	-	-	-	-	0.34
Guarantee	4.50	2.24					4.00
Previous Year Sale of fixed assets	1.59	0.24	-	-	-	-	1.83
	<u>-</u>		-	-	-		- 11.00
Previous Year	<u>-</u>	11.83	-	-	-	<u>-</u>	11.83
Balance Outstanding	0.005.10	0.05			0.05	0.47	0.000.05
Receivables	2,285.18	0.85	<u> </u>	-	0.05	0.17	2,286.25
Previous Year	2,761.34	0.64			0.10	2.76 0.04	2,764.84
Prayables Prayables	4.68	0.56	-	-	2.58		7.86 <i>5.23</i>
Previous Year Guarantees outstanding	3.28 33.20	1.25		-	0.68	0.02	33.20
Previous Year	33.45		-		-		33.45
Debentures Outstanding	591.70						591.70
Previous Year							
Deposits Receivable	667.98 1.59			-		0.30	667.98 1.89
Previous Year	1.59	<u>-</u>	<u> </u>		1.80	0.30	1.89
					1.80		1.80
Advance received against Share of Profit	-						
Previous Year Investment in capital account	2.94 100.00	<u> </u>		-	-	-	2.94 100.00
of LLP							
Previous Year	325.20	-	-	-	-	-	325.20
Investment in Equity/preference shares	84.48	-	-	-	-	-	84.48
Previous Year	276.46	-	-	-	-	-	276.46
Investment in Capital Account	685.65	-	-	-	-	-	685.65
Previous Year	509.08	-	-	-	-	-	509.08
Debenture Interest Outstanding	246.01	-	-	-	-	-	246.01
Previous Year	211.88	-	-	-	-	-	211.88
Unbilled Revenue	-	-	-	-	-	-	-
Previous Year	-	-	-	-	-	-	-
Deposits Payable	1.81	-	-	-	-	0.30	2.11
Previous Year	1.79	0.28	-	-	0.51	0.31	2.89
Advance Given	-	-	-	-	-	-	-
Previous Year	-	-	-	-	22.97	-	22.97

<sup>\*</sup>Amount less than ₹ 0.01 crore

Note: All related party transactions entered during the year are in ordinary course of the business and are on arm's length basis.

#### Note 48: Related Party Information (Continued)

c) Significant Related Party Disclosure

Nature of Transaction	March 31, 2024	March 31, 2023
Sale of Goods		
Godrej Consumer Products Limited	119.56	122.95
Godrej Seeds & Genetics Limited	50.45	96.68
Purchase of Goods		
Godrej Consumer Products Limited	10.37	27.08
Godrej Seeds & Genetics Limited	275.41	253.71
Commission / Royalty received		
Godrej Consumer Products Limited	0.24	0.24
Licence fees / Service charges / Storage Income		
Godrej Consumer Products Limited	14.15	15.49
Recovery of establishment & other Expenses		
Godrej Consumer Products Limited	36.23	33.50
Rent, Establishment & other epenses paid		
Godrej Consumer Products Limited	16.59	13.49
Godrej & Boyce Manufacturing Company Limited	6.88	5.17
Purchase of Property, Plants & Equipments & Purchase of Investment Property		
Godrej & Boyce Manufacturing Company Limited	2.01	9.16
Other Income		
Godrej Consumer Products Limited	1.57	1.00
ACI Godrej Agrovet Private Limited	11.59	5.92

#### Note 49: Fair Value Measurement

The fair values of the financial assets and liabilities are included at the amount at which the instrument could be exchanged in a current transaction between willing parties, other than in a forced or liquidation sale.

#### I Accounting classification and fair values

Carrying amounts and fair values of financial assets and financial liabilities, including their levels in the fair value hierarchy, are as follows.

Amoun	t₹∣	ın C	rore
-------	-----	------	------

	Carrying amount				Fair value			
March 31, 2024	FVTPL	FVTOCI	Amor- tised Cost	Total	Level 1	Level 2	Level 3	Total
Financial assets								
Non Current								
Non Current Investments								
Debenture	567.95	-	23.75	591.70	-	567.95	-	567.95
Equity Shares	17.29	16.63	-	33.92	30.60	0.01	3.31	33.92
Trade receivables	-	-	65.05	65.05	-	-	-	-
Loans								
Loans of Financing business	-	-	8,644.18	8,644.18	-	-	-	-
Loans to Others	-	-	77.74	77.74	-	-	-	-
Other financial assets	-	-	123.92	123.92	-	-	-	-
Current								
Current investments	3,135.17	-	-	3,135.17	3,135.17	-	-	3,135.17
Trade receivables	-	-	1,275.15	1,275.15	-	-	-	-
Cash and cash equivalents	-	-	1,878.81	1,878.81	-	-	-	-
Other bank balances	-	-	1,630.85	1,630.85	-	-	-	-
Loans								
Loans of Financing business	-	-	1,329.98	1,329.98	-	-	-	-
Others	-	-	2,183.97	2,183.97	-	-	-	-
Other Current Financial Assets	0.01	-	1,319.71	1,319.72	-	-	-	-
	3,720.42	16.63	18,553.12	22,290.16	3,165.77	567.96	3.31	3,737.03
Financial liabilities								
Non Current borrowings - Non Convertible	-	-	6,252.87	6,252.87	-	3,440.80	-	3,440.80
Debentures (NCD)								
Non Current borrowings - Other than NCD	-	-	5,340.62	5,340.62	-	-	-	-
Lease Liabilities	-	-	188.43	188.43	-	-	-	-
Other Non current financial liabilities	-	-	36.17	36.17	-	-	-	-
Current borrowings	-	-	17,213.98	17,213.98	-	7,161.68	-	7,161.68
Trade payables	-	-	4,988.99	4,988.99	-	-	-	-
Derivative liability	0.32	-	-	0.32	-	0.32	-	0.32
Other Current financial liabilities	-	-	1,762.18	1,762.18	-	-	-	-
	0.32	-	35,783.24	35,783.56	-	10,602.80	-	10,602.80

Note 49 Fair Value Measurement (continued)

Amount ₹ in Crore

	Carrying amount				Fair value			
March 31, 2023	FVTPL	FVTOCI	Amor- tised Cost	Total	Level 1	Level 2	Level 3	Total
Financial assets								
Non Current								
Investments								
Debenture	619.66	-	48.08	667.74	-	619.66	-	619.66
Quoted Equity Shares	21.88	16.96	-	38.84	30.12	0.01	8.71	38.84
Trade receivables	-	-	160.27	160.27	-	-	-	-
Loans								
Loans of Financing business	-	-	4,685.02	4,685.02	-	-	-	_
Loans to Others	-	-	77.46	77.46	-	-	-	-
Loans to Employees	-	-	0.90	0.90	-	-	-	-
Other financial assets	-	-	94.91	94.91	-	-	-	-
Current								_
Current investments	2,098.75	-	-	2,098.75	2,098.75	-	-	2,098.75
Trade receivables	-	-	1,500.21	1,500.21	-	-	-	-
Cash and cash equivalents	-	-	1,576.96	1,576.96	-	-	-	-
Other bank balances	-	-	1,378.03	1,378.03	-	-	-	-
Loans								
Loans of Financing business	-	-	448.97	448.97	-	-	-	
Others	-	-	2,466.46	2,466.46	-	-	-	-
Other Current Financial Assets	0.25	-	1,340.92	1,341.17	-	0.25	-	0.25
	2,740.54	16.96	13,778.17	16,535.68	2,128.87	619.93	8.71	2,757.51
Financial liabilities								
Non Current borrowings - Non Convertible	-	-	2,792.75	2,792.75	-	2,746.78	-	2,746.78
Debentures (NCD)								
Non Current borrowings - Other than NCD	-	-	4,291.17	4,291.17	-	-	-	-
Lease Liabilities	-	-	193.88	193.88	-	-	-	-
Other Non current financial liabilities	-	-	24.01	24.01	-	-	-	-
Current borrowings	-	-	12,364.63	12,364.63	=	748.25	-	748.25
Trade payables	-	-	4,868.81	4,868.81	-	-	-	-
Derivative liability	0.89	-	-	0.89	=	0.89	-	0.89
Other Current financial liabilities	-	-	1,449.39	1,449.39	-	-	-	-
	0.89	-	25,984.64	25,985.53		3,495.92		3,495.92

The Fair value of cash and cash equivalents, other bank balances, trade receivables, deposits, trade payables approximated their carrying value largely due to short term maturities of these instruments.

Financial instruments with fixed and variable interest rates are evaluated by the Group based on parameters such as interest rates and individual credit worthiness of the counterparty. Based on this evaluation, allowances are taken to account for expected losses of these receivables. Accordingly, fair value of such instruments is not materially different from their carrying amounts.

#### II Measurement of fair values

The Group uses the following hierarchy for determining and disclosing the fair value of financial instruments by valuation technique:

Level 1: quoted (unadjusted) prices in active markets for identical assets or liabilities.

Level 2: other techniques for which all inputs which have a significant effect on the recorded fair value are observable, either directly or indirectly

Level 3: techniques which use inputs that have a significant effect on the recorded fair value that are not based on observable market data.

#### Note 49 Fair Value Measurement (continued)

The following tables show the valuation techniques used in measuring Level 2 and Level 3 fair values, as well as the significant unobservable inputs used.

Туре	Valuation technique				
Fixed rates long term borrowings	The valuation model considers present value of expected payments discounted using an appropriate discounting rate. The fair value of non-convertible debentures is valued using FIMMDA guidelines.				
Forward contracts	The fair value is determined using forward exchange rates at the reporting date.				
Lease Liability	Lease liabilities are valued using Level 3 techniques. A change in one or more of the inputs to reasonably possible alternative assumptions would not change the value significantly.				
Investments in Mutual Fund	The fair values of investments in mutual fund units is based on the net asset value ('NAV') as stated by the issuers of these mutual fund units in the published statements as at Balance Sheet date. NAV represents the price at which the issuer will issue further units of mutual fund and the price at which issuers will redeem such units from the investors.				
Unquoted shares	The Group uses the Discounted Cash Flow valuation technique (in relation to financial assets measured at amortised cost and fair value through profit or loss) which involves determination of present value of expected receipt/ payment discounted using appropriate discounting rates. The fair value so determined for financial asset measured at fair value through profit and loss.				

#### Note 50: Financial Risk Management

#### I Financial Risk Management objectives and policies

The Group's business activities are exposed to a variety of financial risks, namely Credit risk, Liquidity risk, Currency risk, Interest risks and Commodity price risk. The respective company's senior management has the overall responsibility for establishing and governing respective Company's risk management framework. Each company in the group has constituted a Risk Management Committee, which is responsible for developing and monitoring the company's risk management policies. The committee reports regularly to the board of directors on its activities.

Respective company's risk management policies are established to identify and analyse the risks faced by each company, to set appropriate risk limits and controls and to monitor risks and adherence to limits. Risk management policies and systems are reviewed regularly to reflect changes in market conditions and the company's activities.

The audit committee oversees how management monitors compliance with the respective company's risk management policies and procedures, and reviews the adequacy of the risk management framework in relation to the risks faced by the respective company. The audit committee is assisted in its oversight role by internal audit. Internal audit undertakes both regular and adhoc reviews of risk management controls and procedures, the results of which are reported to the audit committee.

#### II a Credit risk

Credit risk is the risk of financial loss to the Group if a customer or counterparty to a financial instrument fails to meet its contractual obligations, and arises principally from the Group's receivables from customers and loans and advances and Bank balances and derivative transactions.

The carrying amount of following financial assets represents the maximum credit exposure:

#### Trade receivables and loans and advances.

The Group's exposure to credit risk is influenced mainly by the individual characteristics of each customer and the geography in which it operates. Credit risk is managed through credit approvals, establishing credit limits and continuously monitoring the creditworthiness of customers to which the respective company grants credit terms in the normal course of business.

The Group has a policy under which each new customer is analysed individually for creditworthiness before offering credit period and delivery terms and conditions. The Group's export sales are backed by letters of credit and insured through Export Credit Guarantee Corporation and accordingly no provision has been made on the same. The Group bifurcates the Domestic Customers into Large Corporates, Distributors and others for Credit monitoring.

#### Note 50 : Financial Risk Management (Continued)

The Group maintains adequate security deposits for sales made to its distributors. For other trade receivables, the Group individually monitors the sanctioned credit limits as against the outstanding balances. Cash terms and advance payments are required for customers of lower credit standing. Accordingly, the Group makes specific provisions against such trade receivables wherever required and monitors the same at periodic intervals.

Customer credit risk of Property development business is managed by requiring customers to pay advances through progress billings before transfer of ownership and also establishes specific payment period for its customers, therefore substantially eliminating the Group's credit risk in this respect.

The Group's credit risk of Property Development business with regard to trade receivable has a high degree of risk diversification, due to the large number of projects of varying sizes and types with numerous different customer categories in a large number of geographical markets.

The Group monitors each loans and advances given and makes any specific provision wherever required.

#### **Credit Risk of Financing Business**

The credit risk is governed by defined credit policies and Board approved DOA which undergo periodic review. The credit policies outline the type of products that can be offered, customer categories, targeted customer profile, credit approval process, DOA and limits etc. Each business unit is required to implement Group's credit policies and procedures and maintain the quality of its credit portfolio.

#### Credit Risk assessment methodology

The Group has a structured credit approval process, which includes a well-established procedure of comprehensive credit appraisal. The credit appraisal process involves critical assessment of quantitative and qualitative parameters subject to review and approval as per defined DOA. The credit assessment involves detailed analysis of industry, business, management, financials, end use etc. An internal rating is also assigned to the borrower based on defined parameters. For retail customers, the credit assessment is based on a parameterised approach, credit risk monitoring and portfolio review. The group measures, monitors and manages credit risk at an individual borrower level. The credit risk for retail borrowers is being managed at portfolio level.

The credit assessment is carried out based on an internal risk assessment framework which rates the customers accordingly to various parameters. Data analytics is extensively used for effective risk monitoring.

Credit risk for loan & advances of Financing business is managed by the Group through credit approvals, establishing credit limits and continuously monitoring the creditworthiness of customers to which the Group grants credit terms in the normal course of business. Further, a major portion of exposure is secured by way of property and fixed deposits. Group also maintains an allowance for impairement that represent its estimate of expected losses in respect of loans & advances.

The Group establishes an allowance for impairment that represents its estimate of expected losses in respect of trade receivables and loans and advances.

The ageing analysis of trade receivables is disclosed in Note 5 and 12.

The movement in Provision for Loss Allowance is as follows:

Particulars	Year ende March 31, 2024	Year ended March 31, 2023
Opening Provision for Loss Allowance	137.23	111.97
Impairment loss recognised	61.35	60.72
Amounts written off	(49.39)	(35.46)
Closing Provision for Loss Allowance	149.19	137.23

#### Note 50: Financial Risk Management (Continued)

#### Bank Balances and derivative transactions

Bank Accounts are maintained / carried out with Banks having high credit ratings

#### Investment in Securities, Loans to Related Parties, Project Deposits and Other Financial Assets by Godrej Properties Limited

The Group has investments in equity instruments, compulsorily convertible debentures / optionally convertible debentures, preference shares, loans to related parties and project deposits. The settlement of such instruments is linked to the completion of the respective underlying projects. The movement in the provision for expected credit loss due to lifetime expected credit loss during the year are as follows:

As at March 31, 2024, the Group had secured project deposits of ₹ 6.11 Crore (Previous Year: ₹ 6.11 Crore) and unsecured loans given to related parties of ₹ 14.47 Crore (Previous Year: ₹ 14.47 Crore), which have been considered as doubtful by the Group. The Group has fully provided such doubtful project deposits and unsecured loans as at March 31, 2022. The Group does not have any Loans for which credit risk has increased significantly in the current and previous year.

Amount ₹ in Crore

Particulars	March 31, 2024	March 31, 2023
Opening balance	52.45	41.82
Add: Impairment loss recognised	10.50	5.63
Less: Impairment loss reversed	(8.32)	5.00
Closing balance	54.64	52.45

#### II b Commodity Price risk

The Group is exposed to commodity risks mainly due to price volatility in agricultural commodities due to unpredictable factors such as weather, government policies, changes in global demand resulting from population growth and changes in standards of living and global production of similar and competitive crops. We enter into fixed price contracts with suppliers and in certain cases, enter into back to back sale contract with customers. We periodically review the open exposure of raw material regularly.

#### III Liquidity risk

Liquidity risk is the risk that the Group will encounter difficulty in meeting the obligations associated with its financial liabilities that are settled by delivering cash or another financial asset. The Group's approach to managing liquidity is to ensure, as far as possible, that it will have sufficient liquidity to meet its liabilities when they are due, under both normal and stressed conditions, without incurring unacceptable losses or risking damage to the Group's reputation.

Management monitors rolling forecasts of the Group's liquidity position on the basis of expected cash flows. This monitoring includes financial ratios and takes into account the accessibility of cash and cash equivalents.

The Group has access to funds from debt markets through loan from banks, commercial papers, fixed deposits from public and other Debt instrument. The Group invests its surplus funds in bank fixed deposits and debt based mutual funds.

#### Liquidity Risk in relation to Financing Business

A risk that the Group will encounter difficulty in meeting its day to day financial obligations is known as liquidity risk. Management of liquidity risk is done as follows:

- (i) ALCO sets the strategy for managing liquidity risk commensurate with the business objectives.
- (ii) ALCO has delegated the responsibility of managing overall liquidity risk and interest rate risk to Treasury. ALCO has set various gap limits for tracking liquidity risk. The CFO and head of treasury monitor the gap limits with actuals and present the same to the MD & CEO.
- (iii) Treasury department manages the liquidity position on a day-to-day basis and reviews daily reports covering the liquidity position of the Group. Treasury team ensures the regulatory compliance to the liquidity risk related limits approved in the ALM policy by ALCO.
- (iv) The Group's approach to managing liquidity is to ensure sufficient liquidity to meet its liabilities when they are due without incurring unacceptable losses or risking damage to the group's reputation.

## Note 50: Financial Risk Management (Continued)

The key elements of the Group's liquidity risk management strategy are as follows:

- (a) Maintaining a diversified funding through market and bank borrowings resources such as debentures, commercial papers, subordinated debt, perpetual debt, Inter-corporate deposits (ICD's), overdraft and bank term loans. Unused bank lines constitute the main liquidity back up to meet the contingency funding plan. Additionally, based on Market scenario, the group also maintains a portfolio of highly liquid mutual fund units.
- (b) Under the ALM guidelines, the dynamic liquidity statement and structural liquidity statement are being prepared periodically to monitor the maturity gaps in the Assets and Liabilities cash flows.
- (c) The Group carries out stress testing of cash flows on periodic basis and shares the results with ALCO to gauge the adequacy of liquidity.

#### Maturity profile of financial liabilities

The following are the remaining contractual maturities of financial liabilities at the reporting date.

Amount ₹ in Crore

March 31, 2024	Carrying	Contractual cash flows				
	amount	Total	within 12	1-2 years	2-5 years	More than 5
			months			years
Non-derivative financial liabilities						
Borrowings	28,807.47	32,100.23	18,521.45	3,297.40	9,795.37	486.02
Lease Liability	188.43	59.88	32.44	14.85	12.59	-
Trade Payables	4,988.99	5,264.63	4,295.23	234.08	735.23	0.08
Other financial liabilities	1,798.36	1,743.51	1,595.67	52.13	70.80	24.91
Derivative financial liabilities						
Forward exchange contracts used for hedging	0.32	0.32	0.32	-	-	-

Amount ₹ in Crore

March 31, 2023	Carrying	Contractual cash flows				
	amount	Total	within 12	1-2 years	2-5 years	More than 5
			months			years
Non-derivative financial liabilities						
Borrowings	19,448.55	20,262.38	12,651.76	1,940.78	3,975.62	1,694.23
Lease Liability	193.88	67.36	25.62	24.09	17.65	-
Trade Payables	4,868.81	4,867.25	3,944.79	156.10	766.36	-
Other financial liabilities	1,473.40	1,456.37	1,456.26	=	-	0.11
Derivative financial liabilities						
Forward exchange contracts used for hedging	0.89	0.88	0.89	-	-	-

#### IV Market risk

Market risk is the risk that changes in market prices – such as foreign exchange rates, interest rates – will affect the Group's income or the value of its holdings of financial instruments. Market risk is attributable to all market risk sensitive financial instruments including investments in Mutual funds, Debentures and Fixed deposits, foreign currency receivables and payables and long term debt. The Group's exposure to market risk primarily related to foreign exchange rate risk, interest rate risk and the market value of investments. The objective of market risk management is to manage and control market risk exposures within acceptable parameters, while optimising the return.

## Note 50: Financial Risk Management (Continued)

#### IV a Currency risk

The Group is exposed to currency risk on account of its borrowings, Receivable for Export and Payables for Import in foreign currency. The functional currency of the Group is Indian Rupee. The Group manages currency exposures within prescribed limits, through use of forward exchange contracts. Foreign exchange transactions are covered with strict limits placed on the amount of uncovered exposure, if any, at any point in time.

#### Exposure to currency risk (Exposure in different currencies converted to functional currency)

The currency profile of financial assets and financial liabilities as at March 31, 2024 and March 31, 2023 are as below:

March 31, 2024	USD	EURO	CHF
Financial assets			
Trade and other receivables	242.49	4.16	-
Less: Forward Contracts	(68.34)		-
	174.15	4.16	-
Financial liabilities			
Trade and other payables	140.92	0.61	0.00
Less: Forward Contracts	(15.98)		
	124.94	0.61	0.00

March 31, 2023	USD	EURO	CHF
Financial assets			
Trade and other receivables	271.68	4.98	
Less: Forward Contracts	(10.27)		
	261.41	4.98	-
Financial liabilities			
Trade and other payables	537.48	0.52	0.02
Less: Forward Contracts	(246.89)		
	290.59	0.52	0.02

The following significant exchange rates have been applied during the year.

	Year-end	spot rate
₹	March 31, 2024	March 31, 2023
USD 1	83.41	82.18
EUR 1	90.12	89.37
CHF 1	105.41	101.63

#### Sensitivity analysis

A reasonably possible strengthening (weakening) of the Indian Rupee against the foreign currencies at March 31 would have affected the measurement of financial instruments denominated in foreign currencies and affected equity and profit or loss by the amounts shown below. This analysis assumes that all other variables, in particular interest rates, remain constant and ignores any impact of forecast sales and purchases.

Amount ₹ in Crore

March 31, 2024	Profit or los	Profit or loss and Equity		
	Strengthening	Weakening		
USD - 3% Movement	(0.49)	0.49		
EUR - 4% Movement	(0.04)	0.04		
GBP - 2% Movement	0.00	(0.00)		
	(0.52)	0.52		

## Note 50: Financial Risk Management (Continued)

Amount ₹ in Crore

March 31, 2023	Profit or loss	Profit or loss and Equity		
	Strengthening	Weakening		
USD - 3% Movement	1.42	(1.42)		
EUR - 3% Movement	(0.20)	0.20		
CHF - 4% movement	0.00	(0.00)		
	1.22	(1.22)		

<sup>\*</sup>Amounts less than 0.01 crore

#### IV b Interest rate risk

Interest rate risk is the risk that the fair value or future cash flows of a financial instrument will fluctuate because of changes in market interest rates. Interest rate risk can be either fair value interest rate risk or cash flow interest rate risk. Fair value interest rate risk is the risk of changes in fair values of fixed interest bearing investments because of fluctuations in the interest rates. Cash flow interest rate risk is the risk that the future cash flows of floating interest bearing investments will fluctuate because of fluctuations in the interest rates.

The management is responsible for the monitoring of the Company's interest rate position. Various variables are considered by the management in structuring the Group's borrowings to achieve a reasonable, competitive, cost of funding.

#### Exposure to interest rate risk

Group's interest rate risk arises from borrowings. The interest rate profile of the Group's interest-bearing financial instruments as reported to the management of the respective Company is as follows.

Amount ₹ in Crore

Particulars	March 31, 2024	March 31, 2023
Financial liabilities		
Fixed rate borrowings	19,250.21	12,962.21
Variable rate borrowings	9,557.26	6,486.34
	28,807.47	19,448.55
Financial assets		
Fixed rate instruments	4,849.76	5,064.29
Variable rate instruments	3.07	-
	4,852.83	5,064.29

#### Fair value sensitivity analysis for fixed-rate instruments

The Group does not account for any fixed-rate financial assets or financial liabilities at fair value through profit or loss. Therefore, a change in interest rates at the reporting date would not affect profit or loss.

#### Cash flow sensitivity analysis for variable-rate instruments

A reasonably possible change of 100 basis points in interest rate would have resulted in variation in the interest expense for the Group by the amounts indicated in the table below. Given that one of the subsidiary companies capitalises interest to the cost of inventory to the extent permissible, the amounts indicated below may have an impact on reported profits over the lifecycle of projects to which such interest is capitalised. This analysis assumes that all other variables, in particular foreign currency exchange rates, remain constant. This calculation also assumes that the change occurs at the balance sheet date and has been calculated based on risk exposures outstanding as at that date. The year end balances are not necessarily representative of the average debt outstanding during the period.

## Note 50 : Financial Risk Management (Continued)

Amount ₹ in Crore

Particulars	Profit o	Profit or (loss)			
	100 bp increase	100 bp decrease			
March 31, 2024					
Variable-rate instruments	(95.57)	95.57			
Interest rate swaps	-	-			
Cash flow sensitivity (net)	(95.57)	95.57			
March 31, 2023					
Variable-rate instruments	(92.33)	92.33			
Interest rate swaps	-	-			
Cash flow sensitivity (net)	(92.33)	92.33			

#### **Forward Contracts**

The Group uses forward exchange contracts to hedge its foreign exchange exposure relating to the underlying transactions and firm commitment in accordance with its forex policy as determined by its Forex Committee. The Group does not use foreign exchange forward contracts for trading or speculation purposes. Forward Contracts outstanding as at March 31, 2024:

#### **Forward Contracts outstanding**

USD in Crore

Particulars	March 31, 2024	March 31, 2023
Forward Contract to Purchase (USD)	-	0.89
[NIL (previous year 17 contracts)]		
Forward Contract to Sell (USD)	0.45	0.13
[10 contracts (previous year 5 contracts)]		

## Note 51: Capital Management

For the purpose of the Group's capital management, capital includes issued capital and other equity reserves (other than Cash Flow Hedge Reserve). The primary objective of the Group's Capital Management is to maximise shareholders value. The Group manages its capital structure and makes adjustments in the light of changes in economic environment and the requirements of the financial covenants.

The Group monitors capital using adjusted net debt to equity ratio. For this purpose, adjusted net debt is defined as total debt less cash and bank balances and Current investments.

Amount ₹ in Crore

Particulars	As at March 31, 2024	As at March 31, 2023
Non-Current Borrowings	11,593.49	7,083.92
Current Borrowings	17,213.98	12,364.63
Gross Debt	28,807.47	19,448.55
Less - Cash and Cash Equivalents	(1,878.81)	(1,576.96)
Less - Other Bank Balances	(1,630.85)	(1,378.03)
Less - Current Investments	(3,135.17)	(2,098.75)
Adjusted Net debt	22,162.64	14,394.80
Total equity	15,118.94	14,302.71
Adjusted Net debt to equity ratio	1.47	1.01

## Note 52: Master netting or similar agreements

The following table presents the recognised financial instruments that are offset, or subject to enforceable master netting arrangements and other similar agreements but not offset, as at March 31, 2024 and March 31, 2023.

Amount ₹ in Crore

Particulars	Effects of offsetting on the balance sheet			Related amounts not offset		
	Gross Amounts	Gross amounts set off in the balance sheet	Net amounts presented in the balance sheet	Amounts subject to master net- ting arrange- ments	Financial instrument collateral	Net amount
As at March 31, 2024						
Financial liabilities						
Derivative instruments	0.19	-	0.19	-	-	0.19

Amount ₹ in Crore

Particulars	Effects of off	fsetting on the	balance sheet	Related amounts not offset		
	Gross Amounts	Gross amounts set off in the balance sheet	Net amounts presented in the balance sheet	Amounts subject to master net- ting arrange- ments	Financial instrument collateral	Net amount
As at March 31, 2023						
Financial liabilities						
Derivative instruments	0.18	-	0.18	-	-	0.18

## Offsetting arrangements

#### **Derivatives**

The Group enters into derivative contracts for hedging foreign exchange exposures. In general, under such agreements, the amounts owed by each counterparty on a single day in respect of all the transactions outstanding in the same currency are aggregated into a single net amount that is payable by one party to the other.

Note 53: Additional Information required under Schedule III to the Companies Act, 2013 of entities consolidated as Subsidiaries / Limited Liability Partnership / Associates / Joint Ventures for the year ended March 31, 2024

Amount ₹ in Crore Name of the entity Net Assets - total assets Share in profit or loss Share in Share in minus total liabilities other comprehensive income total comprehensive income (OCI) (TCI) As % of As % of As % of As % of Amount Amount Amount Amount Consoli-Consolidatconsolidated TCI ed profit or dated net OCI assets loss 1 2 3 5 6 7 8 9 Parent 18.95% 1,516.11 -337 69% (202.52)2% (0.50)-681.93% -203.02 Godrei Industries Limited Subsidiaries Indian 324.55 Godrej Agrovet Limited 18.60% 1,488.45 541.70% 324.87 1.06% (0.32)1090.14% 0.24% 19.06 2.18% 1.31 0.00% 1.31 Godvet Agrochem Limited 4 40% Astec Lifesciences Limited 4.52% 361.51 -51.34% (30.79)1.26% (0.38)-104.70% (31.17)13.25% Creamline Dairy Products Limited 3.10% 248.37 6.77% 4.06 0.39% 3.94 (0.12)182.31 22.53% 13.51 13.41 Godrej Tyson Foods Limited 2.28% 0.33% (0.10)45.05% Godrej Maxximilk Private Limited 0.81% 65.03 -8.89% (5.33)0.05% (0.01)-17.96% (5.35)Godrej Properties Limited 131.37% 10,511.66 941.03% 564.36 3.71% (1.12)1891.87% 563.24 Godrej Projects Development Limited (24.56)-230.67% (138.34)0.71% (0.22)-465.39% (138.56)-0.31% Godrej Garden City Properties Private Limited 0.09% 6.93 -0.34% (0.21)0.00% -0.69% (0.21)Godrej Hillside Properties Private Limited 0.30% 23.83 41.05% 24.62 0.00% 82.70% 24.62 Godrej Home Developers Private Limited 0.00% 0.05 -0.02% (0.01)0.00% -0.04% (0.01)Godrej Living Private Limited -0.14% (10.89)-9.08% (5.44)0.00% -18.29% (5.44)Godrej Prakriti Facilities Private Limited 0.01% 1.13 0.07% 0.04 0.00% 0.14% 0.04 Prakritiplaza Facilities Management Private Limited 0.06 0.01% 0.01 0.00% 0.01 0.00% 0.02% Godrej Highrises Properties Private Limited -0.03% (2.21)0.85% 0.51 0.00% 1.70% 0.51 Godrej Genesis Facilities Management Private 0.00% 0.38 -0.25% (0.15)0.00% -0.51% (0.15)Limited Citystar InfraProjects Limited 0.00% (0.27)-0.11% (0.07)0.00% -0.22% (0.07)Godrej Residency Private Limited -0.17% (13.51)-21.51% (12.90)0.12% -0.04 -43.44% (12.93)Godrej Home Constructions Limited (Classified 9.47% 5.68 0.08% -0.02 19.00% 1.15% 91.91 5.66 as Joint Venture up to March 28, 2023) (Formerly known as Godrej Home Constructions Private Limited) Wonder City Buildcon Limited (Formerly known as 42.46 38.02 -0.02 127.64% 0.53% 63.40% 0.06% 38.00 Wonder City Buildcon Private Limited) Godrej Reserve LLP (Classified as Joint Venture up 0.07% 5.32 2.08% 1.25 0.00% 4.19% 1.25 to September 30, 2022) Maan-Hinje Township Developers LLP (Classified 17.66% 0.00% 10.59 2.07% 165.51 10.59 35.58% as Joint Venture up to March 28, 2023) Godrej Highrises Realty LLP -0.06% (4.62)-0.71% (0.43)0.00% -1.43% (0.43)Godrej Project Developers & Properties LLP -0.46% -0.01% (0.98)(0.27)0.00% -0.92%(0.27)Godrej Skyview LLP 0.00% (0.07)-0.02% (0.01)0.00% -0.04% (0.01)Godrej Green Properties LLP 0.00% (0.06)-0.02% (0.01)0.00% -0.04% (0.01)Godrej Projects (Soma) LLP 0.00% (0.07)-0.02% (0.01)0.00% -0.05% (0.01)Godrej Projects North LLP (Classified as Joint 0.00% 0.00% 0.00% 0.00% 0.00 Venture w.e.f. December 03, 2021) Godrej Athenmark LLP 0.00% (0.19)-0.07% (0.04)0.00% -0.13% (0.04)Godrej City Facilities Management LLP 0.00% (0.05)-0.02% (0.01)0.00% -0.06% (0.02)Godrej Olympia LLP 0.00% (0.05)-0.02% (0.01)0.00% -0.04% (0.01)Godrej Florentine LLP 0.00% (0.00)-0.02% (0.01)0.00% -0.03% (0.01)Ashank Facility Management LLP 0.01% 0.54 -0.15% (0.09)0.00% -0.29% (0.09)Ashank Realty Management LLP 0.00% 0.27 -0.03% (0.02)0.00% -0.06% (0.02)

Note 53: Additional Information required under Schedule III to the Companies Act, 2013 of entities consolidated as Subsidiaries / Limited Liability Partnership / Associates / Joint Ventures for the year ended March 31, 2024 (Continued)

Name of the entity	Net Assets - t minus total		Share in pro	fit or loss	Share other comprehe (OC	ensive income	Share total comprehe (TC	nsive income
	As % of Consoli- dated net assets	Amount	As % of Consolidat- ed profit or loss	Amount	As % of consolidated OCI	Amount	As % of TCI	Amount
1	2	3	4	5	6	7	8	9
Godrej Precast Construction Private Limited	0.00%	(0.05)	-0.04%	(0.02)	0.00%	-	-0.07%	(0.02)
Godrej Green woods Private Limited (w.e.f. May 26, 2020)	0.56%	44.81	-8.43%	(5.06)	0.00%	-	-16.99%	(5.06)
Oasis Landmarks LLP (Classified as Joint Venture upto February 28, 2022)	0.56%	44.86	105.37%	63.19	0.00%		212.25%	63.19
Godrej Realty Private Limited (Classified as Joint Venture upto March 30, 2021)	-0.09%	(6.89)	-1.28%	(0.77)	0.00%	-	-2.58%	(0.77)
Godrej Construction Projects LLP (Classified as Joint Venture upto March 30, 2021)	0.02%	1.91	3.43%	2.06	0.00%	-	6.91%	2.06
Ashank Land & Building Private Limited (w.e.f. May 19, 2022)	-0.06%	(4.67)	-4.97%	(2.98)	0.00%	-	-10.02%	(2.98)
Godrej Real Estate Distribution Company Private Limited (w.e.f. July 20, 2023)	0.00%	(0.00)	-0.01%	(0.00)	0.00%	-	-0.01%	(0.00)
Caroa Properties LLP (w.e.f. Mar 28, 2024)	-0.32%	(25.56)	0.00%	-	0.00%	-	0.00%	0.00
Godrej Vestamark LLP (w.e.f. June 23, 2023)	0.08%	6.13	-151.80%	(91.04)	0.07%	-0.02	-305.85%	(91.06)
Dream World Landmarks LLP (w.e.f. September 30, 2023)	-0.01%	(0.46)	-10.01%	(6.00)	0.00%	-	-20.17%	(6.00)
Godrej Skyline Developers Pvt. Ltd. (w.e.f. September 28, 2023)	-1.02%	(81.56)	-17.44%	(10.46)	0.11%	-0.03	-35.24%	(10.49)
Godrej Capital Limited	31.68%	2,534.48	-1.48%	(0.89)	0.00%	-	-2.99%	(0.89)
Godrej Housing Finance Limited	11.30%	904.23	133.60%	80.12	-0.15%	0.05	269.28%	80.17
Godrej Finance Limited	15.65%	1,252.39	-48.70%	(29.21)	2.21%	-0.67	-100.34%	(29.87)
Godrej One Premisies Management Private Limited	0.00%	0.01	0.00%		0.00%		0.00%	0.00
Godrej Industries Limited Employee Stock Option Trust	0.00%	-	-0.23%	(0.14)	0.00%	-	-0.47%	(0.14)
Foreign								
Godrej International Ltd.	2.02%	161.88	4.59%	2.75	-7.85%	2.37	17.20%	5.12
Godrej International Trading & Investment Pte. Ltd.	0.91%	72.79	13.68%	8.20	-5.89%	1.78	33.53%	9.98
Godrej Properties Worldwide Inc., USA (Dissolved w.e.f. February 02, 2024)		-	-5.45%	(3.27)	0.00%	-	-10.97%	(3.27)
Associates (Investment as per equity method)								
Indian								
Godrej Consumer Products Limited	53.44%	4,275.94	-221.87%	(133.06)	105.59%	-31.89	-554.06%	(164.95)
Foreign Al Rahaba International Trading Limited Liability Company	0.00%	-	0.00%	-	0.00%	-	0.00%	-
Joint Ventures (as per proportionate consolidation / Investment as per equity method)								
Indian								
Omnivore India Capital Trust	0.16%	12.80	-22.60%	(13.56)	0.00%	-	-45.53%	(13.56)
Godrej Redevelopers (Mumbai) Private Limited	0.00%	-	8.76%	5.25	0.00%	-	17.64%	5.25
Godrej Greenview Housing Private Limited	0.00%	-	6.34%	3.80	0.00%	-	12.77%	3.80
Wonder Projects Development Private Limited	0.00%	-	-8.61%	(5.16)	0.00%	-	-17.34%	(5.16)
Godrej Real View Developers Private Limited	0.00%	-	1.61%	0.96	0.00%	-	3.23%	0.96
Pearlite Real Properties Private Limited	0.00%	-	1.05%	0.63	0.00%	-	2.12%	0.63
Godrej Skyline Developers Pvt. Ltd.(Classified as Subsidiary w.e.f. September 28, 2023)	0.00%	-	-36.39%	(21.82)	0.00%	-	-73.31%	(21.82)

Note 53: Additional Information required under Schedule III to the Companies Act, 2013 of entities consolidated as Subsidiaries / Limited Liability Partnership / Associates / Joint Ventures for the year ended March 31, 2024 (Continued)

Name of the entity	Net Assets - 1 minus total		Share in pro	fit or loss	Share other comprehe (OC	nsive income	Amount ₹ in Crore  Share in total comprehensive income (TCI)	
	As % of Consoli- dated net assets	Amount	As % of Consolidat- ed profit or loss	Amount	As % of consolidated OCI	Amount	As % of TCI	Amount
1	2	3	4	5	6	7	8	9
Godrej Green Homes Private Limited	0.00%	-	-94.34%	(56.58)	0.00%	-	-190.05%	(56.58)
Munjal Hospitality Private Limited	0.00%	-	-0.05%	(0.03)	0.00%	-	-0.10%	(0.03)
Vivrut Developers Private Limited	0.00%		0.18%	0.11	0.00%	-	0.37%	0.11
Madhuvan Enterprises Private Limited	0.00%	-	-0.08%	(0.05)	0.00%	-	-0.16%	(0.05)
Godrej Macbricks Private Limited (formerly known as Ashank Macbricks Private Limited)	0.00%	-	3.34%	2.00	0.00%	-	6.73%	2.00
Yerwada Developers Private Limited (w.e.f. January 31, 2022)	0.00%	-	-0.02%	(0.01)	0.00%	-	-0.05%	(0.01)
Vagishwari Land Developers Private Limited	0.00%	-	-0.01%	(0.01)	0.00%	-	-0.02%	(0.01)
Universal Metro Properties LLP	0.00%	-	9.49%	5.69	0.00%	-	19.11%	5.69
Godrej Property Developers LLP (Dissolved w.e.f. March 28, 2024)	0.00%	-	0.00%	-	0.00%	-	0.00%	0.00
Mosiac Landmarks LLP	0.00%	-	0.00%	(0.00)	0.00%	-	-0.01%	(0.00)
Dream World Landmarks LLP (Classified as Subsidiary w.e.f. September 30, 2023)	0.00%	-	7.62%	4.57	0.00%	-	15.35%	4.57
Oxford Realty LLP	0.00%	-	-5.72%	(3.43)	0.00%	-	-11.51%	(3.43)
Godrej SSPDL Green Acres LLP	0.00%	-	-5.49%	(3.29)	0.00%	-	-11.05%	(3.29)
M S Ramaiah Ventures LLP	0.00%	-	-0.64%	(0.39)	0.00%	-	-1.30%	(0.39)
Caroa Properties LLP (Classified as Subsidiary w.e.f. March 28, 2024)	0.00%	-	5.58%	3.34	0.00%	-	11.23%	3.34
Godrej Housing Projects LLP	0.00%	-	1.98%	1.19	0.00%	-	3.99%	1.19
Godrej Amitis Developers LLP (formerly known as Amitis Developers LLP)	0.00%	-	2.03%	1.22	0.00%	-	4.09%	1.22
A R Landcraft LLP	0.00%	-	-13.25%	(7.95)	0.00%	-	-26.69%	(7.95)
Prakhhyat Dwellings LLP	0.00%	-	3.00%	1.80	0.00%	-	6.04%	1.80
Godrej Highview LLP	0.00%	-	-4.14%	(2.48)	0.00%	-	-8.34%	(2.48)
Godrej Irismark LLP	0.00%	-	2.77%	1.66	0.00%	-	5.59%	1.66
Godrej Projects North Star LLP	0.00%	-	5.58%	3.35	0.00%	-	11.24%	3.35
Godrej Developers & Properties LLP	0.00%	-	-1.36%	(0.82)	0.00%	-	-2.74%	(0.82)
Roseberry Estate LLP	0.00%	-	177.25%	106.30	0.00%	-	357.06%	106.30
Godrej Projects North LLP (Classified as Subsidiary upto December 02, 2021)	0.00%	-	-4.26%	(2.55)	0.00%	-	-8.57%	(2.55)
Suncity Infrastructures (Mumbai) LLP	0.00%	-	-5.87%	(3.52)	0.00%	-	-11.82%	(3.52)
Mahalunge Township Developers LLP	0.00%	-	6.30%	3.78	0.00%	-	12.69%	3.78
Manjari Housing Projects LLP	0.00%	-	-8.86%	(5.31)	0.00%		-17.84%	(5.31)
Godrej Vestamark LLP (Classified as Subsidiary w.e.f. June 23, 2023)	0.00%	-	-2.29%	(1.37)	0.00%	-	-4.60%	(1.37)
Manyata Industrial Parks LLP	0.00%	-	0.16%	0.10	0.00%	-	0.32%	0.10
Godrej Odyssey LLP	0.00%	-	-0.01%	(0.00)	0.00%	-	-0.01%	(0.00)
Embellish Houses LLP	0.00%	-	-5.39%	(3.23)	0.00%	-	-10.86%	(3.23)
Foreign								
ACI Godrej Agrovet Private Limited	1.74%	139.12	109.38%	65.60	0.97%	-0.29	219.35%	65.31
Non controlling Interest, Inter-Company Elimination & Consolidation Adjustments	-200.02%	(16,004.24)	-809.37%	(485.40)	-4.47% 	1.35	-1625.88%	(484.05)
TOTAL	100.00%	8,001.31	100%	59.97	100%	(30.20)	100%	29.77

Note 53: Additional Information required under Schedule III to the Companies Act, 2013 of entities consolidated as Subsidiaries / Limited Liability Partnership / Associates / Joint Ventures for the year ended March 31, 2023

Name of the entity	Net Assets - t minus total		Share in pro	ofit or loss	Share other comprehe (OC	nsive income	Share total comprehe (TC	nsive income
	As % of Consolidated net assets	Amount	As % of Consolidated profit or loss	Amount	As % of consolidated OCI	Amount	As % of TCI	Amount
1	2	3	4	5	6	7	8	9
Parent								
Godrej Industries Limited	21.50%	1,716.39	23.86%	232.57	-1%	(1.62)	20.65%	230.95
Subsidiaries								
Indian								
Godrej Agrovet Limited	16.59%	1,324.88	28.25%	275.35	-3.59%	(5.16)	24.16%	270.19
Godvet Agrochem Limited	0.22%	17.74	0.09%	0.92	0.00%	-	0.08%	0.92
Astec Lifesciences Limited	4.94%	394.75	1.62%	15.75	-0.10%	(0.14)	1.40%	15.61
Creamline Dairy Products Limited	3.06%	244.43	-2.21%	(21.51)	0.02%	0.03	-1.92%	(21.48)
Godrej Tyson Foods Limited	2.12%	168.90	0.42%	4.10	-0.07%	(0.09)	0.36%	4.01
Godrej Maxximilk Private Limited	0.57%	45.40	-0.48%	(4.69)	0.00%	-	-0.42%	(4.69)
Godrej Properties Limited	124.56%	9,945.11	67.26%	655.68	0.65%	0.93	58.71%	656.61
Godrej Projects Development Limited	1.49%	118.60	12.87%	125.46	-0.02%	(0.03)	11.22%	125.43
Godrej Garden City Properties Private Limited	0.09%	7.14	-0.02%	(0.24)	0.00%		-0.02%	(0.24)
Godrej Hillside Properties Private Limited	-0.01%	(0.79)	-0.01%	(0.08)	0.00%	-	-0.01%	(80.0)
Godrej Home Developers Private Limited	0.00%	0.07	0.00%	(0.01)	0.00%		0.00%	(0.01)
Godrej Living Private Limited	-0.06%	(5.04)	-0.52%	(5.02)	0.00%	-	-0.45%	(5.02)
Godrej Prakriti Facilities Private Limited	0.01%	1.09	0.01%	0.09	0.00%	-	0.01%	0.09
Prakritiplaza Facilities Management Private Limited	0.00%	0.05	0.00%	0.01	0.00%	-	0.00%	0.01
Godrej Highrises Properties Private Limited	-0.03%	(2.72)	-0.15%	(1.42)	0.00%	-	-0.13%	(1.42)
Godrej Genesis Facilities Management Private Limited	0.01%	0.53	0.00%	(0.03)	0.00%	-	0.00%	(0.03)
Citystar InfraProjects Limited	0.00%	(0.20)	-0.01%	(0.05)	0.00%	-	0.00%	(0.05)
Godrej Residency Private Limited	-0.01%	(0.58)	-0.05%	(0.51)	0.00%		-0.05%	(0.51)
Godrej Home Constructions Limited (Classified as Joint Venture up to Mar 28, 2023) (Formerly known as Godrej Home Constructions Private Limited)	1.08%	86.26	0.00%	-	0.00%	-	0.00%	0.00
Wonder City Buildcon Limited (Classified as Joint Venture up to Mar 28, 2023) (Formerly known as Wonder City Buildcon Private Limited)	0.06%	4.41	0.00%	-	0.00%	-	0.00%	0.00
Godrej Reserve LLP (Classified as Joint Venture up to September 30, 2022)	0.05%	4.08	0.29%	2.80	0.00%	-	0.25%	2.80
Maan-Hinje Township Developers LLP (Classified as Joint Venture up to March 28, 2023)	5.26%	419.60	2.81%	27.35	0.00%	-	2.45%	27.35
Godrej Highrises Realty LLP	-0.05%	(4.19)	-0.04%	(0.35)	0.00%	-	-0.03%	(0.35)
Godrej Project Developers & Properties LLP	-0.01%	(0.70)	-0.02%	(0.23)	0.00%	-	-0.02%	(0.23)
Godrej Skyview LLP	0.00%	(0.05)	0.00%	(0.01)	0.00%	-	0.00%	(0.01)
Godrej Green Properties LLP	0.00%	(0.05)	0.00%	(0.01)	0.00%	-	0.00%	(0.01)
Godrej Projects (Soma) LLP	0.00%	(0.05)	0.00%	(0.01)	0.00%	-	0.00%	(0.01)
Godrej Projects North LLP (Classified as Joint Venture w.e.f. December 03, 2021)	0.00%	-	0.00%	-	0.00%	-	0.00%	0.00
Godrej Athenmark LLP	0.00%	(0.16)	0.00%	(0.03)	0.00%	-	0.00%	(0.03)
Godrej City Facilities Management LLP	0.00%	(0.04)	0.00%	(0.01)	0.00%	-	0.00%	(0.02)
Godrej Olympia LLP	0.00%	(0.03)	0.00%	(0.01)	0.00%	-	0.00%	(0.01)
Godrej Florentine LLP	0.00%	0.01	0.00%	(0.01)	0.00%	-	0.00%	(0.01)
Ashank Facility Management LLP	0.00%	0.14	0.00%	0.04	0.00%		0.00%	0.04
Ashank Realty Management LLP	0.00%	0.29	-0.01%	(0.07)	0.00%	-	-0.01%	(0.07)
Godrej Precast Construction Private Limited	0.00%	(0.03)	0.00%	(0.01)	0.00%	-	0.00%	(0.01)

Note 53: Additional Information required under Schedule III to the Companies Act, 2013 of entities consolidated as Subsidiaries / Limited Liability Partnership / Associates / Joint Ventures for the year ended March 31, 2023 (Continued)

Name of the entity	Net Assets - t minus total		Share in pro	fit or loss	Share other comprehe (OC	nsive income	Share in total comprehensive income (TCI)	
	As % of Consolidated net assets	Amount	As % of Consolidated profit or loss	Amount	As % of consolidated OCI	Amount	As % of TCI	Amount
1	2	3	4	5	6	7	8	9
Godrej Green woods Private Limited (w.e.f. May 26, 2020)	0.62%	49.87	-0.58%	(5.61)	0.00%	-	-0.50%	(5.61)
Oasis Landmarks LLP (Classified as Joint Venture upto February 28, 2022)	0.16%	12.44	10.35%	100.88	0.00%	-	9.02%	100.88
Godrej Realty Private Limited (Classified as Joint Venture upto March 30, 2021)	-0.09%	(7.31)	-0.07%	(0.71)	0.00%	-	-0.06%	(0.71)
Godrej Construction Projects LLP (Classified as Joint Venture upto March 30, 2021)	0.14%	10.86	0.74%	7.21	0.00%	-	0.64%	7.21
Ashank Land & Building Private Limited (w.e.f. May 19, 2022)	-0.02%	(1.69)	-0.17%	(1.69)	0.00%	-	-0.15%	(1.69)
Godrej Capital Limited	19.85%	1,584.76	-0.02%	(0.16)	0.00%		-0.01%	(0.16)
Godrej Housing Finance Limited	8.46%	675.67	3.90%	38.02	0.15%	0.21	3.42%	38.23
Godrej Finance Limited	6.04%	482.64	-7.08%	(68.98)	-0.17%	-0.25	-6.19%	(69.23)
Godrej One Premisies Management Private Limited	0.00%	0.01	0.00%	-	0.00%	-	0.00%	0.00
Foreign								
Godrej International Ltd.	1.96%	156.76	0.22%	2.18	8.40%	12.06	1.27%	14.24
Godrej Properties Worldwide Inc., USA	0.04%	3.19	0.03%	0.32	0.16%	0.23	0.05%	0.58
Godrej International Trading & Investment Pte. Ltd.	0.79%	62.82	1.05%	10.26	2.99%	4.29	1.30%	14.55
Minority interest in all subsidiaries								
Associates (Investment as per equity method)								
Indian								
Godrej Consumer Products Limited	36.44%	2,909.75	41.47%	404.22	91.45%	131.32	47.89%	535.54
Foreign								
Al Rahaba International Trading Limited Liability Company	0.00%	-	0.00%	-	-	-	0.00%	0.00
Joint Ventures (as per proportionate consolidation / Investment as per equity method)								
Indian								
Omnivore India Capital Trust	0.44%	34.81	-0.09%	(0.91)	0.00%	-	-0.08%	(0.91)
Godrej Redevelopers (Mumbai) Private Limited	0.00%	-	0.43%	4.17	0.00%	-	0%	4.17
Wonder City Buildcon Limited (Classified as Subsidary w.e.f March 29, 2023) (Formerly known as Wonder City Buildcon Private Limited)	0.00%	-	0.81%	7.87	0.00%	-	0.70%	7.87
Godrej Home Constructions Limited (Classified as Subsidary w.e.f March 29, 2023) (Formerly known as Godrej Home Constructions Private Limited)	0	-	0.00%	0.05	0	-	0.00%	0.05
Godrej Greenview Housing Private Limited	0.00%	-	0.16%	1.55		-	0.14%	1.55
Wonder Projects Development Private Limited	0	-	-0.58%	(5.69)	0	-	-0.51%	(5.69)
Godrej Real View Developers Private Limited	0.00%	-	0.12%	1.19	0.00%	-	0.11%	1.19
Pearlite Real Properties Private Limited	0.00%		1.01%	9.82	0.00%	-	0.88%	9.82
Godrej Skyline Developers Private Limited	0.00%	-	-1.00%	(9.78)	0.00%	-	-0.87%	(9.78)
Godrej Green Homes Private Limited	0.00%	-	-6.98%	(68.06)	0.00%	-	-6.09%	(68.06)
Munjal Hospitality Private Limited	0.00%	-	0.00%	(0.02)	0.00%	-	0.00%	(0.02
Yujya Developers Private Limited (merged with Madhuvan Enterprises Private Limited order dated March 16, 2023 effective from April 01, 2021)	0.00%	-	0.00%	(0.03)	0.00%	-	0.00%	(0.03)
Vivrut Developers Private Limited	0.00%	-	0.00%	0.01	0.00%	-	0.00%	0.01
	0.00%		0.00%		0.00%		0.00%	0.00

Note 53: Additional Information required under Schedule III to the Companies Act, 2013 of entities consolidated as Subsidiaries / Limited Liability Partnership / Associates / Joint Ventures for the year ended March 31, 2023 (Continued)

Name of the entity	Net Assets - t minus total		·		Share in other comprehensive income (OCI)		Share in total comprehensive income (TCI)	
	As % of Consolidated net assets	Amount	As % of Consolidated profit or loss	Amount	As % of consolidated OCI	Amount	As % of TCI	Amount
1	2	3	4	5	6	7	8	9
Godrej Macbricks Private Limited (formerly known as Ashank Macbricks Private Limited)	0.00%	-	-0.19%	(1.89)	0.00%	-	-0.17%	(1.89)
Yerwada Developers Private Limited (w.e.f. January 31, 2022)	0.00%	-	0.00%	0.05	0.00%	-	0.00%	0.05
Vagishwari Land Developers Private Limited	0.00%	-	0.00%	(0.01)	0.00%	-	0.00%	(0.01)
Universal Metro Properties LLP	0.00%	-	-0.31%	(3.05)	0.00%	-	-0.27%	(3.05)
Godrej Property Developers LLP	0.00%	-	0.00%	(0.00)	0.00%	-	0.00%	(0.00)
Mosiac Landmarks LLP	0.00%	-	0.00%	(0.00)	0.00%	-	0.00%	(0.00)
Dream World Landmarks LLP	0.00%	-	-0.07%	(0.65)	0.00%	-	-0.06%	(0.65)
Oxford Realty LLP	0.00%	-	1.07%	10.42	0.00%	-	0.93%	10.42
Godrej SSPDL Green Acres LLP	0.00%	-	-0.14%	(1.34)	0.00%	-	-0.12%	(1.34)
Oasis Landmarks LLP (Classified as Subsidiary w.e.f. March 01, 2022)	0.00%	-	0.00%	-	0.00%	-	0.00%	0.00
M S Ramaiah Ventures LLP	0.00%	-	-0.03%	(0.31)	0.00%	-	-0.03%	(0.31)
Caroa Properties LLP	0.00%	-	0.02%	0.15	0.00%	-	0.01%	0.15
Godrej Housing Projects LLP	0.00%	-	0.97%	9.46	0.00%	-	0.85%	9.46
Godrej Amitis Developers LLP (formerly known as Amitis Developers LLP)	0.00%	-	1.62%	15.77	0.00%	-	1.41%	15.77
A R Landcraft LLP	0.00%	-	-0.69%	(6.76)	0.00%	-	-0.60%	(6.76)
Prakhhyat Dwellings LLP	0.00%	-	-0.99%	(9.70)	0.00%	-	-0.87%	(9.70)
Bavdhan Realty @ Pune 21 LLP (upto November 24, 2021)	0.00%	-	0.00%	-	0.00%	-	0.00%	0.00
Godrej Highview LLP	0.00%	-	-0.64%	(6.28)	0.00%	-	-0.56%	(6.28)
Godrej Irismark LLP	0.00%	-	0.34%	3.29	0.00%	-	0.29%	3.29
Godrej Projects North Star LLP	0.00%	-	5.18%	50.49	0.00%	-	4.51%	50.49
Godrej Developers & Properties LLP	0.00%	-	-0.36%	(3.54)	0.00%	-	-0.32%	(3.54)
Godrej Reserve LLP (Classified as Subsidary w.e.f. October 1, 2022)	0.00%	-	-0.05%	(0.53)	0.00%	-	-0.05%	(0.53)
Roseberry Estate LLP	0.00%	-	-1.01%	(9.86)	0.00%	-	-0.88%	(9.86)
Maan-Hinje Township Developers LLP (Classified as Subsidary w.e.f. March 29, 2023)	0.00%	-	-0.90%	(8.77)	0.00%	-	-0.78%	(8.77)
Godrej Projects North LLP (Classified as Subsidiary upto December 02, 2021)	0.00%	-	-0.45%	(4.37)	0.00%	-	-0.39%	(4.37)
Suncity Infrastructures (Mumbai) LLP	0.00%	-	-0.36%	(3.50)	0.00%	-	-0.31%	(3.50)
Mahalunge Township Developers LLP	0.00%	-	-0.12%	(1.12)	0.00%	-	-0.10%	(1.12)
Manjari Housing Projects LLP	0.00%	-	0.80%	7.79	0.00%	-	0.70%	7.79
Godrej Vestamark LLP	0.00%	-	-1.56%	(15.20)	0.00%	-	-1.36%	(15.20)
Manyata Industrial Parks LLP	0.00%	-	0.01%	0.15	0.00%	-	0.01%	0.15
Godrej Odyssey LLP	0.00%	-	0.00%	(0.00)	0.00%	-	0.00%	(0.00)
Embellish Houses LLP	0.00%	-	-0.25%	(2.47)	0.00%	-	-0.22%	(2.47)
Foreign								
ACI Godrej Agrovet Private Limited	1.34%	106.62	3.37%	32.89	0.56%	0.80	3.01%	33.68
Non controlling Interest , Inter-company Elimination & Consolidation Adjustments	-157.59%	(12,582.15)	-82.91%	(808.21)	0.70%	1.01	-72.18%	(807.20)
TOTAL	100.00%	7,984.28	100%	974.78	100%	143.60	100%	1,118.38

## Note 54: Business Combinations

#### I Acquisition of Godrej Vestamark LLP (GVLLP)

On June 23, 2023, Godrej Properties Limited GPL (subsidiary company of Godrej Industries Limited) has acquired additional 22.46 percent profit sharing of GVLLP by giving exit to its joint venture partners, a LLP engaged primarily in the business of real estate construction, development and other related activities. As a result, GPL's profit sharing in GVLLP increased from 77.54 percent to 100 percent, alongwith acquisition of control.

#### (a) Consideration transferred

The following table summarises the acquisition date fair value of major class of consideration transferred:

Amount (₹ crores)

Particulars	Amount
Consideration paid in cash	100.00
Total consideration	100.00

#### (b) Identifiable assets acquired and liabilities assumed

The following table summarises the acquisition date fair value of assets acquired, fair value of the consideration transferred:

Description	Amount
Property, plant and equipment	4.92
Intangible assets	-
Non-current financial assets	0.17
Income tax assets (Net)	1.39
Inventories	2,315.51
Current financial assets	13.42
Other Current Non Financial Assets	40.39
Non-Current Liabilities	(0.08)
Current tax liabilities	-
Current financial liabilities	(1,409.22)
Other Current Non Financial Liabilities	(575.64)
Provisions	(0.05)
Net Assets	390.81
Net Assets acquired	100.00

### (c) Capital Reserve

Capital Reserve arising from the acquisition has been determined as follows:

Description	Amount
Consideration transferred (refer note (a) above)	100.00
Fair value of net identifiable assets (refer note (b) above)	100.00
Capital reserve	-

(d) From the date of acquisition, GVLLP contributed ₹ 510.54 crore revenue from operations and ₹ 13.32 crore loss to the Group during the year ended March 31, 2024.

## Note 54: Business Combinations (Continued)

#### II Acquisition of Godrej Skyline Developers Private Limited (Skyline)

On September 28, 2023, Godrej Properties Limited GPL (subsidiary company of Godrej Industries Limited) has acquired additional 49 percent equity interest of Skyline, a company engaged primarily in the business of real estate construction, development and other related activities. As a result, GPL's equity interest in Skyline increased from 44 percent to 93 percent, alongwith acquisition of control from Joint control.

#### (a) Consideration transferred

The following table summarises the acquisition date fair value of major class of consideration transferred:

Amount (₹ crores)

Particulars	Amount
Consideration paid in cash	0.65
Total consideration	0.65

#### (b) Identifiable assets acquired and liabilities assumed

The following table summarises the acquisition date fair value of assets acquired, fair value of the consideration transferred:

Description	Amount
Property, plant and equipment	12.74
Intangible assets	0.05
Non-current financial assets	0.50
Deferred Tax Assets (Net)	11.26
Income tax assets (Net)	1.20
Inventories	1,282.44
Current financial assets	59.38
Other Current Non Financial Assets	107.29
Non-Current Liabilities	-
Current tax liabilities	-
Current financial liabilities	(545.43)
Deferred tax liabilities	-
Other Current Non Financial Liabilities	(927.69)
Provisions	(0.41)
Net Assets	1.33
Net Assets acquired	0.65

#### (c) Capital Reserve

Capital Reserve arising from the acquisition has been determined as follows:

Description	Amounts
Consideration transferred (refer note (a) above)	0.65
Fair value of net identifiable assets (refer note (b) above)	0.65
Capital reserve	-

(d) From the date of acquisition, Skyline contributed ₹ 268.30 crores revenue from operations and ₹ 8.00 crores of profit to the Group during the year ended March 31, 2024.

## Note 54: Business Combinations (Continued)

## III Acquisition of Dreamworld Landmarks LLP (DWLLP)

On September 30, 2023, Godrej Properties Limited GPL (subsidiary company of Godrej Industries Limited) acquired control over the DWLLP though profit/(loss) share in LLP is 40 percent, a limited liability firm engaged primarily in the business of real estate construction, development and other related activities.

#### (a) Consideration transferred

The following table summarises the acquisition date fair value of major class of consideration transferred:

Amount (₹ crores)

Particulars	Amount
Consideration paid in cash	-
Total consideration	-

#### (b) Identifiable assets acquired and liabilities assumed

The following table summarises the acquisition date fair value of assets acquired, fair value of the consideration transferred:

Description	Amount
Property, plant and equipment	0.15
Intangible assets	0.02
Capital Work-in-Progress	-
Non-current financial assets	-
Deferred Tax Assets (Net)	14.96
Income tax assets (Net)	0.28
Inventories	417.68
Current financial assets	92.36
Other Current Non Financial Assets	12.18
Deferred tax liabilities	-
Current financial liabilities	(390.28)
Other Current Non Financial Liabilities	(30.43)
Provisions	(0.35)
Net Assets	116.57
Net Assets acquired	-

#### (c) Capital Reserve

Capital Reserve arising from the acquisition has been determined as follows:

Description	Amounts
Consideration transferred (refer note (a) above)	-
Fair value of net identifiable assets (refer note (b) above)	-
Capital reserve	-

(d) From the date of acquisition, DWLLP contributed ₹ 43.29 crore revenue from operations and ₹ Nil profit to the Group during the year ended March 31, 2024.

## Note 54: Business Combinations (Continued)

## IV Acquisition of Caroa Properties LLP (CPLLP)

On March 28, 2024, Godrej Properties Limited GPL (subsidiary company of Godrej Industries Limited) acquired additional 22.60 percent share in capital and profit & loss share of CPLLP, a limited liability firm engaged primarily in the business of real estate construction, development and other related activities. As a result, GPL's profit and Loss share in CPLLP increased from 35 percent to 57.60 percent, alongwith acquisition of control from Joint control.

#### (a) Consideration transferred

The following table summarises the acquisition date fair value of major class of consideration transferred:

Amount (₹ crores)

Particulars	Amount
Consideration paid in cash	159.09
Total consideration	159.09

#### (b) Identifiable assets acquired and liabilities assumed

The following table summarises the acquisition date fair value of assets acquired, fair value of the consideration transferred:

Description	Amount
Property, plant and equipment	11.13
Intangible assets	0.00
Capital Work-in-Progress	0.24
Non-current financial assets	26.45
Deferred Tax Assets (Net)	13.48
Income tax assets (Net)	7.02
Inventories	1,449.99
Current financial assets	89.56
Other Current Non Financial Assets	91.47
Deferred tax liabilities	-
Current financial liabilities	(457.89)
Other Current Non Financial Liabilities	(526.66)
Provisions	(0.58)
Net Assets	704.21
Net Assets acquired	159.09

#### (c) Capital Reserve

Capital Reserve arising from the acquisition has been determined as follows:

Description	Amounts
Consideration transferred (refer note (a) above)	159.09
Fair value of net identifiable assets (refer note (b) above)	159.10
Capital reserve	0.00

- (d) From the date of acquisition, Caroa Properties LLP contributed ₹ Nil revenue from operations and ₹ Nil profit to the Group during the year ended March 31, 2024.
- (e) The Group would have recorded additional revenue of ₹ 714.29 crore and additional loss of ₹ 11.28 crore of the combined entity for the current reporting period as though the acquisition date for all business combinations that occurred during the year had been as of the beginning of the annual reporting period.

## Note 54: Business Combinations (Continued)

#### V Acquisition of Maan Hinje Township Developers LLP (MHTD LLP)

On March 29, 2023, Godrej Properties Limited GPL (subsidiary company of Godrej Industries Limited) acquired additional 49 percent share in capital and profit & loss share of MHTD LLP, a limited liability firm engaged primarily in the business of real estate construction, development and other related activities. As a result, GPL's profit and Loss share in MHTD LLP increased from 50 percent to 99 percent, alongwith acquisition of control from Joint control.

## (a) Consideration transferred

The following table summarises the acquisition date fair value of major class of consideration transferred:

Amount (₹ crores)

Particulars	Amount
Consideration paid in cash	0.00
Total consideration	0.00

#### (b) Identifiable assets acquired and liabilities assumed

The following table summarises the acquisition date fair value of assets acquired, fair value of the consideration transferred:

Description	Amount
Property, plant and equipment	1.04
Intangible assets	0.01
Capital Work-in-Progress	2.18
Deferred Tax Assets (Net)	-
Income tax assets (Net)	1.68
Inventories	1,044.28
Current financial assets	45.25
Other Current Non Financial Assets	23.12
Deferred tax liabilities	(0.73)
Current financial liabilities	(1,008.24)
Other Current Non Financial Liabilities	(106.28)
Provisions	(0.13)
Net Assets	2.17
Net Assets acquired	1.06

#### (c) Capital Reserve

Capital Reserve arising from the acquisition has been determined as follows:

Description	Amounts
Consideration transferred (refer note (a) above)	-
Fair value of net identifiable assets (refer note (b) above)	1.06
Capital reserve	1.06

(d) From the date of acquisition, Maan Hinje Township Developers LLP contributed ₹ 74.40 crore revenue from operations and ₹ 27.35 crore profit to the Group during the year ended March 31, 2023.

## Note 54: Business Combinations (Continued)

## VI Acquisition of Wonder City Buildcon Private Limited (WCBPL)

On March 29, 2023, Godrej Properties Limited GPL (subsidiary company of Godrej Industries Limited) acquired additional 48.90 percent equity interest of WCBPL, a company engaged primarily in the business of real estate construction, development and other related activities. As a result, GPL's equity interest in WCBPL increased from 25.10 percent to 74 percent, alongwith acquisition of control from Joint control.

### (a) Consideration transferred

The following table summarises the acquisition date fair value of major class of consideration transferred:

Amount (₹ crores)

Particulars	Amount
Consideration paid in cash	0.85
Total consideration	0.85

#### (b) Identifiable assets acquired and liabilities assumed

The following table summarises the acquisition date fair value of assets acquired, fair value of the consideration transferred:

Description	Amount
Property, plant and equipment	0.32
Intangible assets	0.00
Non-Current Financial Assets	9.06
Income tax assets (Net)	0.77
Inventories	49.28
Current financial assets	56.55
Other Current Non Financial Assets	13.46
Non-Current liabilities	(0.10)
Current tax liabilities	(0.27)
Current financial liabilities	(109.57)
Deferred tax liabilities	0.32
Other Current Non Financial Liabilities	(17.61)
Provisions	(0.05)
Net Assets	2.15
Net Assets acquired	1.05

## (c) Capital Reserve

Capital Reserve arising from the acquisition has been determined as follows:

Description	Amounts
Consideration transferred (refer note (a) above)	0.85
Fair value of net identifiable assets (refer note (b) above)	1.05
Capital reserve	0.20

(d) From the date of acquisition, WCBPL contributed ₹ NIL revenue from operations and ₹ NIL profit to the Group during the year ended March 31, 2023.

## Note 54: Business Combinations (Continued)

#### VII Acquisition of Godrej Home Constructions Private Limited

On March 29, 2023, Godrej Properties Limited GPL (subsidiary company of Godrej Industries Limited) acquired additional 48.90 percent equity interest of Godrej Home Constructions Private Limited, a company incorporated under the provision of the Companies Act 1956, engaged primarily in the business of real estate construction, development and other related activities. As a result, GPL's equity interest in in Godrej Home Constructions Private Limited increased from 25.10 percent to 74 percent, alongwith acquisition of control from Joint control.

#### (a) Consideration transferred

The following table summarises the acquisition date fair value of major class of consideration transferred:

Amount (₹ crores)

Particulars	Amount
Consideration paid in cash	28.19
Total consideration	28.19

#### (b) Identifiable assets acquired and liabilities assumed

The following table summarises the acquisition date fair value of assets acquired, fair value of the consideration transferred:

Description	Amount
Property, plant and equipment	0.08
Income tax assets (Net)	2.07
Inventories	117.74
Current financial assets	110.09
Other Current Non Financial Assets	10.44
Current financial liabilities	(52.78)
Other Current Non Financial Liabilities	(107.30)
Provisions	(0.15)
Current tax liabilities	(0.33)
Net Assets	79.85
Net Assets acquired	39.04

#### (c) Capital Reserve

Capital Reserve arising from the acquisition has been determined as follows:

Description	Amounts
Consideration transferred (refer note (a) above)	28.19
Fair value of net identifiable assets (refer note (b) above)	39.04
Capital reserve	10.85

(d) From the date of acquisition, GHCPL contributed ₹ NIL revenue from operations and ₹ NIL profit to the Group during the year ended March 31, 2023.

## Note 54: Business Combinations (Continued)

#### VIII Acquisition of Godrej Reserve LLP

On October 1, 2022, Godrej Properties Limited GPL (subsidiary company of Godrej Industries Limited) acquired additional 78.10 percent share in capital and profit & loss share of Godrej Reserve LLP, a limited liability firm engaged primarily in the business of real estate construction, development and other related activities. As a result, GPL's equity interest in in Godrej Reserve LLP increased from 21.70 percent to 99.80 percent, alongwith acquisition of control from Joint control.

#### (a) Consideration transferred

The following table summarises the acquisition date fair value of major class of consideration transferred:

Amount (₹ crores)

Particulars	Amount
Consideration paid in cash	0.01
Total consideration	0.01

#### (b) Identifiable assets acquired and liabilities assumed

The following table summarises the acquisition date fair value of assets acquired, fair value of the consideration transferred:

Description	Amount
Property, plant and equipment	0.22
Intangibles	0.00
Income tax assests (net)	2.17
Inventories	21.28
Current financial assets	36.30
Other Current Non Financial Assets	1.65
Deferred tax liabilities	(0.23)
Current financial liabilities	(38.01)
Other Current Non Financial Liabilities	(23.38)
Provisions	(0.06)
Net Assets	(0.04)
Net Assets acquired	(0.03)

#### (c) Capital Reserve

Capital Reserve arising from the acquisition has been determined as follows:

Description	Amounts
Consideration transferred (refer note (a) above)	0.01
Fair value of net identifiable assets (refer note (b) above)	(0.03)
Capital reserve	(0.04)

(d) From the date of acquisition, Godrej Reserve LLP contributed ₹ 4.22 crore of revenue from operations and ₹ 2.80 crore of profit to the Group during the year ended March 31, 2023.

₹ 0.00 represents amount less than ₹ 50,000

#### IX Closure of Veg Oils Division (Company's Factory situated at Wadala, Mumbai, Maharashtra)

The Board evaluated the operations of Veg-oils Division (Company's Factory situated at Wadala, Mumbai, Maharashtra) and in the best interest of the Company and its stakeholders, the operations of the Veg-oils Division have been closed during the year. The impact of the closure on the financial statements is not material.

## Note: 55 Utilisation of Borrowed Fund and Share Premium

- a) To the best of our knowledge and belief the Company and its Subsidiaries, Joint Ventures, Associates incorporated in India have not advanced or loaned or invested (either from borrowed funds or share premium or any other sources or kind of funds) to or in any other person(s) or entity(ies), including foreign entities ("Intermediaries"), with the understanding, whether recorded in writing or otherwise, that the Intermediary shall, directly or indirectly lend or invest in other persons or entities identified in any manner whatsoever by or on behalf of the Company and its Subsidiaries, Joint Ventures, Associates incorporated in India ("Ultimate Beneficiaries") or provide any guarantee, security or the like on behalf of the Ultimate Beneficiaries. The transactions between Company and its subsidiary and one of the subsidary of the Company with its step down subsidiary has been eliminated in the Consolidated financial statements.
- b) To the best of our knowledge and belief, no funds have been received by the Company and its Subsidiaries, Joint Ventures, Associates incorporated in India from any person(s) or entity(ies), including foreign entities ("Funding Parties"), with the understanding, whether recorded in writing or otherwise, that the Company and its Subsidiaries, Joint Ventures, Associates incorporated in India shall, directly or indirectly, lend or invest in other persons or entities identified in any manner whatsoever ("Ultimate Beneficiaries") by or on behalf of the Funding Party or provide any guarantee, security or the like to or on behalf of the Ultimate Beneficiaries.

#### Note 56: Transactions with Struck off Companies

Amount ₹ in Crore

Sr. No	Name of struck off company	Nature of transactions	Transactions during the year March 31, 2024	Balance outstand- ing as at March 31,	Relationship with the Struck off company
				2024	
1	J M Water Treatment India Private Limited	Receivable	-	0.00	Non-Related Party
2	Utkarsh Agro Industries Pvt Ltd	Receivable	0.00	0.00	Non-Related Party
3	Brand Batua E Solutions Private Limited	Payable	-	(0.02)	Non-Related Party
4	Maestro Energy Private Limited	Payable	-	(0.03)	Non-Related Party
5	Sara Cattle Feeds Private Limited	Payable	-	(0.01)	Non-Related Party
6	Ackntech Software Solutions Private Limited	Payable	-	(0.00)	Non-Related Party
7	Agrisy Layer Farm Private Limited	Payable	-	(0.00)	Non-Related Party
8	Nedumkandam Agro Trading Company Private Limited	Payable	0.01	(0.03)	Non-Related Party
9	Yeerla Retail Private Limited	Payable	-	(0.00)	Non-Related Party
10	Dudha Dairy & Services Limited	Payable	0.00	(0.00)	Non-Related Party
11	GSLD Egg and Agro Pvt Ltd	Payable	-	(0.00)	Non-Related Party
12	Kannauj Chemicals & Seeds Pvt Ltd	Payable	0.00	-	Non-Related Party
13	Dikshita Hatcheries And Farms Private Limited	Payable	(0.00)	(0.00)	Non-Related Party
14	Madhapur New Café Hospitality	Payable	0.17	(0.03)	Non-Related Party
15	Classic Integrated Solutions Private Limited	Project Related expenses	-	0.00	Non-Related Party
16	NMF Concepts Private Limited	Other Expenses	-	0.03	Non-Related Party
17	My Sunny Balcony Private Limited	Consultancy Charges	-	0.00	Non-Related Party
18	Ginza Hotels Private Limited	Other Expenses	-	0.00	Non-Related Party
19	Atelier Realtech Private Limited	Advertising and Marketing Expenses	-	0.00	Non-Related Party
20	Kevin Construction Private Limited	Other Expenses	-	0.00	Non-Related Party
21	Digipace Consulting (O P S )	Brokerage Expenses	-	0.00	Non-Related Party
22	Siddharam Infrastructure Pvt Ltd	Other Expenses	-	0.00	Non-Related Party

Note 56: Transactions with Struck off Companies (Continued)

Amount ₹ in Crore

2	Name of struck off company	Nature of transactions	Transactions during the	Balance outstand-	Relationship with the Struck
2			year March 31, 2023	ing as at March 31, 2023	off company
3	Nedumkandam Agro Trading Company	Receivables	0.02	0.00	Non-Related Party
	Tyagi Agriscience Pvt Ltd	Receivables	0.00	-	Non-Related Party
	Utkarsh Agro Industries Pvt Ltd	Payables	-	(0.00)	Non-Related Party
4	Dudha Dairy & Services Limited	Payables	0.00	(0.00)	Non-Related Party
5	GSLD Egg and Agro Pvt Ltd	Payables	-	(0.00)	Non-Related Party
6	Acknotech Software Solutions Private	Payables	0.00	(0.00)	Non-Related Party
7	Dikshita Hatcheries and Farms Pvt Ltd	Payables	0.00	(0.00)	Non-Related Party
8	Agrisy Layer Farm Private Limited	Payables	-	(0.00)	Non-Related Party
9	Maestro Energy Pvt Ltd	Payables	-	(0.01)	Non-Related Party
10	Krushnaraj Agro Jaggery Powder Pvt Ltd	Payables	0.00	-	Non-Related Party
11	Yeerla Retail Private Limited	Payables	-	(0.00)	Non-Related Party
12	Kannauj Chemicals & Seeds Pvt Ltd	Payables	0.00	(0.00)	Non-Related Party
13	Biobe Living Technologies Private Limited	Project Related expenses	-	0.00	Non-Related Party
14	Brand Managers Media Private Limited	Advertising and Marketing Expenses	-	0.00	Non-Related Party
15	Classic Integrated Solutions Private Limited	Project Related expenses	-	0.00	Non-Related Party
16	My Sunny Balcony Private Limited	Consultancy Charges	-	0.00	Non-Related Party
17	Reliance Communications Infrastructure Limited	Broadband charges	-	-	Non-Related Party
18	SC Power Solutions Private Limited	Project Related expenses	-	0.00	Non-Related Party
19	Ginza Hotels Private Limited	Other Expenses	-	0.00	Non-Related Party
20	Swarnasathi Advisory Services Pvt. Ltd	Customer Dues	-	0.00	Non-Related Party
21	Amitash Gas Engineers Pvt. Ltd	Project Related expenses	-	0.01	Non-Related Party
22	TGS Vertical Transportation Private Limited	Project Related expenses	-	0.01	Non-Related Party
23	Atelier Realtech Private Limited	Advertising and Marketing Expenses	-	0.00	Non-Related Party
24	AIMS Education Private Limited	Customer Dues	0.00	0.00	Non-Related Party
25	Kevin Construction Private Limited	Other Expenses	0.01	0.00	Non-Related Party
26	Feligrat Global Solutions Private Limited	Other Expenses	0.01	0.00	Non-Related Party
27	3H Health And Hygiene Pvt. Ltd	Payables	0.02	-	Non-Related Party

Amount less than ₹ 0.01 crore.

#### Note 57: IND AS 115 - Revenue from Contracts with Customers for Property Development

- (a) The amount of ₹ 1,220.84 Crore (Previous Year: ₹ 547.60 Crore) recognised in contract liabilities at the beginning of the year has been recognised as revenue during the year ended March 31, 2024.
- (b) Significant changes in contract asset and contract liabilities balances are as follows:

Amount ₹ in Crore

Particulars	March 31, 2024	March 31, 2023
Contract asset (refer note 16)		
At the beginning of the reporting period	186.82	191.31
Change due to revenue recorded based on measure of progress during the year	274.78	(4.49)
Significant change due to business combination	23.03	-
At the end of the reporting period	484.63	186.82
Contract liability (refer note 27)		
At the beginning of the reporting period	2,261.87	846.46
Change due to collection and revenue recorded based on measure of progress during the year	5,402.15	1,358.20
Significant financing component (Net of transfer to Statement of Profit and Loss)	475.77	57.21
Significant change due to business combination	671.95	-
At the end of the reporting period	8,811.74	2,261.87

#### (c) Performance obligation for Property Development

The Group is also engaged in the business of real estate construction, development and other related activities.

All the Contracts entered with the customers consists of a single performance obligation thereby the consideration allocated to the performance obligation is based on standalone selling prices.

Revenue is recognised upon transfer of control of residential and commercial units to customers for an amount that reflects the consideration which the Group expects to receive in exchange for those units. The trigger for revenue recognition is normally completion of the project or receipt of approvals on completion from relevant authorities or intimation to the customer of completion, post which the contract becomes non-cancellable by the parties.

The revenue is measured at the transaction price agreed under the contract. In certain cases, the Group has contracts where the period between the transfer of the promised goods or services to the customer and payment by the customer exceeds one year. As a consequence, the Group adjusts the transaction price for the effects of a significant financing component.

Any costs incurred that do not contribute to satisfying performance obligations are excluded from the Group's input methods of revenue recognition as the amounts are not reflective of our transferring control of the system to the customer. Significant judgment is required to evaluate assumptions related to the amount of net contract revenues, including the impact of any performance incentives, liquidated damages, and other forms of variable consideration.

If estimated incremental costs on any contract, are greater than the net contract revenues, the Group recognises the entire estimated loss in the period the loss becomes known.

The aggregate amount of the transaction price allocated to the performance obligations that are unsatisfied (or partially unsatisfied) as at March 31, 2024 is ₹ 14,057.88 Crore (Previous Year: ₹ 7,647.89 Crore) out of which ₹ 9,511.07 Crore (Previous Year: ₹ 3332.55 Crore), which will be recognised as revenue over a period of 1-2 years and ₹ 4,201.83 Crore (Previous Year: ₹ 4408.64 Crore) which will be recognised over a period of 2-4 years.

#### Note: 58

Godrej Projects Development Limited ("GPDL"), a wholly owned subsidiary of the Godrej Properties Limited (subsidiary company of Godrej Industries Limited), for one of its projects, Godrej Summit in Gurgaon, which was completed in phases in 2017 and 2018, has appointed an external expert to undertake a detailed independent assessment of a quality issue discovered in the project. This assessment identified the presence of chloride in the concrete used in the project, which when in contact with water, leads to corrosion of steel reinforcement. The external experts advised that with the required repair and maintenance framework, the building is expected to perform as per its intended design life. Accordingly, an estimated amount of ₹ 155.00 crore towards repair, maintenance, customer claims, or any ancillary costs has been provided Other Expenses (Refer Note 35 b). GPDL has also made an offer to buy back units or to provide rentals to all the unit holders of the project till completion of required repair & maintenance. Accordingly, units bought back from customers have been accounted as Stock In Trade.

#### Note: 59

There are no significant subsequent events that would require adjustments or disclosures in these consolidated Ind-AS financial statements as on the balance sheet date.

As per our Report attached

For Kalyaniwalla & Mistry LLP

Chartered Accountants

Firm Regn. No.: 104607W/ W100166

N. B. Godrej

Chairman and Managing Director

DIN: 00066195

**Clement Pinto** 

Chief Financial Officer Mumbai, May 17, 2024 For and on behalf of the Board of Directors of

Godrej Industries Limited

CIN No.: L24241MH1988PLC097781

Vishal Sharma

Executive Director & CEO (Chemicals)

DIN: 00085416

Tejal Jariwala Company Secretary

Jamshed K. Udwadia Partner M.No. :124658 Mumbai, May 17, 2024



To the Members of Godrei Industries Limited

## Report on the Audit of the Standalone Ind-AS Financial Statements

#### Opinion

We have audited the accompanying standalone Ind-AS financial statements of **GODREJ INDUSTRIES LIMITED** (the "Company"), which comprise the Balance Sheet as at March 31, 2024 and the Statement of Profit and Loss (including Other Comprehensive Income), Statement of Changes in Equity and the Statement of Cash Flows for the year then ended, and Notes to the standalone Ind-AS financial statements, including a summary of material accounting policies and other explanatory information, (hereinafter referred to as "standalone Ind-AS financial statements") in which are included Returns for the year ended on that date audited by the branch auditor of the Company's branch incorporated in United Kingdom.

In our opinion and to the best of our information and according to the explanations given to us and based on the consideration of audit report of the branch auditor on the financial statements of a branch as was audited by the branch auditor, the aforesaid standalone Ind-AS financial statements give the information required by the Companies Act, 2013 ("Act") in the manner so required and give a true and fair view in conformity with the Indian Accounting Standards prescribed under section 133 of the Act read with the Companies (Indian Accounting Standard) Rules, 2015, as amended, ("Ind AS") and with accounting principles generally accepted in India, of the state of affairs of the Company as at March 31, 2024 and its loss and total comprehensive loss, changes in equity and its cash flows for the year ended on that date.

#### **Basis for Opinion**

We conducted our audit of the standalone Ind-AS financial statements in accordance with the Standards on Auditing (SAs) specified under Section 143(10) of the Act. Our responsibilities under those standards are further described in the Auditor's Responsibilities for the Audit of the Standalone Ind-AS Financial Statements section of our report. We are independent of the Company in accordance with the Code of Ethics issued by the Institute of Chartered Accountants of India together with the ethical requirements that are relevant to our audit of the standalone Ind-AS financial statements under the provisions of the Act and the Rules thereunder, and we have fulfilled our other ethical responsibilities in accordance with these requirements and the Code of Ethics. We believe that the audit evidence we have obtained is sufficient and appropriate to provide a basis for our opinion.

### **Key Audit Matter**

Key audit matters are those matters that, in our professional judgment, were of most significance in our audit of the standalone Ind-AS financial statements of the current period. These matters were addressed in the context of our audit of the standalone Ind-AS financial statements as a whole, and in forming our opinion thereon, and we do not provide a separate opinion on these matters. We have determined the matter described below to be the key audit matter to be communicated in our report.

#### **Description of Key Audit Matter**

#### Revenue recognition

(Refer note 2.13 and note 27 to the standalone Ind-AS financial statements)

#### **Key Audit Matter**

As per Ind AS 115 - 'Revenue from Contracts with Customers' revenue is recognized on transfer of control of goods or services to a customer, which is on dispatch / delivery as per the terms of contracts, at an amount that reflects the consideration to which the Company is expected to be entitled to in exchange for those goods or services.

Revenue recognition includes determination of pricing, effect of discounts, sales returns and adjustments for freight reimbursements.

Due to the significance of the area and the risk of revenue being fraudulently overstated through manipulation on the timing of transfer of control, revenue recognition is considered as a key audit matter.

#### How the matter was addressed in our audit

Our audit procedures to assess revenue recognition from sale of goods included the following:

- Assessed the revenue recognition accounting policies by comparing with Ind AS 115 - "Revenue from Contracts with Customers".
- Understood and evaluated the design and implementation and tested the operating effectiveness of key controls relating to revenue recognition.
- Tested the design, implementation and operating effectiveness of the Company's key general Information Technology (IT) controls and key IT application controls over the Company's systems for revenue recognition, by involving our IT specialists.

## **Description of Key Audit Matter (Continued)**

Key Audit Matter (continued)	How the matter was addressed in our audit
	<ul> <li>Tested sales transactions on a sample basis by comparing the underlying sales invoices, sales orders, dispatch and delivery documents to assess whether revenue was recognized appropriately.</li> </ul>
	<ul> <li>Tested the timing of recognition of revenue including performing cut-off procedures, to determine whether the same is in line with the terms of contracts.</li> </ul>
	Examined manual journal entries posted to revenue to identify any unusual or irregular items.

#### Information Other than the Standalone Ind-AS Financial Statements and Auditor's Report Thereon

The Company's Board of Directors is responsible for the other information. The other information comprises the Board's Report including Annexures to Board's Report, and Report on Corporate Governance, but does not include the standalone Ind-AS financial statements and our auditor's report thereon which we obtained prior to the date of this auditor's report.

Our opinion on the standalone Ind-AS financial statements does not cover the other information and we do not express any form of assurance conclusion thereon.

In connection with our audit of the standalone Ind-AS financial statements, our responsibility is to read the other information, and, in doing so, consider whether the other information is materially inconsistent with the standalone Ind-AS financial statements, or our knowledge obtained in the audit, or otherwise appears to be materially misstated.

If, based on the work we have performed, we conclude that there is a material misstatement of this other information, we are required to report that fact. We have nothing to report in this regard.

## Responsibilities of Management and Those Charged with Governance for the Standalone Ind-AS Financial Statements

The Company's Board of Directors is responsible for the matters stated in Section 134 (5) of the Companies Act, 2013 ("the Act") with respect to the preparation of these standalone Ind-AS Financial Statements that give a true and fair view of the financial position, financial performance, changes in equity and the cash flows of the Company in accordance with the accounting principles generally accepted in India, including the Accounting Standards specified under section 133 of the Act. This responsibility also includes maintenance of adequate accounting records in accordance with the provisions of the Act for safeguarding of the assets of the Company and for preventing and detecting frauds and other irregularities; selection and application of appropriate accounting policies; making judgments and estimates that are reasonable and prudent; and design, implementation and maintenance of adequate internal financial controls that were operating effectively for ensuring the accuracy and completeness of the accounting records, relevant to the preparation and presentation of the standalone Ind-AS financial statements that give a true and fair view and are free from material misstatement, whether due to fraud or error.

In preparing the standalone Ind-AS financial statements, the Board of Directors is responsible for assessing the Company's ability to continue as a going concern, disclosing, as applicable, matters related to going concern and using the going concern basis of accounting unless the Board of Directors either intends to liquidate the Company or to cease operations, or has no realistic alternative but to do so.

Those Board of Directors are also responsible for overseeing the Company's financial reporting process.

#### Auditor's Responsibilities for the Audit of the Standalone Ind-AS Financial Statements

Our objectives are to obtain reasonable assurance about whether the standalone Ind-AS financial statements as a whole are free from material misstatement, whether due to fraud or error, and to issue an auditor's report that includes our opinion. Reasonable assurance is a high level of assurance but is not a guarantee that an audit conducted in accordance with SAs will always detect a material misstatement when it exists. Misstatements can arise from fraud or error and are considered material if, individually or in aggregate, they could reasonably be expected to influence the economic decisions of users taken on the basis of these standalone Ind-AS Financial Statements.

## Auditor's Responsibilities for the Audit of the Standalone Ind-AS Financial Statements (Continued)

As part of an audit in accordance with SAs, we exercise professional judgment and maintain professional skepticism throughout the audit. We also:

- Identify and assess the risks of material misstatement of the financial statements, whether due to fraud or error, design and
  perform audit procedures responsive to those risks, and obtain audit evidence that is sufficient and appropriate to provide a
  basis for our opinion. The risk of not detecting a material misstatement resulting from fraud is higher than for one resulting
  from error, as fraud may involve collusion, forgery, intentional omissions, misrepresentations, or the override of internal
  control.
- Obtain an understanding of internal control relevant to the audit in order to design audit procedures that are appropriate in the circumstances. Under Section 143(3)(i) of the Companies Act, 2013, we are also responsible for expressing our opinion on whether the Company has adequate internal financial controls with reference to financial statements in place and the operating effectiveness of such controls.
- Evaluate the appropriateness of accounting policies used and the reasonableness of accounting estimates and related disclosures made by Management.
- Conclude on the appropriateness of Management's use of the going concern basis of accounting and, based on the audit evidence obtained, whether a material uncertainty exists related to events or conditions that may cast significant doubt on the Company's ability to continue as a going concern. If we conclude that a material uncertainty exists, we are required to draw attention in our auditor's report to the related disclosures in the financial statements or, if such disclosures are inadequate, to modify our opinion. Our conclusions are based on the audit evidence obtained up to the date of our auditor's report. However, future events or conditions may cause the Company to cease to continue as a going concern.
- Evaluate the overall presentation, structure and content of the financial statements, including the disclosures, and whether the financial statements represent the underlying transactions and events in a manner that achieves fair presentation.

Materiality is the magnitude of misstatements in the financial statements that, individually or in aggregate, makes it probable that the economic decisions of the users of the financial statements may be influenced. We consider quantitative materiality and qualitative factors in (i) planning the scope of our audit work and in evaluating the results of our work; and (ii) to evaluate the effect of any identified misstatements in the standalone Ind-AS financial statements.

We communicate with those charged with governance regarding, among other matters, the planned scope and timing of the audit and significant audit findings, including any significant deficiencies in internal control that we identify during our audit.

We also provide those charged with governance with a statement that we have complied with relevant ethical requirements regarding independence, and to communicate with them all relationships and other matters that may reasonably be thought to bear on our independence, and where applicable, related safeguards.

From the matters communicated with those charged with governance, we determine those matters that were of most significance in the audit of the standalone Ind-AS financial statements of the current period and are therefore the key audit matters. We describe these matters in our auditor's report unless law or regulation precludes public disclosure about the matter or when, in extremely rare circumstances, we determine that a matter should not be communicated in our report because the adverse consequences of doing so would reasonably be expected to outweigh the public interest benefits of such communication.

## **Other Matter**

The standalone Ind-AS financial statements include the audited financial statements of one branch in United Kingdom, whose financial statements reflect total assets of ₹ 0.16 crore as at March 31, 2024, total revenue of ₹ Nil and total net (loss) after tax ₹ (1.51) crore for the year ended March 31, 2024, before giving effect to consolidation adjustments as considered in the standalone Ind-AS financial statements, which has been audited by its branch auditor. The branch auditor's report on the financial statements of this branch has been furnished to us by the Management. Our opinion on the standalone Ind-AS financial statements, in so far as it relates to the amounts and disclosures included in respect of this branch, is based solely on the report of such auditor.

Our opinion is not modified in respect of this matter.

## Report on Other Legal and Regulatory Requirements

- 1. As required by the Companies (Auditor's Report) Order, 2020 ("the Order") issued by the Central Government of India in terms of Section 143 (11) of the Companies Act, 2013, we give in the "Annexure A" a statement on the matters specified in paragraphs 3 and 4 of the Order, to the extent applicable.
- 2. (A) As required by Section 143(3) of the Act, we report that:
  - a. We have sought and obtained all the information and explanations which to the best of our knowledge and belief were necessary for the purposes of our audit.
  - b. In our opinion, proper books of account as required by law have been kept by the Company so far as it appears from our examination of those books.
  - c. The report on the accounts of the branch office of the Company audited under Section 143(8) of the Act by branch auditor have been sent to us and have been properly dealt with by us in preparing this report;
  - d. The Balance Sheet, the Statement of Profit and Loss (including other comprehensive income), the Statement of Changes in Equity and the Statement of Cash Flows dealt with by this Report are in agreement with the books of account.
  - e. In our opinion, the aforesaid standalone Ind-AS financial statements comply with the Ind AS specified under Section 133 of the Act, read with relevant rules issued thereunder.
  - f. On the basis of the written representations received from the directors as on March 31, 2024, taken on record by the Board of Directors, none of the directors of the Company is disqualified as on March 31, 2024 from being appointed as a director in terms of Section 164 (2) of the Act.
  - g. With respect to the adequacy of the internal financial controls with reference to standalone Ind-AS financial statements of the Company and the operating effectiveness of such controls, refer to our separate Report in "Annexure B".
  - (B) With respect to the other matters to be included in the Auditor's Report in accordance with Rule 11 of the Companies (Audit and Auditors) Rules, 2014, in our opinion and to the best of our information and according to the explanations given to us:
    - a. The Company has disclosed the impact of pending litigations on its financial position in its standalone Ind-AS financial statements Refer Note 25 to the standalone Ind-AS financial statements.
    - b. The Company did not have any long-term contracts including derivative contracts for which there were any material foreseeable losses as at March 31, 2024.
    - c. There has been no delay in transferring the amounts required to be transferred to the Investor Education and Protection Fund by the Company.
    - d. (i) The Management has represented that, to the best of its knowledge and belief, other than as disclosed in note 48 to the standalone Ind-AS financial statements, no funds have been advanced or loaned or invested (either from borrowed funds or share premium or any other sources or kind of funds) by the Company to or in any other persons or entities, including foreign entities ("Intermediaries"), with the understanding, whether recorded in writing or otherwise, that the Intermediary shall directly or indirectly lend or invest in other persons or entities identified in any manner whatsoever by or on behalf of the Company ("Ultimate Beneficiaries") or provide any guarantee, security or the like to or on behalf of the Ultimate Beneficiaries.
      - (ii) The Management has represented, that, to the best of its knowledge and belief, no funds have been received by the Company from any persons or entities, including foreign entities ("Funding Parties"), with the understanding, whether recorded in writing or otherwise, that the Company shall directly or indirectly, lend or invest in other persons or entities identified in any manner whatsoever by or on behalf of the Funding Party ("Ultimate Beneficiaries") or provide any guarantee, security or the like from or on behalf of the Ultimate Beneficiaries.

## Report on Other Legal and Regulatory Requirements (Continued)

- (iii) Based on such audit procedures as considered reasonable and appropriate in the circumstances, nothing has come to our notice that has caused us to believe that the representations under sub-clause (i) and (ii) of Rule 11(e), as provided under (d)(i) and (d)(ii) above, contain any material misstatement.
- e. The Company has neither declared nor paid any dividend during the year.
- f. Based on our examination which included test checks, the Company has used an accounting software for maintaining its books of account which has a feature of recording audit trail (edit log) facility and the same has operated throughout the year for all relevant transactions recorded in the software. Further, during the course of our audit we did not come across any instance of the audit trail feature being tampered with.
  - As proviso to Rule 3(1) of the Companies (Accounts) Rules, 2014 is applicable from April 01, 2023, reporting under Rule 11 (g) of the Companies (Audit and Auditors) Rules, 2014 on preservation of audit trail as per the statutory requirements for record retention is not applicable for the year ended March 31, 2024.
- (C) In our opinion and according to information and explanations given to us and based on our examination of the records of the Company, the Company has paid / provided managerial remuneration in accordance with the requisite approvals mandated by the provisions of Section 197 of the Act.

# For KALYANIWALLA & MISTRY LLP CHARTERED ACCOUNTANTS

Firm Registration No. 104607W/W100166

Jamshed K. Udwadia PARTNER Membership No. 124658

UDIN: 24124658BKAIZC6358 Mumbai, May 17, 2024

## Annexure 'A' to the Independent Auditor's Report

Referred to in Paragraph 1 under 'Report on Other Legal and Regulatory Requirements' section of our Independent Auditor's Report to the members of the Company on the standalone Ind-AS financial statements for the year ended March 31, 2024:

#### Statement on Matters Specified in paragraphs 3 and 4 of the Companies (Auditors Report) Order, 2020:

- i) (a) (A) The Company has maintained proper records showing full particulars, including quantitative details and the situation of Property, Plant and Equipment (including Right of Use Assets and Investment Properties).
  - (B) The Company has maintained proper records showing full particulars of intangible assets.
  - (b) According to the information and explanations given to us and on the basis of our examination of the records of the Company, the Company has a regular programme of physical verification of its Property, Plant and Equipment (including Right of Use Assets and Investment Properties) by which all Property, Plant and Equipment (including Right of Use Assets and Investment Properties) are verified in a phased manner over a period of three years. In accordance with this programme, certain Property, Plant and Equipment were verified during the year. In our opinion, this periodicity of physical verification is reasonable having regard to the size of the Company and the nature of its assets. No material discrepancies were noticed on such verification.
  - (c) According to the information and explanations given to us, and based on the audit procedures performed by us, the title deeds of immovable properties including Investment Properties (other than immovable properties where the Company is the lessee and the leases agreements are duly executed in favour of the lessee) disclosed in the standalone Ind-AS financial statements are held in the name of the Company.
  - (d) According to the information and explanations given to us, and based on the audit procedures performed by us, the Company has not revalued its Property, Plant and Equipment (including Right of Use Assets) or intangible assets or both during the year.
  - (e) Based on the information and explanations provided to us and our verification of the books and records of the Company, no proceedings have been initiated during the year or are pending against the Company as at March 31, 2024 for holding any benami property under the Benami Transactions (Prohibition) Act, 1988 and rules made thereunder.
- ii) (a) The inventories, except for goods-in-transit and stocks lying with third parties, have been physically verified by the management during the year. For stocks lying with third parties at the year-end, written confirmations have been obtained and for goods-in-transit subsequent evidence of receipts has been linked with inventory records. In our opinion, the frequency of such verification is reasonable, and procedures and coverage as followed by management were appropriate. No discrepancies were noticed on verification between the physical stocks and the book records that were 10% or more in the aggregate of each class of inventory.
  - (b) According to the information and explanations given to us and on the basis of our examination of the records of the Company, the Company has been sanctioned working capital limits in excess of five crore rupees, in aggregate, from a bank on the basis of security of current assets. In our opinion, the quarterly returns or statements filed by the Company with such a bank are in agreement with the books of account of the Company.
- (a) According to the information and explanations given to us and on the basis of our examination of the records of the Company, the Company has not provided any guarantee or security or granted any loans or advances in the nature of loans, secured or unsecured to companies, firms, limited liability partnership or any other parties during the year. The Company has made investments in companies during the year but has not made any investments in firms and limited liability partnerships during the year.
  - (b) According to the information and explanations given to us and based on the audit procedures performed by us, we are of the opinion that the investments made during the year are prima facie, not prejudicial to the interest of the Company.
  - (c) According to the information and explanations given to us and on the basis of our examination of the records of the Company, the Company has not given any loans and advances in the nature of loans to any party during the year. Accordingly, reporting under provisions of paragraph 3(iii) (c) to (f) of the Order is not applicable to the Company.
- iv) According to the information and explanations given to us and on the basis of our examination of the records of the Company, the Company has not given any loans or security as specified under sections 185 and 186 of the Companies

Statement on Matters Specified in paragraphs 3 and 4 of the Companies (Auditors Report) Order, 2020: (Continued)

Act, 2013 ("the Act"). In respect of the investments made and guarantees provided by the Company, in our opinion the provisions of section 186 of the Act have been complied with. The Company has not provided any security to the parties covered under Section 186 of the Act.

- v) The Company has not accepted any deposits or amounts which are deemed to be deposits from the public. Accordingly, reporting under provisions of paragraph 3(v) of the Order is not applicable to the Company.
- vi) We have broadly reviewed the books of account maintained by the Company pursuant to the rules made by the Central Government for maintenance of cost records under Section 148 of the Companies Act, 2013, and are of the opinion that prima facie, the prescribed accounts and records have been made and maintained.
- vii) (a) According to the information and explanations given to us, and based on the audit procedures performed by us, in our opinion, amounts deducted / accrued in the books of account in respect of undisputed statutory dues including Goods and Services Tax ('GST'), Provident fund, Employees' State Insurance, Income-Tax, Duty of Customs, Profession Tax, Cess and other statutory dues have been regularly deposited by the Company with the appropriate authorities wherever applicable, and there are no such outstanding dues as at March 31, 2024, for a period of more than six months from the date they became payable.
  - (b) According to the information and explanations given to us and on the basis of our examination of the records of the Company, statutory dues relating to Sales tax, Octroi, Stamp duty, Excise duty, Custom duty and Income Tax which have not been deposited on account of any dispute are as follow:

Name of Statute	Nature of dues	Amount not deposited on account of demand (₹ In crore)	Period to which the amount relates	Forum where dispute is pending
Central Excise Act, 1944	Excise duty	0.25	2012-13	CESTAT
Central Excise Act, 1944	Excise duty	0.47	2009-13	CESTAT
Central Excise Act, 1944	Excise duty	0.20	2013-15	Commissioner (Appeals)
Central Excise Act, 1944	Excise duty	0.16	2011-12, 2014-15	Assistant Commissioner
Central Excise Act, 1944	Excise duty	0.14	2011-12	CESTAT
Custom Duty Act	Custom Duty	0.51	2004-05	Commissioner (Appeals)
Custom Duty Act	Custom Duty	10.69	2019-20	CESTAT
Central Sales Tax Act 1956 and Local Sales Tax Act	Sales Tax	11.11	2002-03, 2003-04	Supreme Court
Octroi	Octroi	0.24	1997-2003	Tribunal
Octroi	Octroi	0.03	1997-98	Deputy Commissioner
Octroi	Octroi	0.02	1998-99, 2000-01	Supreme Court
Maharashtra Stamp Act	Stamp duty	1.82	2000-01	Controlling Revenue Authority
Income-tax Act, 1961	Income tax	3.81	AY 2007-2008, AY 2008 - 2009	Assessing Officer
Income-tax Act, 1961	Income tax	67.86	AY 2009-2010, AY 2013-2014 to AY 2016-2017, AY 2018- 2019 and AY 2022-2023	CIT (A)
Income-tax Act, 1961	Income tax	43.41	AY 1989-1990, AY 1990-1991, AY 1998-1999, AY 1993-94, AY 1996-97 AY 1997-98, AY 2000- 01 to AY 2002-03, AY 2011-12, AY 2012-2013	High Court
Income-tax Act, 1961	Income tax	5.19	AY 2010-11	Supreme Court
Goods and Service Tax, 2017	GST	0.09	March 2018 to July 2018	Commissioner (Appeals)
Goods and Service Tax, 2017	GST	11.39	2017-2022	Commissioner (Appeals)

## Statement on Matters Specified in paragraphs 3 and 4 of the Companies (Auditors Report) Order, 2020: (Continued)

- viii) According to the information and explanations given to us, and based on the audit procedures performed by us, we have not come across any transactions not recorded in the books of account which have been surrendered or disclosed as income during the year in the tax assessments under the Income Tax Act, 1961.
- ix) (a) According to the information and explanations given to us and based on the audit procedures performed by us, the Company has not defaulted in repayment of any loans or other borrowings or in the payment of interest thereon to any lender.
  - (b) According to the information and explanations given to us and based on the audit procedures performed by us, the Company has not been declared a wilful defaulter by any bank or financial institution or other lender.
  - (c) In our opinion and according to the information and explanations given to us by the management, term loans were applied for the purpose for which the loans were obtained.
  - (d) According to the information and explanations given to us, and based on the audit procedures performed by us, and on an overall examination of the standalone Ind-AS financial statements of the Company, we report that no funds raised on short-term basis have been used for long-term purposes by the Company.
  - (e) According to the information and explanations given to us and on an overall examination of the standalone Ind-AS financial statements of the Company, we report that the Company has not taken any funds from any entity or person on account of or to meet the obligations of its subsidiaries, associates or joint ventures as defined under the Act.
  - (f) According to the information and explanations given to us, and based on the audit procedures performed by us, the Company has not raised any loans during the year by way of pledge of securities held in its subsidiaries, associates or joint ventures.
- x) (a) The Company has not raised any money by way of initial public offer or further public offer (including debt instruments) during the year. Accordingly, the provisions of paragraph 3 (x) (a) of the Order are not applicable to the Company.
  - (b) The Company has not made any preferential allotment or private placement of shares or fully, partially or optionally convertible debentures during the year. Accordingly, reporting under provisions of paragraph 3 (x) (b) of the Order is not applicable to the Company.
- xi) (a) Based on examination of the books and records of the Company and according to the information and explanations given to us, considering the principles of materiality outlined in Standards on Auditing, we report that no fraud by the Company or on the Company has been noticed or reported during the course of audit.
  - (b) In view of what is reported above in clause xi(a), the reporting under clause xi(b) of the Order is not applicable.
  - (c) According to the information and explanations given to us and as represented to us by the management, there are no whistle blower complaints received by the Company during the year.
- xii) In our opinion and according to the information and explanations given to us, the Company is not a Nidhi Company. Accordingly, reporting under provisions of paragraphs 3(xii) (a) to (c) of the Order is not applicable to the Company.
- xiii) According to the information and explanations and records made available to us by the Company and audit procedures performed by us, all transactions with related parties are in compliance with sections 177 and 188 of the Act where applicable and details of such transactions have been disclosed in the standalone Ind-AS financial statements, as required by the applicable accounting standards.
- xiv) (a) In our opinion the Company has an internal audit system commensurate with the size and nature of its business.
  - (b) We have considered the internal audit reports of the Company issued during the financial year for the period under audit.
- xv) According to the information and explanations given to us, in our opinion during the year the Company has not entered into any non-cash transactions with its directors or persons connected with its directors and hence provisions of section 192 of the Act are not applicable to the Company.
- xvi) (a) According to the information and explanations given to us, the Company is not required to be registered under Section 45-IA of the Reserve Bank of India Act, 1934. Accordingly, reporting under the provision of paragraph 3(xvi) (a) of the Order is not applicable.

Statement on Matters Specified in paragraphs 3 and 4 of the Companies (Auditors Report) Order, 2020: (Continued)

- (b) The Company has not conducted any Non-Banking Financial or Housing Finance activities. Accordingly, reporting under the provision of paragraph 3(xvi)(b) of the Order is not applicable.
- (c) The Company is not a Core Investment Company (CIC) as defined in the regulations made by the Reserve Bank of India. Accordingly, reporting under the provision of paragraph 3(xvi)(c) of the Order is not applicable.
- (d) According to the information and explanations given to us, the Group does not have more than one Core Investment Company (CIC), therefore reporting under provisions of paragraph 3 (xvi) (d) of the Order is not applicable to the Company.
- xvii) The Company has incurred cash losses of ₹ 115.81 crore in the current financial year and has not incurred cash losses in the immediately preceding financial year.
- xviii) There has been no resignation of the statutory auditors during the year. Accordingly, reporting under provision of paragraph 3 (xviii) of the Order is not applicable.
- According to the information and explanations given to us and on the basis of the financial ratios, ageing and expected dates of realization of financial assets and payment of financial liabilities, other information accompanying the standalone Ind-AS financial statements, our knowledge of the Board of Directors and Management plans and based on our examination of the evidence supporting the assumptions, nothing has come to our attention, which causes us to believe that any material uncertainty exists as on the date of the audit report indicating that the Company is not capable of meeting its liabilities existing at the date of balance sheet as and when they fall due within a period of one year from the balance sheet date. We, however, state that this is not an assurance as to the future viability of the Company. We further state that our reporting is based on the facts up to the date of the audit report and we neither give any guarantee nor any assurance that all liabilities falling due within a period of one year from the balance sheet date, will get discharged by the Company as and when they fall due.
- xx) The requirements as stipulated by the provisions of Section 135 are not applicable to the Company. Accordingly, reporting under provisions of paragraph 3(xx)(a) and 3(xx)(b) of the Order is not applicable.
- xxi) The reporting under paragraph 3(xxi) of the Order is not applicable in respect of audit of standalone Ind-AS financial statements. Accordingly, no comment in respect of paragraph 3 (xxi) of the Order has been included in this report.

For KALYANIWALLA & MISTRY LLP CHARTERED ACCOUNTANTS Firm Registration No. 104607W/W100166

Jamshed K. Udwadia

PARTNER Membership No. 124658 UDIN: 24124658BKAIZC6358 Mumbai, May 17, 2024

## Annexure B to the Independent Auditor's report

The Annexure referred to in Paragraph 2 (A) (g) under 'Report on Other Legal and Regulatory Requirements' of our Independent Auditor's Report to the members of the Company on the standalone Ind-AS financial statements for the year ended March 31, 2024:

Report on the Internal Financial Controls with reference to standalone Ind-AS financial statements under Clause (i) of Sub-section 3 of Section 143 of the Companies Act, 2013 ("the Act")

We have audited the internal financial controls with reference to standalone Ind-AS financial statements of **GODREJ INDUSTRIES LIMITED** ("the Company") as at March 31, 2024 in conjunction with our audit of the standalone Ind-AS financial statements of the Company for the year ended on that date.

## Responsibilities of Management and Those Charged with Governance for Internal Financial Controls

The Company's Management is responsible for establishing and maintaining internal financial controls based on the internal control over financial reporting criteria established by the Company considering the essential components of internal control stated in the Guidance Note on Audit of Internal Financial Controls over Financial Reporting (the "Guidance Note") issued by the Institute of Chartered Accountants of India ('ICAI'). These responsibilities include the design, implementation and maintenance of adequate internal financial controls that were operating effectively for ensuring the orderly and efficient conduct of its business, including adherence to company's policies, the safeguarding of its assets, the prevention and detection of frauds and errors, the accuracy and completeness of the accounting records, and the timely preparation of reliable financial information, as required under the Act.

#### Auditor's Responsibility

Our responsibility is to express an opinion on the Company's internal financial controls with reference to standalone Ind-AS financial statements based on our audit. We conducted our audit in accordance with the Guidance Note on Audit of Internal Financial Controls over Financial Reporting (the "Guidance Note") and the Standards on Auditing, prescribed under section 143(10) of the Companies Act, 2013, to the extent applicable to an audit of internal financial controls with reference to standalone Ind-AS financial statements, both issued by the ICAI. Those Standards and the Guidance Note require that we comply with ethical requirements and plan and perform the audit to obtain reasonable assurance about whether adequate internal financial controls with reference to standalone Ind-AS financial statements was established and maintained and if such controls operated effectively in all material respects.

Our audit involves performing procedures to obtain audit evidence about the adequacy of the internal financial controls system with reference to standalone Ind-AS financial statements and their operating effectiveness. Our audit of internal financial controls with reference to standalone Ind-AS financial statements included obtaining an understanding of internal financial controls with reference to standalone Ind-AS financial statements, assessing the risk that a material weakness exists, and testing and evaluating the design and operating effectiveness of internal control based on the assessed risk. The procedures selected depend on the auditor's judgment, including the assessment of the risks of material misstatement of the standalone Ind-AS financial statements, whether due to fraud or error.

We believe that the audit evidence we have obtained is sufficient and appropriate to provide a basis for our audit opinion on the Company's internal financial controls system with reference to standalone Ind-AS financial statements.

#### Meaning of Internal Financial Controls with Reference to Standalone Ind-AS Financial Statements

A company's internal financial controls with reference to standalone Ind-AS financial statements is a process designed to provide reasonable assurance regarding the reliability of financial reporting and the preparation of standalone Ind-AS financial statements for external purposes in accordance with generally accepted accounting principles. A company's internal financial controls with reference to standalone Ind-AS financial statements include those policies and procedures that (1) pertain to the maintenance of records that, in reasonable detail, accurately and fairly reflect the transactions and dispositions of the assets of the company; (2) provide reasonable assurance that transactions are recorded as necessary to permit preparation of standalone financial statements in accordance with generally accepted accounting principles, and that receipts and expenditures of the company are being made only in accordance with authorizations of management and directors of the company; and (3) provide reasonable assurance regarding prevention or timely detection of unauthorized acquisition, use, or disposition of the company's assets that could have a material effect on the standalone Ind-AS financial statements.

#### Annexure B to the Independent Auditor's report (Continued)

#### Inherent Limitations of Internal Financial Controls with Reference to Standalone Ind-AS Financial Statements

Because of the inherent limitations of internal financial controls with reference to standalone Ind-AS financial statements, including the possibility of collusion or improper management override of controls, material misstatements due to error or fraud may occur and not be detected. Also, projections of any evaluation of the internal financial controls with reference to standalone Ind-AS financial statements to future periods are subject to the risk that the internal financial controls with reference to standalone financial statements may become inadequate because of changes in conditions, or that the degree of compliance with the policies or procedures may deteriorate.

#### Opinion

In our opinion, to the best of our information and according to the explanations given to us, the Company has, in all material respects, an adequate internal financial controls with reference to standalone Ind-AS financial statements and such internal financial controls with reference to standalone Ind-AS financial statements were operating effectively as at March 31, 2024, based on the criteria for internal financial control over financial reporting criteria established by the Company considering the essential components of internal control stated in the Guidance Note issued by the ICAI.

For KALYANIWALLA & MISTRY LLP
CHARTERED ACCOUNTANTS
Firm Registration No. 104607W/W100166

Jamshed K. Udwadia PARTNER Membership No. 124658 UDIN: 24124658BKAIZC6358 Mumbai, May 17, 2024

# Balance Sheet as at March 31, 2024

	Amount ₹ in C			
Particulars	Note		As at	
	No.	March 31, 2024	March 31, 2023	
ASSETS		ĺ	,	
Non Current Assets				
Property, Plant and Equipment	3	1,340.61	1,274.36	
Capital Work in Progress	3a	19.51	83.55	
Right-of-use Assets	38	78.22	93.85	
Investment Property	3b	430.27	438.36	
Other Intangible Assets	3c	3.02	4.05	
Financial Assets				
Investments in Subsidiaries and Associates	4	6,605.10	5,702.84	
Other Investments	4a	17.28	21.86	
Loans	5	0.76	0.90	
Other Financial Assets	6	6.32	5.93	
Deferred Tax Assets (Net)	7	0.50	0.50	
Other Tax Assets (Net)		131.84	92.67	
Other Non Current Assets	8	5.39	1.68	
Current Assets		0.00	1.00	
Inventories	9	501.72	566.03	
Financial Assets		001.72	000.00	
Investments	10	1,245.25	823.04	
Trade Receivables	11	351.36	440.98	
Cash and cash equivalents	12a	40.58	44.15	
Bank balances other than Cash and Cash equivalents	12b	0.68	0.78	
Loans	13	0.06	0.78	
Other Financial Assets	13	20.17	18.58	
Other Current Assets	15	63.06	97.30	
TOTAL ASSETS		10,861.89	9,711.69	
EQUITY AND LIABILITIES				
EQUITY				
Equity Share Capital	16	33.67	33.66	
Other Equity	17	1,482.44	1,682.73	
Total Equity		1,516.11	1,716.39	
LIABILITIES				
Non Current Liabilities				
Financial Liabilities				
Borrowings	18	3,444.87	2,946.60	
Lease Liabilities	38	7.30	23.59	
Provisions	19	23.06	19.48	
Current Liabilities				
Financial Liabilities				
Borrowings	20	5,082.58	3,930.38	
Lease Liabilities	38	16.29	16.08	
Trade Payables	21	10.20	10.00	
Outstanding dues of Micro and Small Enterprises		44.76	61.56	
Outstanding dues of Creditors other than Micro and Small Enterprises		504.32	714.15	
Other Financial Liabilities	22	191.29	248.44	
Other Current Liabilities	23	19.49	22.81	
Provisions	24	4.70	5.09	
Current Tax Liabilities (Net)	24	7.12	7.12	
Total Liabilities		9,345.78	7,995.30	
TOTAL EQUITY & LIABILITIES		9,345.78	7,995.30 9,711.69	
TO THE EGOLL & LINDIEUTES		10.001.89	9.711.09	

The accompanying notes form an integral part of the Standalone Ind AS financial statements

As per our Report attached

For and on behalf of the Board of Directors of Godrej Industries Limited CIN No.: L24241MH1988PLC097781

For Kalyaniwalla & Mistry LLP

Chartered Accountants

Firm Regn. No.: 104607W/W100166

N. B. Godrej

Chairman and Managing Director

DIN: 00066195

Vishal Sharma Executive Director & CEO (Chemicals) DIN: 00085416

Jamshed K. Udwadia

M.No. : 124658 Mumbai, May 17, 2024

**Clement Pinto** Chief Financial Officer Mumbai, May 17, 2024 Tejal Jariwala Company Secretary

## Statement of Profit and Loss for the year ended March 31, 2024

Amount ₹ in Crore

Particulars	Note	Year ended	Year ended
	No.	March 31, 2024	March 31, 2023
Revenue from Operations	27	3,017.72	4,487.96
Other Income	28	94.81	69.00
Total Income		3,112.53	4,556.96
Expenses			
Cost of Materials Consumed	29	1,916.08	2,943.47
Purchases of Stock in Trade		50.24	107.53
Changes in Inventories of Finished Goods, Stock in Trade and Work in Progress	30	26.48	(3.99)
Employee Benefits Expenses	31	178.19	181.06
Finance Costs	32	582.39	477.63
Depreciation and Amortisation Expense	33	86.88	78.96
Other Expenses	34	474.79	539.73
Total Expenses		3,315.05	4,324.39
(Loss) / Profit Before Tax		(202.52)	232.57
Tax Expense			
Current Tax	36	-	-
Deferred Tax		-	-
Total Tax Expenses		-	-
(Loss) / Profit After Tax for the Year		(202.52)	232.57
Other Comprehensive Income			
Items that will not be reclassified to Profit or Loss			
Remeasurements of defined benefit plans		(0.50)	(1.62)
Income Tax on Items that will not be reclassified to Profit or Loss		-	-
		(0.50)	(1.62)
Total Comprehensive Income for the Year		(203.02)	230.95
Earnings Per Equity Share (Face Value Re. 1 each)	35		
Basic		(6.02)	6.91
Diluted		(6.01)	6.91
Material Accounting Policies	2		

The accompanying notes form an integral part of the Standalone Ind AS financial statements

As per our Report attached

For and on behalf of the Board of Directors of **Godrej Industries Limited** CIN No.: L24241MH1988PLC097781

For Kalyaniwalla & Mistry LLP

**Chartered Accountants** 

Firm Regn. No.: 104607W/ W100166

N. B. Godrej

Chairman and Managing Director

DIN: 00066195

Vishal Sharma Executive Director &

CEO (Chemicals) DIN: 00085416

Jamshed K. Udwadia

Partner M.No. : 124658 Mumbai, May 17, 2024 Clement Pinto Chief Financial Officer Mumbai, May 17, 2024 **Tejal Jariwala**Company Secretary

## Statement of Changes in Equity for the year ended March 31, 2024

**Equity Share Capital (Refer Note 16)** 

Particulars	As at March	31, 2024	As at March	31, 2023
	No. of Shares	Amount ₹ In Crore	No. of Shares	Amount ₹ In Crore
Balance at the beginning of the year	336,638,257	33.66	336,584,313	33.66
Changes in equity share capital during the year*	52,484	0.00	53,944	0.00
Balance at the end of the year	336,690,741	33.67	336,638,257	33.66

<sup>\*</sup> Amount less than ₹ 0.01 crore.

Other Equity (Refer Note 17)

Amount ₹ in Crore

Particulars			Other	Equity			Items of Other Comprehensive Income	Total
	Retained Earnings	General Reserve	Capital Redemption Reserve	Premium	Capital Reserve		Remeasurements of the net defined benefit Plans	
Balance as at April 01, 2022	400.28	52.70	31.46	922.60	46.25	3.51	(7.24)	1,449.56
Profit for the year	232.57							232.57
Other Comprehensive Income (net of tax)							(1.62)	(1.62)
Transfer to Securities Premium on exercise of Stock Grants during the year				2.54		(2.54)		-
Share based payments to employees						2.22		2.22
Balance as at March 31, 2023	632.85	52.70	31.46	925.14	46.25	3.19	(8.86)	1,682.73
(Loss) for the year	(202.52)							(202.52)
Other Comprehensive Income (net of tax)							(0.50)	(0.50)
Transfer to Securities Premium on exercise of Stock Grants during the year				2.37		(2.37)		-
Share based payments to employees						2.73		2.73
Balance as at March 31, 2024	430.33	52.70	31.46	927.51	46.25	3.55	(9.36)	1,482.44

A description of the purposes of each Reserve within Equity has been disclosed in Note 17 The accompanying notes form an integral part of the Standalone Ind AS financial statements

As per our Report attached

For and on behalf of the Board of Directors of **Godrej Industries Limited**CIN No.: L24241MH1988PLC097781

For Kalyaniwalla & Mistry LLP

Chartered Accountants

Firm Regn. No.: 104607W/ W100166

N. B. Godrej

Chairman and Managing Director DIN: 00066195

Vishal Sharma Executive Director & CEO (Chemicals) DIN: 00085416

Jamshed K. Udwadia

Partner M.No.: 124658 Mumbai, May 17, 2024

Clement Pinto Chief Financial Officer Mumbai, May 17, 2024 **Tejal Jariwala**Company Secretary

# Cash Flow Statement for the year ended March 31, 2024

			Amount ₹ in Crore
Part	iculars	Year ended March 31, 2024	Year ended March 31, 2023
1	Cash Flow From Operating Activities:		
	(Loss) / Profit Before Tax	(202.52)	232.57
	Adjustments for:		
	Depreciation and Amortisation	86.88	78.96
	Unrealised Foreign Exchange (Gain) / Loss	(0.65)	5.77
	(Profit) on Sale of Investments	(39.63)	(24.41)
	(Profit) / Loss on Sale of Property, Plant & equipments (Net)	0.63	(0.02)
	Write Off of Property, Plant & Equipments	1.64	0.83
	(Profit) / Loss on Investments measured at Fair Value through Profit and Loss	(1.25)	6.58
	Interest Income	(2.11)	(1.53)
	Interest & Finance Charges	582.39	477.63
	Employee Share based Payments	2.73	2.22
	Provision for Doubtful Debts and Sundry Balances (net)	0.09	0.35
	Operating Profit Before Working Capital Changes	428.20	778.95
	Adjustments for :		
	(Decrease) in Non-financial Liabilities	(0.63)	(4.66)
	(Decrease) / Increase in Financial Liabilities	(257.70)	34.44
	Decrease in Inventories	64.31	66.02
	Decrease / (Increase) in Non-financial Assets	34.43	(36.03)
	Decrease in Financial Assets	88.39	22.96
	Cash Generated from Operations	357.00	861.68
	Direct Taxes Paid	(39.18)	(24.48)
	Net Cash Generated from Operating Activities	317.82	837.20
2	Cash Flow from Investing Activities:		
	Purchase of Property, Plant & equipments, Investment Property & Intangibles (net)	(76.69)	(137.58)
	Proceeds from Sale of Property, Plant & equipments	0.97	0.81
	Purchase of Current Investments	(9,344.05)	(8,047.86)
	Investments in Subsidiaries	(902.26)	(936.87)
	Proceeds from Sale of Current Investments	8,967.31	8,001.62
	Interest Received	2.14	1.46
	Net Cash (used in) Investing Activities	(1,352.58)	(1,118.42)
3	Cash Flow from Financing Activities:		
	Proceeds from issue of Equity shares *	0.01	0.00
	Proceeds from Non Current Borrowings	1,400.00	550.00
	Proceeds from Current Borrowings (net)	248.35	174.20
	Payment of Lease Liabilities	(16.08)	(14.26)
	Interest on Lease Liabilities	(2.66)	(3.90)
	Interest & Finance Charges Paid	(598.43)	(473.72)
	Net Cash Generated from Financing Activities	1,031.19	232.32
	Net (Decrease) in Cash and Cash Equivalents	(3.57)	(48.90)
	•	(2.0.)	
	Cash and Cash Equivalents (Opening Balance)	44.15	93.05
	Cash and Cash Equivalents (Closing Balance)	40.58	44.15

<sup>\*</sup> Amount less than ₹ 0.01 crore

# Cash Flow Statement for the year ended March 31, 2024

Notes:

Amount ₹ in Crore

Particulars	As at March 31, 2024	As at March 31, 2023
Cash and Cash Equivalents		
Balances with Banks		
(a) Current Accounts	40.08	18.56
(b) Deposits having maturity less than 3 months	0.01	25.0
Cash on hand	0.49	0.54
Cash and Cash Equivalents	40.58	44.15

Reconciliation of Liabilities arising from Financing activities

Amount ₹ in Crore

Particulars	As at March 31, 2023	Cash Flow	Non Cash Changes	As at March 31, 2024
Non Current Borrowings	2,946.60	1,400.00	(901.73)	3,444.87
Current Borrowings	3,930.38	248.35	903.85	5,082.58
Total Borrowings	6,876.98	1,648.35	2.12	8,527.45

- The Cash Flow Statement has been prepared under the indirect method as set out in Indian Accounting Standard (Ind AS 7) Statement of Cash Flows.
- The accompanying notes form an integral part of the Standalone Ind AS financial statements

As per our Report attached

For and on behalf of the Board of Directors of

Godrej Industries Limited CIN No.: L24241MH1988PLC097781

For Kalyaniwalla & Mistry LLP

**Chartered Accountants** 

Firm Regn. No.: 104607W/ W100166

N. B. Godrej

Chairman and Managing Director DIN: 00066195

Executive Director & CEO (Chemicals)

DIN: 00085416

Vishal Sharma

Jamshed K. Udwadia

Partner

M.No.: 124658

Mumbai, May 17, 2024

**Clement Pinto** 

Chief Financial Officer

Mumbai, May 17, 2024

Tejal Jariwala

Company Secretary

#### Note 1

### 1.1 Corporate Information

Godrej Industries Limited ("the Company") was incorporated under the Companies Act, 1956 on March 7, 1988 under the name of Gujarat-Godrej Innovative Chemicals Limited. The business and undertaking of the erstwhile Godrej Soaps Limited was transferred to the Company under a Scheme of Amalgamation with effect from April 1, 1994 and the Company's name was changed to Godrej Soaps Limited. Subsequently, under a Scheme of Arrangement the Consumer Products division of the Company was demerged with effect from April 1, 2001 into a separate company, Godrej Consumer Products Limited (GCPL).

The Company's name was changed to Godrej Industries Limited on April 2, 2001. The Vegetable Oils and Processed Foods Manufacturing business of Godrej Foods Limited was transferred to the Company with effect from June 30, 2001. The Foods division (except Wadala factory) was then sold to Godrej Hershey Limited, on March 31, 2006. Swadeshi Detergents Limited, 100% subsidiary of the Company, was amalgamated with the Company effective from April 01, 2013. Wadala Commodities Limited was amalgamated with the Company effective from April 01, 2014. Vora Soaps Limited was amalgamated with the Company effective from December 14, 2017.

The Company is domiciled in India and is listed on BSE Limited (BSE) and The National Stock Exchange of India Limited (NSE). The Company's registered office is at Godrej One, Pirojshanagar, Eastern Express Highway, Vikhroli (east), Mumbai – 400 079. The Company is engaged in the businesses of manufacture and marketing of oleo-chemicals, their precursors and derivatives, bulk edible oils & seeds, estate management and investment activities.

#### 1.2 (a) Basis of preparation

These standalone Ind AS financial statements (herein after referred to as Standalone financial statements) have been prepared on accrual basis to comply in all material aspects with the Indian Accounting Standards (hereinafter referred to as the "Ind As") as notified by Ministry of Corporate Affairs pursuant to section 133 of the Companies Act, 2013 read with the Companies (Indian Accounting Standards) Rules, 2015 as amended from time to time and other provisions of the Act.

These standalone Ind AS financial statements have been prepared on a going concern basis. The accounting policies are applied consistently to all the periods presented in the financial statements. All assets and liabilities have been classified as current or non current as per the Company's normal operating cycle and other criteria as set out in the Division II of Schedule III to the Companies Act, 2013. Based on the nature of products and services and the time between acquisition of assets for processing and their realisation in cash and cash equivalents, the Company has ascertained its operating cycle as 12 months for the purpose of current or non-current classification of assets and liabilities.

The standalone financial statements of the Company for the year ended March 31, 2024 were approved for issue in accordance with the resolution of the Board of Directors on May 17, 2024.

#### (b) Basis of measurement

These financial statements have been prepared on a historical cost basis, except for the following assets and liabilities which have been measured at fair value:-

- Certain financial assets and liabilities (including derivative instruments) measured at fair value (refer accounting policy 9 regarding financial assets and 10 regarding financial liabilities)
- Defined benefit plans plan assets/(liability) and share-based payments measured at fair value (Refer Note 39 and 40)

### 1.3 Functional and presentation currency

These standalone financial statements are presented in Indian rupees, which is the Company's functional currency. All amounts have been rounded to the nearest crore, unless otherwise indicated.

#### Note 1

#### 1.4 Key estimates, Judgements and assumptions

The preparation of financial statements requires Management to make judgments, estimates and assumptions in the application of accounting policies that affect the reported amounts of assets, liabilities, income and expenses. Actual results may differ from these estimates. Continuous evaluation is done on the estimation and judgments based on historical experience and other factors, including expectations of future events that are believed to be reasonable.

Information about critical judgments in applying accounting policies that have the most significant effect on the carrying amounts of assets and liabilities and in respect of assumptions and estimates on uncertainties are as follows:-

- Determination of the estimated useful lives of tangible assets and the assessment as to which components of the cost may be capitalized. (refer accounting policy I regarding Property, plant and equipment)
- Impairment of Property, Plant and Equipments, Investments and Investment Property (Refer Note 3 and 4)
- Recognition and measurement of defined benefit obligations (Refer Note 19, 24 and 39)
- Recognition of deferred tax assets (Refer Note 7 and 37)
- Fair value of financial instruments (Refer Note 42)
- Provisions and Contingent Liabilities (Refer Note 19, 24 and 25)
- Leases (Refer Note 38)

### 1.5 Standards issued but not yet effective

Ministry of Corporate Affairs ("MCA") notifies new standards or amendments to the existing standards under Companies (Indian Accounting Standards) Rules as issued from time to time. For the year ended March 31, 2024, MCA has not notified any new standards or amendments to the existing standards applicable to the Company.

#### 1.6 Measurement of fair values

The Company's accounting policies and disclosures require the measurement of fair values for financial instruments.

The Company has an established control framework with respect to the measurement of fair values. The Management regularly reviews significant unobservable inputs and valuation adjustments. If third party information, such as broker quotes or pricing services, is used to measure fair values, then the Management assesses the evidence obtained from the third parties to support the conclusion that such valuations meet the requirements of Ind AS, including the level in the fair value hierarchy in which such valuations should be classified.

When measuring the fair value of a financial asset or a financial liability, the Company uses observable market data as far as possible. Fair values are categorised into different levels in a fair value hierarchy based on the inputs used in the valuation techniques as follows.

- Level 1: quoted prices (unadjusted) in active markets for identical assets or liabilities
- Level 2: inputs other than quoted prices included in Level 1 that are observable for the asset or liability, either directly
   (i.e. as prices) or indirectly (i.e. derived from prices).
- Level 3: inputs for the asset or liability that are not based on observable market data (unobservable inputs).

If the inputs used to measure the fair value of an asset or a liability fall into different levels of the fair value hierarchy, then the fair value measurement is categorised in its entirety in the same level of the fair value hierarchy as the lowest level input that is significant to the entire measurement.

The Company recognises transfers between levels of the fair value hierarchy at the end of the reporting period during which the change has occurred.

### Note 2: Material Accounting Policies

## 2.1 Property, Plant and Equipment

## (i) Recognition and measurement

Property, plant and equipment (PPE) are measured at Original cost net of tax / duty credit availed less accumulated depreciation and accumulated impairment losses, if any. Historical cost includes expenditure that is directly attributable to the acquisition of the items.

Advances paid towards the acquisition of PPE outstanding at each reporting date are classified as capital advances under Other Non-Current Assets and Property, plant and equipment which are not ready for intended use as on the date of Balance Sheet are disclosed as "Capital work-in-progress".

If significant parts of an item of property, plant and equipment have different useful lives, then they are accounted for as separate items (major components) of property, plant and equipment.

Capital expenditure on tangible assets for Research and Development is classified under Property, Plant and Equipment and is depreciated on the same basis as other property, plant and equipment.

Property, Plant and equipment are derecognised from financial statement on disposal and gains or losses arising from disposal are recognised in the Statement of Profit and Loss in the year of occurrence.

#### (ii) Subsequent expenditure

Subsequent costs are included in the asset's carrying amount or recognised as a separate asset, as appropriate, only when it is probable that future economic benefits associated with the item will flow to the Company and the cost of the item can be measured reliably. All other repairs and maintenance are charged to the Statement of Profit and Loss during the period in which they are incurred.

When significant parts of Property, Plant and Equipments are required to be replaced, the Company derecognises the replaced part and recognises the new part with it's own associated useful life and it is depreciated accordingly.

#### (iii) Depreciation

Depreciation is provided, under the Straight Line Method, pro rata to the period of use, based on useful lives specified in Schedule II to the Companies Act, 2013 except where the Company, based on technical evaluation, the condition of the plants, regular maintenance schedule, material of construction and past experience, has considered useful life of the following items of PPE different from that prescribed in Schedule II to the Act.

The estimated useful lives, residual values and depreciation method are reviewed at the end of each reporting period, with the effect of any changes in estimate accounted for on a prospective basis.

The range of useful lives of the Property, Plant and Equipment are as follows:

- a) Plant and Machinery 7 30 years
- b) Furniture and fixtures 7- 10 years
- c) Office Equipments 2 5 years
- d) Factory Building 10- 30 years
- e) Non Factory Building 10- 60 years
- f) Vehicles 3- 8 years
- g) Computer Hardware 3 5 years
- h) Assets costing less than INR 5,000 are depreciated at 100% in the year of acquisition.

## Note 2: Material Accounting Policies (Continued)

### II Investment Property

#### (i) Recognition and measurement

Investment Property comprises of Freehold Land and Buildings.

Investment properties are measured initially at cost, including transaction costs. Subsequent to initial recognition, investment properties are stated at cost less accumulated depreciation and accumulated impairment loss, if any.

Though the Company measures investment property using cost based measurement, the fair value of investment property is disclosed in the notes. Fair values are determined based on an annual evaluation performed by an accredited external independent valuer.

Investment properties are derecognised either when they have been disposed of or when they are permanently withdrawn from use and no future economic benefit is expected from their disposal. The difference between the net disposal proceeds and the carrying amount of the asset is recognised in the Statement of Profit and Loss in the period of derecognition.

## (ii) Depreciation

Depreciation on Building classified as Investment Property is provided, under the Straight Line Method, pro rata to the period of use, based on useful lives specified in Schedule II to the Companies Act, 2013.

## 2.3 Intangible Assets

#### (i) Recognition and measurement

Intangible assets are recognised when it is probable that future economic benefits that are attributable to concerned assets will flow to the Company and the cost of the assets can be measured reliably.

Intangible assets are initially measured at cost and are subsequently measured at cost less accumulated amortization (other than goodwill and indefinite life intangibles) and any accumulated impairment losses.

Gain or loss arising from derecognition of an intangible asset is recognised in the Statement of Profit and Loss.

### (ii) Amortisation

Intangible Assets are amortised over the estimated useful life on Straight Line Method (SLM).

The useful lives of Intangible assets are assessed as either finite or indefinite. The amortisation period and the amortisation method for an intangible asset with finite useful life are reviewed at the end of each reporting period. Changes in the expected useful life or expected pattern of consumption of future economic benefits embodied in the asset are considered to modify the amortisation period or method, as appropriate, and are treated as changes in accounting estimates. Indefinite life intangibles are not amortised but are tested for impairment annually and whenever there is an indication that the intangible asset may be impaired.

Computer Software is amortised in a Straight Line basis over a period of 3 years.

#### 2.4 Impairment of non-financial assets

The carrying values of assets / cash generating units at each balance sheet date are reviewed for impairment if any indication of impairment exists.

If the carrying amount of the assets exceed the estimated recoverable amount, impairment is recognized for such excess amount. The impairment loss is recognized as an expense in the Statement of Profit and Loss, unless the asset is carried at revalued amount, in which case any impairment loss of the revalued asset is treated as a revaluation decrease to the extent a revaluation reserve is available for that asset.

When there is indication that an impairment loss recognised for an asset in earlier accounting periods which no longer exists or may have decreased, such impairment loss is reversed in the Statement of Profit and Loss only, to the extent that the asset's carrying amount does not exceed the carrying amount that would have been determined, net of depreciation, if no impairment loss had been recognised.

## Note 2: Material Accounting Policies (Continued)

#### 2.5 Investments in Subsidiaries and Associates

Investments in subsidiaries and associates are carried at cost less accumulated impairment losses, if any. Where an indication of impairment exists, the carrying amount of the investment is assessed and written down immediately to its recoverable amount. On disposal of investments in subsidiaries, associate and jointly controlled entities, the difference between net disposal proceeds and the carrying amounts are recognized in the Statement of Profit and Loss.

#### 2.6 Inventories

Inventories are measured at the lower of cost and net realisable value. The cost of inventories is determined using the weighted average method. In the case of manufactured inventories and work in progress, cost includes an appropriate share of production overheads based on normal operating capacity. Net realisable value is the estimated selling price in the ordinary course of business less the estimated costs of completion and the estimated costs necessary to make the sale.

If payment for inventory is deferred beyond normal credit terms then cost is determined by discounting the future cash flows at an interest rate determined with reference to market rates. The difference between the total cost and the deemed cost is recognised as interest expense over the period of financing under the effective interest method.

Slow and non-moving material, obsolescence, defective inventories are duly provided for and valued at lower of cost and net realizable value. Goods and materials in transit are valued at actual cost incurred upto the date of balance sheet. Materials and supplies held for use in the production of inventories are not written down if the finished products in which they will be used are expected to be sold at or above cost.

#### 2.7 Cash and Cash Equivalents

Cash and cash equivalents in the balance sheet comprise cash on hand, bank balances and short-term deposits with an original maturity of three months or less, which are subject to an insignificant risk of changes in value.

For the purpose of the Statement of cash flows, cash and cash equivalents consist of cash and short-term deposits, as defined above, net of outstanding bank overdrafts as they are considered an integral part of the Company's cash management.

#### 2.8 Financial Assets

(i) Initial recognition and measurement

Financial assets are recognised when the Company becomes a party to the contractual provisions of the instrument.

On initial recognition, a financial asset is recognised at fair value, in case of Financial assets which are recognised at fair value through profit and loss (FVTPL), its transaction cost is recognised in the Statement of Profit and Loss. In other cases, the transaction cost is attributed to the acquisition value of the financial asset.

(ii) Classification and Subsequent measurement

Financial assets are subsequently classified and measured at

- amortised cost
- fair value through profit and loss (FVTPL)
- fair value through other comprehensive income (FVOCI)."

Financial assets are not reclassified subsequent to their recognition, except if and in the period the Company changes its business model for managing financial assets.

#### (iii) Trade Receivables:

Trade receivables are initially recognised at their transaction price (as defined in Ind AS 115) unless those contain significant financing component determined in accordance with Ind AS 115 (or when the entity applies the practical expedient in accordance with para 63 of Ind AS 115). As a practical expedient, the Company uses a provision matrix to measure lifetime ECL on its portfolio of trade receivables. The provision matrix is prepared based on historically observed default rates over the expected life of trade receivables and is adjusted for forward looking estimates.

## Note 2: Material Accounting Policies (Continued)

At each reporting date, the historically observed default rates and changes in the forward-looking estimates are updated.

### (iv) Debt Instruments

Debt instruments are initially measured at amortised cost, fair value through other comprehensive income ('FVOCI') or fair value through profit or loss ('FVTPL') till derecognition on the basis of (i) the Company's business model for managing the financial assets and (ii) the contractual cash flow characteristics of the financial asset.

- (a) Measured at amortised cost: Financial assets that are held within a business model whose objective is to hold financial assets in order to collect contractual cash flows that are solely payments of principal and interest, are subsequently measured at amortised cost using the effective interest rate ('EIR') method less impairment, if any. The amortisation of EIR and loss arising from impairment, if any is recognised in the Statement of Profit and Loss.
- (b) Measured at fair value through other comprehensive income: Financial assets that are held within a business model whose objective is achieved by both, selling financial assets and collecting contractual cash flows that are solely payments of principal and interest, are subsequently measured at fair value through other comprehensive income. Fair value movements are recognized in the other comprehensive income (OCI). Interest income measured using the EIR method and impairment losses, if any are recognised in the Statement of Profit and Loss. On derecognition, cumulative gain or loss previously recognised in OCI is reclassified from the equity to 'Other Income' in the Statement of Profit and Loss.
- (c) Measured at fair value through profit or loss: A financial asset not classified as either amortised cost or FVOCI, is classified as FVTPL. Such financial assets are measured at fair value with all changes in fair value, including interest income and dividend income if any, recognised as 'Other Income' in the Statement of Profit and Loss.

#### (v) Equity Instruments

All investments in equity instruments classified under financial assets are initially measured at fair value and the Company may, on initial recognition, irrevocably elect to measure the same either at FVOCI or FVTPL.

The Company makes such election on an instrument-by-instrument basis. Fair value changes on an equity instrument is recognised as other income in the Statement of Profit and Loss unless the Company has elected to measure such instrument at FVOCI. Fair value changes excluding dividends, on an equity instrument measured at FVOCI are recognized in OCI. Amounts recognised in OCI are not subsequently reclassified to the Statement of Profit and Loss. Dividend income on the investments in equity instruments are recognised as Income in the Statement of Profit and Loss.

#### (vi) Derecognition

The Company derecognises a financial asset when the contractual rights to the cash flows from the financial asset expire, or it transfers the contractual rights to receive the cash flows from the asset.

### (vii) Impairment of Financial Asset

Expected credit losses are recognized for all financial assets subsequent to initial recognition other than financial assets in FVTPL category.

For financial assets other than trade receivables, as per Ind AS 109, the Company recognises 12 month expected credit losses for all originated or acquired financial assets if at the reporting date the credit risk of the financial asset has not increased significantly since its initial recognition. The expected credit losses are measured as lifetime expected credit losses if the credit risk on financial asset increases significantly since its initial recognition. The Company's trade receivables do not contain significant financing component and loss allowance on trade receivables is measured at an amount equal to life time expected losses i.e. expected cash shortfall.

The impairment losses and reversals are recognised in Statement of Profit and Loss.

## Note 2: Material Accounting Policies (Continued)

#### 2.9 Financial Liabilities

#### (i) Initial recognition and measurement

Financial liabilities are recognised when the Company becomes a party to the contractual provisions of the instrument. Financial liabilities are recognised initially at fair value and, in the case of loans and borrowings and payables, net of directly attributable transaction costs.

#### (ii) Subsequent measurement

Financial liabilities are subsequently measured at amortised cost using the EIR (Effective Interest Rate) method or are measured at fair value through profit and loss with changes in fair value being recognised in the Statement of Profit and Loss.

### (iii) Derecognition

A financial liability is derecognised when the obligation specified in the contract is discharged, cancelled or expires. Financial Liability is also derecognised on modification of terms of contract and when cashflows under modified terms are substantially different.

### 2.10 Offsetting of financial instruments

Financial assets and financial liabilities are offset and the net amount is reported in the balance sheet if there is a currently enforceable legal right to offset the recognised amounts and there is an intention to settle on a net basis, to realise the assets and settle the liabilities simultaneously.

#### 2.11 Derivative financial instruments

The Company uses derivative financial instruments, such as forward currency contracts and interest rate swaps, to hedge its foreign currency risks and interest rate risks respectively. The Company also uses commodity futures contracts to hedge the exposure to oil price risks. Such derivative financial instruments are initially recognised at fair value on the date on which a derivative contract is entered into and are subsequently re-measured at fair value at the end of each reporting period. The subsequent changes in fair value are recorded in Statement of Profit and Loss.

Derivatives are carried as financial assets when the fair value is positive and as financial liabilities when the fair value is negative. The Company does not follow hedge accounting.

#### 2.12 Provisions and Contingent Liabilities

Provisions are recognized when the Company has a present obligation as a result of a past event; it is probable that an outflow of resources embodying economic benefits will be required to settle the obligation and when a reliable estimate of the amount of the obligation can be made. Provisions are measured at the best estimate of the expenditure required to settle the present obligation at the Balance Sheet date. The expenses relating to a provision is presented in the Statement of Profit and Loss net of any reimbursement.

If the effect of the time value of money is material, provisions are determined by discounting the expected future cash flows specific to the liability. The unwinding of the discount is recognised as finance cost.

Contingent liabilities are disclosed when there is a possible obligation arising from past events, the existence of which will be confirmed only by the occurrence or non-occurrence of one or more uncertain future events not wholly within the control of the Company or a present obligation that arises from past events where it is either not probable that an outflow of resources will be required to settle the obligation or a reliable estimate of the amount cannot be made.

A contingent asset is not recognised but disclosed in the financial statements where an inflow of economic benefit is probable.

Capital Commitments includes the amount of purchase orders (net of advance) issued to parties for acquisition of assets.

Provisions, contingent assets, contingent liabilities and commitments are reviewed at each balance sheet date.

## Note 2: Material Accounting Policies (Continued)

### XIII Revenue Recognition

Revenue from contracts with customers

As per provision of IND AS 115- 'Revenue from Contracts with Customer-', revenue is recognised on transfer of control of goods or services to a customer at an amount that reflects the consideration to which the Company is expected to be entitled to in exchange for those goods or services. Revenue towards satisfaction of a performance obligation is measured at the amount of transaction price (net of variable consideration) allocated to that performance obligation. The transaction price of goods sold, and services rendered is net of variable consideration on account of discounts offered by the Company as part of the contractual obligation. Revenue (net of variable consideration) is recognised only to the extent that it is highly probable that the amount will not be subject to significant uncertainty regarding the amount of consideration that will be derived from the sale of goods. The performance obligation in case of sale of goods is satisfied at a point in time i.e., when the material is shipped to the customer or on delivery to the customer, as may be specified in the contract.

Sales are recognised when goods are supplied and control over the goods sold is transferred to the buyer which is on dispatch / delivery as per the terms of contracts. Sales are net of returns, trade discounts, rebates and sales taxes / Goods and Service Tax (GST).

Income from processing operations is recognised on completion of production / dispatch of the goods, as per the terms of contract.

#### Other Operating Revenue

Dividend income is recognised when the right to receive the same is established, it is probable that the economic benefits associated with the dividend will flow to the Company and the amount of dividend can be measured reliably.

Export Incentives are accrued when there is reasonable assurance that they will be received and the Company will comply with the conditions associated with such incentives.

### Other Income

Income on assets given on operating lease is recognised on a straight line basis over the lease term in the Statement of Profit and Loss.

For all financial instruments measured at amortised cost, interest income is recorded using the effective interest rate (EIR), which is the rate that discounts the estimated future cash payments or receipts through the expected life of the financial instruments or a shorter period, where appropriate, to the net carrying amount of the financial assets. Interest income is included in other income in the Statement of Profit and Loss.

## 2.14 Employee Benefits

### (i) Short-Term Employee Benefits

All employee benefits payable wholly within twelve months of rendering the service are classified as short term employee benefits. Benefits such as salaries, performance incentives, etc., are recognized as an expense at the undiscounted amount in the Statement of Profit and Loss of the year in which the employee renders the related service.

The Company has a scheme of Performance Linked Variable Remuneration (PLVR) which rewards its employees based on Economic Value Added (EVA) or Profit Before Tax (PBT) and Cashflow. The PLVR amount is related to actual improvement made in EVA or PBT and Cashflow over the previous year when compared with expected improvements.

#### (ii) Post Employment Benefits

#### (a) Defined Contribution Plans

Payments made to a defined contribution plan such as Provident Fund and Family Pension maintained with Regional Provident Fund Office are charged as an expense in the Statement of Profit and Loss as they fall due.

## Note 2: Material Accounting Policies (Continued)

#### (b) Defined Benefit Plans

#### **Gratuity Fund**

The Company's net obligation in respect of defined benefit plans is calculated separately for each plan by estimating the amount of future benefit that employees have earned in the current and prior periods, after discounting the same. The calculation of defined benefit obligations is performed annually by a qualified actuary using the projected unit credit method. Re-measurement of the net defined benefit liability, which comprise actuarial gains and losses are recognized immediately in Other Comprehensive Income (OCI). Net interest expense (income) on the net defined liability (assets) is computed by applying the discount rate, used to measure the net defined liability (asset). Net interest expense and other expenses related to defined benefit plans are recognized in Statement of Profit and Loss. When the benefits of a plan are changed or when a plan is curtailed, the resulting change in benefit that relates to past service or the gain or loss on curtailment is recognized immediately in Statement of Profit and Loss. The Company recognizes gains and losses on the settlement of a defined benefit plan when the settlement occurs.

#### **Provident Fund**

"Provident Fund Contributions other than those made to the Regional Provident Fund Office of the Government which are made to the Trust administered by the Company are considered as Defined Benefit Plans. The interest rate payable to the members of the Trust shall not be lower than the statutory rate of interest declared by the Central Government under the Employees Provident Funds and Miscellaneous Provisions Act, 1952 and shortfall, if any which is determined on the basis of an actuarial valuation, shall be made good by the Company.

The calculation of defined benefit obligations is performed at each reporting period by a qualified actuary using the projected unit credit method. When the calculation results in a potential asset for the Company, the recognised asset is limited to the present value of economic benefits available in the form of any future refunds from the plan or reductions in future contributions to the plan. To calculate the present value of economic benefits, consideration is given to any applicable minimum funding requirements."

#### **Pension**

Pension plan for eligible employees are considered as defined benefit obligations and are provided for on the basis of an actuarial valuation, using the Projected Unit Credit Method, as at the date of the Balance Sheet.

### (iii) Other Long-Term Employee Benefits

The Company's net obligation in respect of other long-term employee benefits is the amount of future benefit that employees have earned in return for their service in the current and prior periods and are provided for on the basis of an actuarial valuation, using the Projected Unit Credit Method, as at the date of the Balance Sheet. Remeasurement of net obligation are recognised immediately in the Statement of Profit and Loss.

### (iv) Termination Benefits

All terminal benefits are recognized as an expense in the period in which they are incurred.

### 2.15 Share-Based Payments

Employees of the Company also receive remuneration in the form of share based payments in consideration of the services rendered.

Under the equity settled share based payment, the fair value on the grant date of the awards given to employees is recognised as 'employee benefit expenses' with a corresponding increase in equity over the vesting period. The fair value of the options at the grant date is calculated on the basis of the Black-Scholes model. At the end of each reporting period, apart from the non market vesting condition, the expense is reviewed and adjusted to reflect changes to the level of options expected to vest. When the options are exercised, the Company issues fresh equity shares.

When the terms of an equity-settled award are modified, an additional expense is recognised for any modification that increases the total fair value of the share-based payment transaction, or is otherwise beneficial to the employee as measured at the date of modification.

## Note 2: Material Accounting Policies (Continued)

#### 2.16 Leases

Effective 1st April, 2019, the company adopted IND AS 116 - Leases.

At the inception it is assessed, whether a contract is a lease or contains a lease. A contract is a lease or contains a lease if it conveys the right to control the use of an identified asset, for a period of time, in exchange for consideration.

To assess whether a contract conveys the right to control the use of an identified asset, company assesses whether the contract involves the use of an identified asset. Use may be specified explicitly or implicitly.

- (i) Use should be physically distinct or represent substantially all of the capacity of a physically distinct asset.
- (ii) If the supplier has a substantive substitution right, then the asset is not identified.
- (iii) Company has the right to obtain substantially all of the economic benefits from use of the asset throughout the period of use.
- (iv) Company has the right to direct the use of the asset.
- (v) In cases where the usage of the asset is predetermined the right to direct the use of the asset is determined when the company has the right to use the asset or the company designed the asset in a way that predetermines how and for what purpose it will be used.

At the commencement or modification of a contract, that contains a lease component, company allocates the consideration in the contract, to each lease component, on the basis of its relative standalone prices. For leases of property, it is elected not to separate non-lease components and account for the lease and non-lease components as a single lease component.

#### As a Lessee:

Company recognizes a right-of-use asset and a lease liability at the lease commencement date.

Right-of-use asset (ROU):

The right-of-use asset is initially measured at cost. Cost comprises of the initial amount of the lease liability adjusted for any lease payments made at or before the commencement date, any initial direct costs incurred by the lessee, an estimate of costs to dismantle and remove the underlying asset or to restore the underlying asset or the site on which it is located less any lease incentives received.

After the commencement date, a lessee shall measure the right-of-use asset applying cost model, which is Cost less any accumulated depreciation and any accumulated impairment losses and also adjusted for certain re-measurements of the lease liability.

Right-of-use asset is depreciated using straight-line method from the commencement date to the earlier of end of the useful life of the ROU asset or the end of the lease term. If the lease transfers the ownership of the underlying asset to the Company at the earlier of the useful life of the ROU asset or the end of the lease term or/if the cost of the right-of-use asset reflects that the Company will exercise the purchase option, ROU will be depreciated from the commencement date to the end of the useful life of the underlying asset.

#### Lease liability:

Lease liability is initially measured at the present value of lease payments that are not paid at the commencement date. Discounting is done using the implicit interest rate in the lease, if that rate cannot be readily determined, then using company's incremental borrowing rate. Incremental borrowing rate is determined based on entity's borrowing rate adjusted for terms of the lease and type of the asset leased.

Lease payments included in the measurement of the lease liability comprises of fixed payments (including in substance fixed payments), variable lease payments that depends on an index or a rate, initially measured using the index or rate at the commencement date, amount expected to be payable under a residual value guarantee, the exercise price under a purchase option that the company is reasonably certain to exercise, lease payments in an optional renewal period if the company is reasonably certain to exercise an extension option, and penalties for early termination of a lease unless the company is reasonably certain not to terminate early.

## Note 2: Material Accounting Policies (Continued)

Lease liability is measured at amortised cost using the effective interest method. Lease liability is re-measured when there is a change in the lease term, a change in its assessment of whether it will exercise a purchase, extension or termination option or a revised in-substance fixed lease payment, a change in the amounts expected to be payable under a residual value guarantee and a change in future lease payments arising from change in an index or rate.

When the lease liability is re-measured corresponding adjustment is made to the carrying amount of the right-of-use asset. If the carrying amount of the right-of-use asset has been reduced to zero it will be recorded in statement of profit and loss.

Right-of-use asset is presented as a separate category under "Non-current assets" and lease liabilities are presented under "Financial liabilities" in the balance sheet.

Company has elected not to recognise right-of-use assets and lease liabilities for short term leases. The lease payments associated with these leases are recognised as an expense on a straight-line basis over the lease term.

#### Lessor:

At the commencement or modification of a contract, that contains a lease component, the Company allocates the consideration in the contract, to each lease component, on the basis of its relative standalone prices.

At the inception of the lease, it is determined whether it is a finance lease or an operating lease. If the lease transfers substantially all of the risks and rewards incidental to ownership of the underlying asset, then it is a financial lease, otherwise it is an operating lease.

If the lease arrangement contains lease and non-lease components, then the consideration in the contract is allocated using the principles of IND AS 115. The company tests for the impairment losses at the year end. Payment received under operating lease is recognised as income on straight line basis, over the lease term.

#### 2.17 Research and Development Expenditure

Revenue expenditure on Research & Development is charged to the Statement of Profit and Loss of the year in which it is incurred. Capital expenditure incurred during the year on Research & Development is included under additions to Property, Plant and Equipment (PPE).

### 2.18 Borrowing Costs

Borrowing costs are interest and other costs that the Company incurs in connection with the borrowing of funds and is measured with reference to the effective interest rate applicable to the respective borrowing. Borrowing costs that are directly attributable to the acquisition of an asset that necessarily takes a substantial period of time to get ready for its intended use are capitalised as part of the cost of that asset till the date it is put to use. Other borrowing costs are recognised as an expense in the period in which they are incurred.

#### 2.19 Foreign Exchange Transactions

- (i) The standalone financial statements of the Company are presented in Indian Rupee (INR), which is the Company's functional and presentation currency.
- (ii) Transactions in foreign currency are recorded at exchange rates prevailing on the date of the transaction. Monetary assets and liabilities denominated in foreign currency, remaining unsettled at the period end are translated at closing rates. The difference in translation of monetary assets and liabilities and realised gains and losses on foreign currency transactions are recognised in the Statement of Profit and Loss. Non-monetary items that are measured based on historical cost in a foreign currency are translated at the exchange rate at the date of the transaction.
- (iii) Realised gains or losses on cancellation of forward exchange contracts are recognised in the Standalone Statement of Profit and Loss of the period in which they are cancelled.

## Note 2: Material Accounting Policies (Continued)

#### 2.20 Taxes on Income

Income tax expense comprises current and deferred tax and is recognized in the Statement of Profit and Loss except to the extent that it relates to items recognized directly in equity or in OCI.

#### (i) Current Tax

Current tax comprises the expected tax payable or receivable on the taxable income or loss for the year and any adjustment to the tax payable or receivable in respect of previous years. It is measured using tax rates enacted or substantively enacted at the reporting date.

#### (ii) Deferred Tax

Deferred income tax is recognised using the balance sheet approach in respect of temporary differences arising between the carrying amounts of assets and liabilities for financial reporting purposes and the amounts used for taxation purposes.

Deferred tax assets are recognized for unused tax losses, unused tax credits and deductible temporary differences to the extent that it is probable that future taxable profits will be available against which they can be used. Deferred tax assets are reviewed at each reporting date and are reduced to the extent that it is no longer probable that the related tax benefit will be realized; such reductions are reversed when the probability of future taxable profits improves.

Unrecognized deferred tax assets are reassessed at each reporting date and recognized to the extent that it has become probable that future taxable profits will be available against which they can be used.

Deferred tax is measured at the tax rates that are expected to be applied to temporary differences when they reverse, using tax rates enacted or substantively enacted at the reporting date.

The measurement of deferred tax reflects the tax consequences that would follow from the manner in which the Company expects, at the reporting date, to recover or settle the carrying amount of its assets and liabilities.

Deferred Tax assets and liabilities are offset only if:

- a) the entity has a legally enforceable right to set off current tax assets against current tax liabilities; and
- b) the deferred tax assets and the deferred tax liabilities relate to income taxes levied by the same taxation authority on the same taxable entity.

### 2.21 Earnings Per Share

Basic Earnings per share is calculated by dividing the profit / (loss) for the period attributable to the equity shareholders by the weighted average number of equity shares outstanding during the period. For the purpose of calculating diluted earnings per share, the profit / (loss) for the period attributable to the equity shareholders and the weighted average number of equity shares outstanding during the period is adjusted for the effects of all dilutive potential equity shares.

Note 3: Property, Plant and Equipment

									Amount	Amount ₹ in Crore
Particulars	Freehold Land	Leasehold Improvements	Buildings	Plant & Machinery	Furniture & Fixtures	Vehicles - Own	Computer Hardware	Office Equipments	Research Centre	Total
Gross Carrying Amount										
Balance as at April 01, 2022	13.42	8.04	710.98	816.11	22.76	33.33	25.09	24.90	1.14	1,655.77
Additions			16.55	54.43	0.41	11.29	5.18	2.61	0.62	91.09
Disposals / Adjustments			13.97	(15.18)		(1.53)	(0.26)	0.08		(2.92)
Balance as at March 31, 2023	13.42	8.04	741.50	855.36	23.17	43.09	30.01	27.59	1.76	1,743.94
Additions			31.95	76.54	0.07	5.33	7.26	1.07	8.71	130.93
Disposals / Adjustments	•	•	(0.44)	(1.96)		(3.45)	(1.21)	(0.21)		(7.27)
Balance as at March 31, 2024	13.42	8.04	773.01	929.94	23.24	44.97	36.06	28.45	10.47	1,867.60
Accumulated Depreciation										
Balance upto April 01, 2022	•	2.90	112.44	226.62	13.88	22.49	17.39	20.27	0.74	416.73
Charge for the year	•	1.53	16.75	26.43	2.15	2.91	3.16	1.09	0.13	54.15
Disposals / Adjustments		'	'	(0.23)		(0.76)	(0.31)	'		(1.30)
Balance as at March 31, 2023	•	4.43	129.19	252.82	16.03	24.64	20.24	21.36	0.87	469.58
Charge for the year	•	1.53	17.61	29.77	2.12	3.90	4.52	1.12	0.93	61.50
Disposals / Adjustments	•	(0.01)	(0.25)	(0.41)	(0.02)	(2.25)	(0.97)	(0.18)	•	(4.09)
Balance as at March 31, 2024	•	5.95	146.55	282.18	18.13	26.29	23.79	22.30	1.80	526.99
Net Carrying Amount										
Balance as at March 31, 2023	13.42	3.61	612.31	602.53	7.14	18.45	9.77	6.23	0.89	1,274.36
Balance as at March 31, 2024	13.42	2.09	626.46	647.75	5.11	18.68	12.27	6.15	8.67	1,340.61

# lotes:

Refer Note No 26 for disclosure of contractual commitments for the acquisition of Property, Plant and Equipment.

<sup>2.</sup> No Property, Plant and Equipment is pledged as security by the Company.

## Note 3a: Capital Work in Progress

Amount ₹ in Crore

Particulars	Property, Plant
	and Equipment
Balance as at April 01, 2022	38.13
Additions during the year	121.28
Capitalised during the year	(75.86)
Balance as at March 31, 2023	83.55
Additions during the year	60.20
Capitalised during the year	(124.24)
Balance as at March 31, 2024	19.51

Notes:

#### 1. Capital Work in Progress ageing schedule:

Amount ₹ in Crore

			7 0 0 0
Particulars	Projects in progress	Projects temporarily suspended	Total
Balance as at March 31, 2023			
Less than 1 year	11.73	-	11.73
1-2 years	71.82	-	71.82
2-3 years	-	-	-
More than 3 years	-	-	-
Total	83.55	-	83.55
Balance as at March 31, 2024			
Less than 1 year	5.29	-	5.29
1-2 years	11.44	-	11.44
2-3 years	2.78	-	2.78
More than 3 years	-	-	-
Total	19.51	-	19.51

### 2. Projects Overdue as compared to Original timeline

#### As at March 31, 2024

Amount ₹ in Crore

Particulars	Project at Ambernath Factory	Projects at Valia Factory	Projects at Head Office
To be Completed in			
Less than 1 year	3.25	6.51	0.96
1-2 years	-	-	-
2-3 years	-	-	-
More than 3 years	-	-	=

#### As at March 31, 2023

Amount ₹ in Crore

Particulars	Project at Ambernath Factory	Projects at Valia Factory	Projects at Head Office
To be Completed in			
Less than 1 year	2.04	0.38	0.04
1-2 years	-	-	-
2-3 years	-	-	-
More than 3 years	-	-	-

### 3. Projects which has exceeded its cost compared to its Original plan

There were no projects which have exceeded their original plan cost as at March 31, 2024 and March 31, 2023.

### **Note 3b: Investment Property**

Amount ₹ in Crore

Particulars	Freehold Land	Buildings	Total
Gross Carrying Amount			
Balance as at April 01, 2022	0.38	474.53	474.91
Additions	-	-	-
Disposals / Adjustments	-	-	-
Balance as at March 31, 2023	0.38	474.53	474.91
Additions / Adjustments	-	-	-
Disposals / Adjustments	-	-	-
Balance as at March 31, 2024	0.38	474.53	474.91
Accumulated Depreciation			
Balance upto April 01, 2022	-	28.46	28.46
Charge for the year	-	8.09	8.09
Disposals / Adjustments	-	-	-
Balance upto March 31, 2023	-	36.55	36.55
Charge for the year	-	8.09	8.09
Disposals / Adjustments	-	-	-
Balance upto March 31, 2024	-	44.64	44.64
Net Carrying Amount			
Balance as at March 31, 2023	0.38	437.98	438.36
Balance as at March 31, 2024	0.38	429.89	430.27
Fair Value			
As at March 31, 2023	10.88	556.82	567.70
As at March 31, 2024	11.13	602.15	613.28

### Notes:

1. Information regarding income and expenditure of Investment Property

Amount ₹ in Crore

Particulars	Year Ended	Year Ended
	March 31, 2024	March 31, 2023
Rental income derived from investment properties	26.58	28.59
Direct operating expenses	3.32	3.76
Gains arising from investment properties before depreciation	23.26	24.83
Less - Depreciation	8.09	8.09
Gains arising from investment properties	15.17	16.74

The Company's investment properties consist of 16 properties in India. The Management has determined that the investment property
consists of two classes of assets - Land and Building - based on the nature, characteristics and risks of each property.

The Company has no restriction on the realisability of its investment properties and no contractual obligations to purchase, construct or develop investment properties or for repairs, maintenance and enhancements.

3. The fair valuation is based on current prices in the active market for similar properties. The main inputs used are quantum, area, location, demand, age of building and trend of fair market rent in the location of the property.

The fair value is based on valuation performed by an accredited independent valuer. Fair valuation is based on replacement cost method. The fair value measurement is categorised in level 3 fair value hierarchy.

## Note 3b: Investment Property (Continued)

4. Reconciliation of Fair Value

Amount	₹ ir	Cro	r۵

Particulars	Freehold Land	Buildings	Total
Opening balance as at April 01, 2022	10.88	519.87	530.75
Fair value changes	-	36.95	36.95
Opening balance as at April 01, 2023	10.88	556.82	567.70
Fair value changes	0.25	45.33	45.58
Closing balance as at March 31, 2024	11.13	602.15	613.28

## Note 3c : Other Intangible Assets

	Amount vin orde
Particulars	Computer Software
Gross Carrying Amount	
Balance as at April 01, 2022	8.30
Additions	2.94
Disposals	-
Balance as at March 31, 2023	11.24
Additions	0.70
Disposals	(0.17)
Balance as at March 31, 2024	11.77
Accumulated Depreciation	-
Balance upto April 01, 2022	5.73
Charge for the year	1.46
Disposals	-
Balance upto March 31, 2023	7.19
Charge for the year	1.67
Disposals	(0.11)
Balance upto March 31, 2024	8.75
Net Carrying Amount	
Balance as at March 31, 2023	4.05
Balance as at March 31, 2024	3.02

### Note 4: Investments in Subsidiaries and Associates

Amount ₹ in Crore

Particulars		Face	As at Marc	h 31, 2024	As at March 31, 2023	
		Value	Number	Amount	Number	Amount
Invest otherv	ment in Equity Instruments at cost (Fully Paid up unless stated vise)					
(a)	Quoted Investments					
	(i) Subsidiaries					
	Godrej Properties Limited	5	131,618,294	1,780.47	131,618,294	1,780.47
	Godrej Agrovet Limited	10	124,714,957	1,042.81	124,714,957	1,042.81
	(ii) Associates					
	Godrej Consumer Products Limited	1	242,812,860	1,366.20	242,812,860	1,366.20
(b)	Unquoted Investments					
	(i) Subsidiaries					
	Godrej International Limited (Isle of Man)	£1	2,105,000	14.76	2,105,000	14.76
	Godrej International Trading & Investments Pte. Limited	\$1	1,000,000	4.43	1,000,000	4.43
	Godrej Capital Limited	10	297,939	2,396.44	214,130	1,494.17
	Godrej One Premises Management Private Limited *	10	1,400	0.00	1,400	0.00
	Godrej Industries Limited Employee Stock Option Trust **			-		0.00
	(ii) Associates					
	Personalitree Academy Ltd.	10	389,269	1.10	389,269	1.10
	Share Application Money ***			0.03		0.03
	Less: Provision for Diminution in value of Investments			(1.13)		(1.13)
				-		
				6,605.10		5,702.84
	Aggregate Amount of Quoted Investments			4,189.48		4,189.48
	Aggregate Amount of Unquoted Investments			2,416.76		1,514.49
	Aggregate Amount of Impairment in Value of Investments			(1.13)		(1.13)
	Market Value of Quoted Investments			66,742.46		42,225.42

<sup>\*</sup> Amount less than ₹ 0.01 crore.

### Notes:

a) Information on Investment made in Subsidiaries during the year:

S.No.	Name of the Company	No. Of Shares	Amount
1	Godrej Capital Limited	83,809	902.26

<sup>\*\*</sup> As the purpose of the Trust for which it was created has been fulfilled, the Trust has been dissolved w.e.f. October 03, 2023.

<sup>\*\*\*</sup> Includes ₹ 0.03 crore paid towards share application money to Personalitree Academy Ltd.(an Associate Company) which is considered Doubtful.

## Note 4: Investments in Subsidiaries and Associates (Continued)

- b) Information on Subsidiaries and Associates:-
  - (i) Information on Subsidiaries

S.No.	Name of the Company	Country of Incorporation	As at March 31, 2024	As at March 31, 2023
		Incorporation	Watch 51, 2024	Watch 51, 2025
1	Godrej Properties Limited *	India	47.34%	47.34%
2	Godrej Agrovet Limited	India	64.88%	64.90%
3	Godrej International Limited	Isle of Man	100.00%	100.00%
4	Godrej International Trading & Investments Pte. Ltd.	Singapore	100.00%	100.00%
5	Godrej Capital Limited	India	89.48%	87.22%
6	Godrej One Premises Management Private Limited	India	14.00%	14.00%
7	Godrej Industries Limited Employee Stock Option Trust **	India	-	100.00%

<sup>\*</sup> The management has evaluated that the Company continues to exercise 'de facto' control over Godrej Properties Limited.

#### (ii) Information on Associates

S.No.	Name of the Company	Country of Incorporation	As at March 31, 2024	As at March 31, 2023
1	Godrej Consumer Products Limited	India	23.74%	23.74%

#### Note 4a: Non Current Financial Assets - Other Investments

articulars Note Face A		As at Marc	As at March 31, 2024		As at March 31, 2023	
		Value	Number	Amount	Number	Amount
Investment in Equity Instruments (Fully Paid up unless stated otherwise)						
At Fair Value Through Profit and Loss						
(a) Quoted Investments						
Agro Tech Foods Ltd.*		10	1	0.00	1	0.00
Colgate Palmolive India Ltd.*		1	2	0.00	2	0.00
Dabur India Ltd.*		1	6	0.00	6	0.00
Hindustan Unilever Ltd.		1	751	0.17	751	0.19
Gillette India Ltd.*		10	1	0.00	1	0.00
Marico Ltd.*		1	80	0.00	80	0.00
Procter & Gamble Hygiene & Health Care Ltd.*		10	1	0.00	1	0.00
Venkys India Ltd.*		10	1	0.00	1	0.00
Advanced Enzyme Technologies Ltd.		2	3,000	0.10	3,000	0.07
Bajaj Finance Ltd.(F.V. change from ₹10 to ₹2)		2	450	0.33	450	0.25
Cera Sanitaryware Ltd.		5	1,189	0.81	1,189	0.76
DCM Ltd.		10	5,000	0.04	5,000	0.04
DCM Nouvelle Ltd.		10	5,000	0.10	5,000	0.07
HDFC Bank Ltd.		2	444	0.06	444	0.07
Infosys Ltd.		5	610	0.09	610	0.09
Just Dial Ltd		10	82	0.01	82	0.00
KSE Limited		10	65,467	10.51	65,467	10.66

<sup>\*\*</sup> As the purpose of the Trust for which it was created has been fulfilled, the Trust has been dissolved w.e.f. October 03, 2023.

Note 4a: Non Current Financial Assets - Other Investments (Continued)

					Amount ₹ in Crore	
Particulars		Face	As at Marc	h 31, 2024	As at Marcl	n 31, 2023
		Value	Number	Amount	Number	Amount
Maruti Suzuki India Ltd.		5	50	0.06	50	0.04
Ruchi Soya Ltd*		2	35	0.00	35	0.00
Ujjivan Financial Services Ltd.		10	12,204	0.58	12,204	0.31
Vadilal Industries Ltd.		10	2,000	0.87	2,000	0.44
Whirpool of India Ltd.		10	500	0.06	500	0.0
Zicom Electronics Sec. System Ltd.		10	173,918	0.00	173,918	0.00
Bharat Petroleum Corporation Limited		10	2,000	0.12	2,000	0.0
Wockhardt Ltd.		5	1,000	0.06	1,000	0.0
(b) Unquoted Investments				13.97		13.1
Bharuch Eco-Aqua Infrastructure Ltd.		10	440,000	0.44	440,000	0.4
Less : Provision for Impairment in the Value of		10	440,000	(0.44)	440,000	(0.44
Investment				(0.44)		(0.44
				-		
Avesthagen Ltd.		7	469,399	12.43	469,399	12.4
Less : Provision for Impairment in the Value of Investment				(12.43)		(12.43
CBay Infotech Ventures Pvt. Ltd.		10	112,579	2.33	112,579	2.3
Less : Provision for Impairment in the Value of Investment			,,,,,,,,,,,,,,,,,,,,,,,,,,,,,,,,,,,,,,,	(2.33)	,- ,-	(2.33
Gharda Chemicals Ltd.	а	100	114	0.12	114	0.1
Less : Provision for Impairment in the Value of Investment	u	100	114	(0.12)	117	(0.12
Llu Co Tookusala visa Dut Ltd		10	10.400	- 1.04	10.400	1.2
HyCa Technologies Pvt. Ltd.  Less: Provision for Impairment in the Value of Investment		10	12,436	(1.24)	12,436	(1.24
Tahir Properties Ltd (Partly paid) *	b	100	25	0.00	25	0.0
Boston Analytics Inc.	ь	\$1	1,354,129	6.91	1,354,129	6.9
Less : Provision for Impairment in the Value of Investment		Ψ	1,004,120	(6.91)	1,004,120	(6.91
The Consequent Co. on Parallel III		40	4.000	-	1 000	
The Saraswat Co-op Bank Ltd.  Isprava Vesta Pvt. Ltd. (previously known as Isprava		10	1,000 195,831	<b>0.02</b> 0.04	1,000 195,831	0.0
Technologies Ltd.)						
Isprava Hospitality Pvt. Ltd.		10	35,434	0.04	35,434	0.0
Clean Max Enviro Energy Solution Pvt Ltd.		10	3,093	1.01	3,093	1.0
Brookings Institution India Centre*		100	125	0.00	125	0.0
Clean Max Kaze Private Limtied		10	-	-	24,418	4.29

Note 4a: Non Current Financial Assets - Other Investments (Continued)

Amount ₹ in Crore

P	Particulars		Face	As at Marc	h 31, 2024	As at March 31, 2023	
			Value	Number	Amount	Number	Amount
2	Investment in Preference Shares (Fully Paid up unless						
	stated otherwise)						
	At Fair Value Through Profit and Loss						
	(a) Unquoted Investment						
	Tahir Properties Ltd (Class - A) (partly paid) *		100	25	0.00	25	0.00
	Less: Forfeited*				0.00		0.00
					0.00		0.00
3	Investment in Partnership Firms						
	At Fair Value Through Profit and Loss						
	View Group LP *	С			0.00		0.00
	Less: Provision for Impairment in the Value of				0.00		0.00
	Investment						
					0.00		0.00
4	Investment in Units of Venture Capital Fund						
	At Fair Value Through Profit and Loss						
	Indian Fund for Sustainable Energy (Infuse Capital)		100	107,918	2.20	162,684	3.32
					17.28		21.86
	Aggregate Amount of Quoted Investments				13.97		13.15
	Aggregate Amount of Unquoted Investments				26.78		32.18
	Aggregate Amount of Impairment in Value of				(23.47)		(23.47)
	Investments						
	Market Value of Quoted Investments				13.97		13.15

<sup>\*</sup> Amount less than ₹ 0.01 crore.

## Notes:

- a The said shares have been refused for registration by the investee company.
- b Uncalled Liability on partly paid shares
  - Tahir Properties Ltd. Equity ₹ 80 per share (Previous year ₹ 80 per share).
- c View Group LP has been dissolved on December 14, 2012, however, the Company has still not received an approval from RBI for writing-off the investment.

Note 5: Non Current Financial Assets - Loans

Amount ₹ in Crore

	Particulars	As at March 31, 2024			
1	Other Loans				
	(a) Secured and Considered Doubtful (Refer note 2 below)	10.33	10.33		
	Less : Allowance for Bad and Doubtful Loans	(10.33)	(10.33)		
		-	-		
	(b) Unsecured and Considered Good				
	Loans to employees	0.76	0.90		
		0.76	0.90		

#### Notes:

1 There are no loans which have significant increase in credit risk.

## Note 5: Non Current Financial Assets - Loans (Continued)

The Company had advanced an amount of ₹ 10.33 crore under diverse loan-cum-pledge agreements to certain individuals who had pledged certain equity shares as security. The Company enforced its security and lodged the shares for transfer in its name. The said transfer application of the Company was rejected, and the Company had preferred an application to the Company Law Board (CLB) against rejection of the said transfer application. The CLB rejected the application of the Company and advised the parties to approach the High Court. The Company filed an appeal before the Hon'ble Bombay High Court against the order of the Company Law Board under section 10F of the Companies Act, which was disposed with the direction that the transfer of shares be kept in abeyance till the pendency of the arbitration proceedings between the parties. The Hon'ble Bombay High Court had by its order dated September 18, 2012, restrained the Company from inter alia, dealing, selling or creating third party rights, etc. in the pledged shares and referred the matter to arbitration. The Company filed a Special Leave Petition (SLP) before the Supreme Court against this interim order of the Hon'ble Bombay High Court which was dismissed by the Hon'ble Supreme Court. The Ld. Sole Arbitrator, Justice (Retired), A.P. Shah on June 29, 2019 passed an Award ruling that the Company shall return all the pledged shares along with the original loan-cum-pledge agreements and the power of attorneys executed by the said individuals in favour of the Company to the said individuals upon the said individuals repaying an amount of ₹ 10.33 crores to the Company.

The Company has challenged this Award before the Hon'ble High Court of Bombay by way of Section 34 petition under the Arbitration & Conciliation Act, 1996. The Hon'ble Bombay High Court by its Order dated September 13, 2019 has stayed the operation and execution of the said Award dated June 29, 2019 till the final disposal of the said Section 34 Petition. The matter is pending for final hearing before the Hon'ble Bombay High Court.

The management is confident of recovery of this amount as the underlying value of the said shares is substantially greater than the amount of loan advanced. However, on a conservative basis, the Company has provided for the entire amount of ₹ 10.33 crore in the books of account.

3 Details of Loans under section 186 (4) of Companies Act, 2013.

Amount ₹ in Crore

Particulars		As at March	31, 2024	As at March 31, 2023		
		Maximum Balance During the Year	Amount outstanding	Maximum Balance During the Year	Amount outstanding	
1	Loans where there is no repayment schedule					
	(i) Federal & Rashmikant	5.83	5.83	5.83	5.83	
	(ii) M/s Dhruv & Co. (Regd.)	4.18	4.18	4.18	4.18	
	(iii) D. R. Kavasmaneck & Dr. P. R. Kavasmaneck	0.32	0.32	0.32	0.32	
2	Loans to Employees	1.22	0.76	1.31	0.90	

#### Note 6: Non Current Financial Assets - Others

Amount ₹ in Crore

	Particulars	As at March 31, 2024	As at March 31, 2023
1	Bank Deposit with more than 12 months maturity	1.38	1.32
2	Secured		
	(a) Interest Accrued on Loans (Refer Note 1 below)	3.15	3.15
	Provision for Doubtful Interest Accrued	(3.15)	(3.15)
		-	-
3	Unsecured		
	(a) Interest Accrued on Loans	1.03	1.03
_	Provision for Doubtful Interest Accrued	(1.03)	(1.03)
4	Security Deposits		<u> </u>
	(a) Unsecured and Considered Doubtful	0.95	0.95
	Less : Allowance for Bad and Doubtful Deposit	(0.95)	(0.95)
5	Other Deposits	4.94	<u>-</u> 4.61
		6.32	5.93

#### Note:

1 Interest on loan referred to in sub note (2) under Note 5 - Non Current Loans, amounting to ₹ 3.15 crore was accrued upto March 31, 2000 and has been fully provided for, no interest is being accrued thereafter

## Note 7: Deferred Tax Assets (Net)

Amount ₹ in Crore

	Particulars	As at March 31, 2024	As at March 31, 2023
1	Liabilities		
	(a) Written Down Value of Assets	212.02	197.55
	(b) Others	0.58	0.58
2	Assets		
	(a) Provision for Employee Benefits	1.34	0.72
	(b) Provision for Loss Allowance for Debts/Advances	4.89	4.71
	(c) Other Provisions	12.87	12.59
	(d) Unabsorbed Depreciation	192.91	179.52
	(e) Investments	0.03	0.03
	(f) Indexation benefit on Land	1.06	1.06
	Deferred Tax Assets (net) - (Refer note 37)	0.50	0.50

### **Note 8: Other Non Current Assets**

Amount ₹ in Crore

	Particulars	As at March 31, 2024	As at March 31, 2023
1	Capital Advances		
	Considered Good	5.20	1.30
2	Prepaid Expenses	0.19	0.38
		5.39	1.68

#### Note 9: Inventories

Amount ₹ in Crore

	Particulars	As at	As at
		March 31, 2024	March 31, 2023
1	Raw Materials [includes Goods in transit ₹ 34.30 crore (previous year ₹ 28.35 crore)]	204.55	245.16
2	Packing Material	3.25	4.50
3	Work in Progress	164.25	179.33
4	Finished Goods [includes Goods in transit ₹ 25.21 crore (previous year ₹ 24.04 crore)]	112.26	123.66
5	Stores and Spares	17.41	13.38
		501.72	566.03

#### Notes:

- 1 Inventories are valued at lower of cost and net realisable value. Cost is computed on weighted average basis and is net of GST Input Tax Credit.
- 2 Working capital facilities sanctioned by banks under consortium arrangement are secured by hypothecation of stocks. Monthly statements of stock and book debts are filed with the bank which are in agreement with the books of accounts.
- 3 The write-down of inventories during the year amounted to ₹ 12.11 crores (previous year ₹ 13.68 crores). The write-downs/ provisions are included in cost of materials consumed.

### Note 10: Current Financial Assets - Investments

Amount ₹ in Crore

P	articulars	Note	Face Value	As at March 31, 2024	As at March 31,	2023
1	Investment in Mutual Funds (quoted)			1,245.25	,	823.04
2	Other Investment at fair value through Profit and Loss					
	(a) Unquoted Investment					
	Optionally Convertible Loan Notes/Promissory Notes					
	Boston Analytics Inc. (15%)	а	\$ 750,000	3.00	3.00	
	Less : Provision for Impairment in the Value of Investment			(3.00)	(3.00)	
				-		-
	Boston Analytics Inc. (20%)	а	\$ 15,50,000	6.73	6.73	
	Less : Provision for Impairment in the Value of Investment			(6.73)	(6.73)	
_	Boston Analytics Inc. (12%)	b	\$ 950,000	4.69	4.69	
	Less: Provision for Impairment in the Value of Investment			(4.69)	(4.69)	
_				1,245.25		823.04
	Aggregate Amount of Quoted Investments			1,245.25		823.04
	Aggregate Amount of Unquoted Investments			14.42		14.42
	Aggregate Amount of Impairment in Value of Investments			(14.42)		(14.42)
_	Market Value of Quoted Investments			1,245.25		823.04

#### Notes:

- a The Optionally Convertible Promissory Notes (15%) of Boston Analytics Inc. in respect of which the Company did not exercise the conversion option and Boston Analytics Inc. promissory notes (20%) where there was a partial conversion option which the Company did not exercise, were due for redemption on June 30, 2009 and August 21, 2009, respectively. The said promissory notes have not been redeemed as of the Balance Sheet date and have been fully provided for.
- b 12% promissory notes were repayable on or before December 31, 2011, along with interest on maturity. The said promissory notes have not been redeemed as of the Balance Sheet date and have been fully provided for.

#### Note 11: Current Financial Assets - Trade Receivables

	Particulars	As at March 31, 2024	As at March 31, 2023
1	Secured and Considered Good (Refer Note 1 below)	11.92	15.66
2	Unsecured and Considered Good	339.44	425.32
3	Unsecured and Credit impaired	2.95	2.91
	Less : Loss Allowance for Credit Impaired	(2.95)	(2.91)
		-	-
		351.36	440.98

Note 11: Current Financial Assets - Trade Receivables (Continued)

Trade Receivables ageing based on due date

Amount ₹ in Crore

Particulars	Less than 6 months	6 months -1	1-2 Years	2-3 years	More than 3	Total
As at March 31, 2024	months	year			years	
· · · · · · · · · · · · · · · · · · ·						
Undisputed Trade receivables						
(i) Considered good	350.51	0.77	0.01	0.01	0.06	351.36
(ii) Which have significant increase in credit risk	-	-	-	-	-	-
(iii) Credit impaired	-	0.34	0.72	0.36	0.61	2.03
Disputed Trade receivables						
(i) Considered good	-	-	-	-	-	-
(ii) Which have significant increase in credit risk	-	-	-	-	-	-
(iii) Credit impaired	-	-	-	-	0.92	0.92
Less : Loss Allowance for Credit Impaired	-	(0.34)	(0.72)	(0.36)	(1.53)	(2.95)
Total	350.51	0.77	0.01	0.01	0.06	351.36
As at March 31, 2023						
Undisputed Trade receivables						
(i) Considered good	440.86	0.01	0.07	0.04	-	440.98
(ii) Which have significant increase in credit risk	-	-	-	-	-	-
(iii) Credit impaired	=	0.68	0.57	0.56	0.18	1.99
Disputed Trade receivables						
(i) Considered good	=	=	-	=	-	-
(ii) Which have significant increase in credit risk	-	-	-	-	-	-
(iii) Credit impaired		-	-		0.92	0.92
Less : Loss Allowance for Credit Impaired	-	(0.68)	(0.57)	(0.56)	(1.10)	(2.91)
Total	440.86	0.01	0.07	0.04	-	440.98

## Note:

## Note 12 a : Current Financial Assets - Cash and Cash Equivalents

Amount ₹ in Crore

Pa	Particulars		As at	
		March 31, 2024	March 31, 2023	
1 Ba	alances with Banks		_	
(a)	Current Accounts	40.08	18.56	
(b)	Deposits having maturity less than 3 months	0.01	25.05	
2 Ca	ash on Hand	0.49	0.54	
		40.58	44.15	

### Note 12 b : Current Financial Assets - Other Bank Balances

Amount ₹ in Crore

	Particulars	As at March 31, 2024	As at March 31, 2023
1	Deposits with more than 3 months but less than 12 months maturity	0.39	0.39
2	Other Bank Balances (Refer Note 1 below)	0.29	0.39
		0.68	0.78

#### Notes:

Other Bank Balances include:

<sup>1</sup> Secured by Security Deposits collected from Customers, Letter of Credit or Bank Guarantees held against them.

Balance of ₹ 0.21 crore (previous year ₹ 0.28 crore) unclaimed dividends.

### Note 13: Current Financial Assets - Loans

Amount ₹ in Crore

Particulars	As at March 31, 2024	As at March 31, 2023		
Unsecured Loans				
(a) Current Maturity of Long term Loans				
Considered Good	0.25	0.28		
Considered Doubtful *	0.00	0.00		
Allowance for Doubtful Loan *	0.00	0.00		
	0.25	0.28		

<sup>\*</sup> Amount less than ₹ 0.01 crore.

Note:

Details of Loans as per section 186 (4) of Companies Act, 2013.

Amount ₹ in Crore

Particulars	As at Marc	h 31, 2024	As at March	n 31, 2023
	Maximum Balance During the Year	Amount outstanding	Maximum Balance During the Year	Amount outstanding
Loans to Employees	0.31	0.25	0.28	0.28

## Note 14: Current Financial Assets - Others

Amount ₹ in Crore

	Particulars	As at March 31, 2024	As at March 31, 2023
1	Other Receivables		
	Considered Good	20.08	18.51
	Considered Doubtful	0.48	0.42
	Allowance for Doubtful Other Receivables	(0.48)	(0.42)
		-	-
2	Interest Accrued on Loans and Deposits	0.09	0.07
		20.17	18.58

## **Note 15: Other Current Assets**

	Particulars	As at March 31, 2024	As at March 31, 2023
1	Deposits	4.10	3.56
2	Balances with Statutory Authorities	20.52	37.35
3	Other Advances		
	(a) Advance to Suppliers		
	Considered Good	14.03	32.06
	Considered Doubtful	0.36	0.36
	Provision for Doubtful Advances	(0.36)	(0.36)
		14.03	32.06
	(b) Employee Advance	0.02	0.03
	(c) Prepaid Expenses	12.17	11.81
	(d) Other Advances	11.46	11.52
4	Export Benefits Receivables	0.76	0.97
		63.06	97.30

Note 16 : Equity

_	Positionless	As at Marris	01 0004		ount ₹ in Crore
	Particulars	As at March		As at March	
_	Authorized Chara Carital	Nos	Amount	Nos	Amount
1	Authorised Share Capital	000 000 000	00.00	200 000 000	00.00
_	(a) Equity shares of Re. 1 each	800,000,000	80.00	800,000,000	80.00
	(b) Unclassified Shares of ₹ 10 each	100,000,000	100.00	100,000,000	100.00
	Lanced Outrouited and Bridger Oberes Operited		180.00		180.00
2	Issued, Subscribed and Paid up Share Capital	200 000 744	00.07	000 000 057	
	Equity Shares of Re. 1 each fully paid up	336,690,741	33.67	336,638,257	33.66
	Par Value of Equity Share is Re. 1 each				
_	Par Value of Unclassified Share is ₹ 10 each				
3	Reconciliation of number of Shares				
	Equity Shares				
	Number of Shares outstanding at the beginning of the year	336,638,257	33.66	336,584,313	33.66
	Issued during the year	52,484	0.00	53,944	0.00
	Number of Shares outstanding at the end of the year	336,690,741	33.67	336,638,257	33.66
4	Rights, Preferences And Restrictions attached to Shares				
	equity share entitles the holder to one vote. The final dividend proposed by the Board of Directors is subject to the approval of the shareholders in the ensuing Annual General Meeting. In the event of liquidation, the equity shareholders are eligible to receive the remaining assets of the Company after distribution of all preferential amounts in proportion to their shareholding.				
5	Share Holding Information				
	Shareholders holding more than 5% of Equity Shares in the Company:				
	Rishad Kaikhushru Naoroji and others (Partners of RKN Enterprises)- 12.65% (previous year 12.65%)	42,583,272	4.26	42,583,272	4.26
	Godrej Foundation - 13.37% (previous year 13.37%)	45,014,972	4.50	45,014,972	4.50
	Jamshyd Naoroji Godrej 9.33% (previous year 9.34%)	31,429,854	3.14	31,429,854	3.14
	Nyrika Holkar 8.01% (previous year 8.01%)	26,962,038	2.26	26,962,038	2.26
6	Equity Shares Reserved for Issue Under Employee Stock Grant (Re. 1 each)				
	Employee Stock Grant for which vesting date shall be such date as may be decided by the Compensation Committee (*)				
	(a) Employee Stock Grant vesting on 31/05/23	-	-	17,589	0.00
	(b) Employee Stock Grant vesting on 21/05/23	-	-	12,335	0.00
	(c) Employee Stock Grant vesting on 21/05/24	10,522	0.00	12,335	0.00
	(d) Employee Stock Grant vesting on 01/06/23	-	-	509	0.00
	(e) Employee Stock Grant vesting on 01/06/24	509	0.00	509	0.00
	(f) Employee Stock Grant vesting on 27/05/23	-	-	17,179	0.00
	(g) Employee Stock Grant vesting on 30/05/23	-	-	2,707	0.00
	(h) Employee Stock Grant vesting on 05/09/23	-	-	1,452	0.00
_				· · · · · · · · · · · · · · · · · · ·	

Note 16 : Equity (Continued)

Amount ₹ in Crore

Particulars	As at March	31, 2024	As at March 31, 2023			
	Nos	Amount	Nos	Amount		
(i) Employee Stock Grant vesting on 06/12/23	-	-	713	0.00		
(j) Employee Stock Grant vesting on 27/05/24	19,707	0.00	22,051	0.00		
(k) Employee Stock Grant vesting on 27/05/25	19,707	0.00	22,051	0.00		
(I) Employee Stock Grant vesting on 19/05/24	22,213	0.00	-	-		
(m) Employee Stock Grant vesting on 10/08/24	1,626	0.00	-	-		
( n) Employee Stock Grant vesting on 19/05/25	23,839	0.00	-	-		
(o) Employee Stock Grant vesting on 19/05/26	23,839	0.00	-	-		
The exercise period in respect of the stock grants mentioned above is one month.						

<sup>7</sup> The Company has not issued any bonus shares or shares for consideration other than cash and has not bought back any shares during the past five years.

The Company has not allotted any shares pursuant to contract without payment being received in cash.

- 8 There are no calls unpaid.
- 9 There are no forfeited shares.
- (\*) Amount less than ₹ 0.01 crore.

#### Details of shares held by promoters

Sr.	Entity Type	Promoter Name	As at	31st March 2	:024	As at 3	31st March 2	023
No.			No. of Shares	% of Total Shares	% change	No. of Shares	% of Total Shares	% change
1	Promoter	Adi Barjorji Godrej	607,692	0.18	0.00	607,692	0.18	0.00
2	Promoter	Nadir Barjorji Godrej	599,008	0.18	0.00	599,008	0.18	0.00
3	Promoter	Jamshyd Naoroji Godrej	31,429,854	9.33	(0.01)	31,429,854	9.34	0.00
4	Promoter	Smita Godrej Crishna	607,634	0.18	0.00	607,634	0.18	0.00
5	Promoter	Rishad Kaikhushru Naoroji	50	0.00	0.00	50	0.00	0.00
6	Promoter Group	Tanya Arvind Dubash	741,755	0.22	0.00	741,755	0.22	0.00
7	Promoter Group	Nisaba Godrej	741,753	0.22	0.00	741,753	0.22	0.00
8	Promoter Group	Pirojsha Adi Godrej	741,758	0.22	0.00	741,758	0.22	0.00
9	Promoter Group	Karla Bookman	237,000	0.07	0.00	237,000	0.07	0.00
10	Promoter Group	Sasha Godrej	241,200	0.07	0.00	241,200	0.07	0.00
11	Promoter Group	Lana Godrej	265,000	0.08	0.00	265,000	0.08	0.00
12	Promoter Group	Burjis Nadir Godrej	5,694,975	1.69	0.00	5,694,975	1.69	0.00
13	Promoter Group	Sohrab Nadir Godrej	5,282,647	1.57	0.00	5,282,647	1.57	0.00
14	Promoter Group	Hormazd Nadir Godrej	1,731,000	0.51	0.00	1,731,000	0.51	0.00
15	Promoter Group	Pheroza Jamshyd Godrej	33	0.00	0.00	33	0.00	0.00
16	Promoter Group	Navroze Jamshyd Godrej	10,157,316	3.02	0.00	10,157,316	3.02	0.00
17	Promoter Group	Raika Jamshyd Godrej	997,089	0.30	0.00	997,089	0.30	0.00
18	Promoter Group	Vijay Mohan Crishna	-	0.00	0.00	-	0.00	0.00
19	Promoter Group	Nyrika Holkar	26,962,038	8.01	0.00	26,962,038	8.01	1.28
20	Promoter Group	Freyan Crishna Bieri	13	0.00	0.00	13	0.00	0.00

Note 16 : Equity (Continued)

Sr.	Entity Type	Promoter Name	As at	31st March 2	2024	As at	31st March 2	2023
No.			No. of Shares	% of Total Shares	% change	No. of Shares	% of Total Shares	% change
21	Promoter Group	Adi Godrej, Tanya Dubash, Nisaba Godrej and Pirojsha Godrej (Trustees of ABG Family Trust)	11,507,016	3.42	0.00	11,507,016	3.42	0.00
22	Promoter Group	Tanya Dubash and Pirojsha Godrej (Trustees of TAD Family Trust)	11,934,517	3.54	(0.01)	11,934,517	3.55	0.00
23	Promoter Group	Tanya Dubash and Pirojsha Godrej (Trustees of TAD Children Trust)	1	0.00	0.00	1	0.00	0.00
24	Promoter Group	Group Nisaba Godrej and Pirojsha Godrej (Trustees of NG Family Trust)		3.54	(0.01)	11,934,518	3.55	0.00
25	Promoter Group	oter Group Nisaba Godrej and Pirojsha Godrej (Trustees of NG Children Trust)		0.00	0.00	1	0.00	0.00
26	Promoter Group	,		3.32	0.00	11,191,318	3.32	0.00
27	Promoter Group			0.00	0.00	1	0.00	0.00
28	Promoter Group	,		0.00	0.00	1	0.00	0.00
29	Promoter Group	Nadir Godrej, Hormazd Godrej and Rati Godrej (Trustees of NBG Family Trust)	11,507,016	3.42	0.00	11,507,016	3.42	0.00
30	Promoter Group	Nadir Godrej, Hormazd Godrej and Rati Godrej (Trustees of BNG Family Trust)	7,999,103	2.38	0.00	7,999,103	2.38	0.00
31	Promoter Group	Nadir Godrej, Hormazd Godrej and Rati Godrej (Trustees of SNG Family Trust)	8,394,193	2.49	0.00	8,394,193	2.49	0.00
32	Promoter Group	Nadir Godrej, Hormazd Godrej and Rati Godrej (Trustees of HNG Family Trust)	8,935,621	2.65	0.00	8,935,621	2.65	0.00
33	Promoter Group	Nadir Godrej, Hormazd Godrej and Rati Godrej (Trustees of RNG Family Trust)	1	0.00	0.00	1	0.00	0.00
34	Promoter Group	Nadir Godrej, Hormazd Godrej and Rati Godrej (Trustees of BNG Successor Trust)	1	0.00	0.00	1	0.00	0.00
35	Promoter Group	Nadir Godrej, Hormazd Godrej and Burjis Godrej (Trustees of BNG Lineage Trust)	1	0.00	0.00	1	0.00	0.00
36	Promoter Group	Nadir Godrej, Hormazd Godrej and Rati Godrej (Trustees of SNG Successor Trust)	1	0.00	0.00	1	0.00	0.00
37	Promoter Group	Nadir Godrej, Hormazd Godrej and Sohrab Godrej (Trustees of SNG Lineage Trust)	1	0.00	0.00	1	0.00	0.00
38	Promoter Group	Jamshyd Godrej, Pheroza Godrej and Navroze Godrej (Trustees of JNG Family Trust)	-	0.00	0.00	-	0.00	0.00
39	Promoter Group	Jamshyd Godrej, Pheroza Godrej and Navroze Godrej (Trustees of PJG Family Trust)	1	0.00	0.00	1	0.00	0.00

Note 16 : Equity (Continued)

Sr.	Entity Type	Promoter Name	As at	31st March 2	2024	As at	31st March 2	2023
No.			No. of Shares	% of Total Shares	% change	No. of Shares	% of Total Shares	% change
40	Promoter Group	Jamshyd Godrej, Pheroza Godrej and Navroze Godrej (Trustees of NJG Family Trust)	1	0.00	0.00	1	0.00	0.00
41	Promoter Group	Jamshyd Godrej, Pheroza Godrej and Navroze Godrej (Trustees of RJG Family Trust)	1	0.00	0.00	1	0.00	0.00
42	Promoter Group	Jamshyd Godrej, Pheroza Godrej and Navroze Godrej (Trustees of The Raika Godrej Family Trust)		- 0.00	0.00	-	- 0.00	0.00
43	Promoter Group	Jamshyd Godrej, Pheroza Godrej and Navroze Godrej (Trustees of Navroze Lineage Trust)		- 0.00	0.00	-	- 0.00	0.00
44	Promoter Group	Jamshyd Godrej, Pheroza Godrej and Navroze Godrej (Trustees of Raika Lineage Trust)		- 0.00	0.00	-	- 0.00	0.00
45	Promoter Group	Smita Godrej Crishna, Vijay Mohan Crishna, Freyan Crishna Bieri and Nyrika Holkar (Trustees of SGC Family Trust)		- 0.00	0.00	-	- 0.00	0.00
46	Promoter Group	Smita Godrej Crishna, Freyan Crishna Bieri and Nyrika Holkar (Trustees of FVC Family Trust)	8,414,608	3 2.50	0.00	8,414,608	3 2.50	-1.29
47	Promoter Group	Smita Godrej Crishna, Freyan Crishna Bieri and Nyrika Holkar (Trustees of NVC Family Trust)		- 0.00	0.00	-	- 0.00	0.00
48	Promoter Group	Smita Godrej Crishna, Vijay Mohan Crishna, Freyan Crishna Bieri and Nyrika Holkar (Trustees of VMC Family Trust)	1	0.00	0.00	1	0.00	0.00
49	Promoter Group	Smita Godrej Crishna, Freyan Crishna Bieri and Nyrika Holkar (Trustees of NVC Children Trust)	1	0.00	0.00	1	0.00	0.00
50	Promoter Group	Smita Godrej Crishna, Freyan Crishna Bieri and Nyrika Holkar (Trustees of FVC Children Trust)	1	0.00	0.00	1	0.00	0.00
51	Promoter Group	Rishad Kaikhushru Naoroji & Others (Partners of RKN Enterprises)	42,583,272	2 12.65	0.00	42,583,272	2 12.65	0.00
52	Promoter Group	Anamudi Real Estates LLP	1,916,792	2 0.57	0.00	1,916,792	2 0.57	0.00
53	Promoter Group	Godrej Seeds & Genetics Limited		0.00	0.00		- 0.00	0.00
54	Promoter Group	AREL Enterprise LLP	2,770,983	0.82	0.00	2,770,983	0.82	0.00
_		Total Promoter Holding	226,126,787	67.16		226,126,787	67.17	

### Note 17: Other Equity

#### A Summary of Other Equity Balances

Amount ₹ in Crore

	Particulars	As at March 31, 2024	As at March 31, 2023
1	Capital Redemption Reserve	31.46	31.46
2	Securities Premium Account	927.51	925.14
3	Capital Reserve	46.25	46.25
4	Employee Stock Grants Outstanding	3.55	3.19
5	General Reserve	52.70	52.70
6	Retained Earnings	420.97	623.99
		1,482.44	1,682.73

Refer Statement of Changes in Equity for detailed movement in Other Equity balances

#### B Nature and purpose of reserve

- 1 Capital Redemption Reserve: The Company recognised Capital Redemption Reserve on buyback of equity shares from its retained earnings.
- Securities Premium Account: The amount received in excess of face value of the equity shares is recognised in Securities Premium Account. In case of equity-settled share based payment transactions, the difference between fair value on grant date and nominal value of share is accounted as securities premium reserve. This Reserve can be used only for the purposes specified in the Companies Act, 2013.
- 3 Capital Reserve: During amalgamation, the excess of net assets taken, over the cost of consideration paid is treated as capital reserve.
- 4 Employee Stock Grants Outstanding: The fair value of the equity-settled share based payment transactions with employees is recognised in Statement of Profit and Loss with corresponding credit to Employee Stock Options Outstanding Account.
- 5 General Reserve: The Company has transferred a portion of the net profit of the Company before declaring dividend to general reserve pursuant to the earlier provisions of Companies Act 1956. Mandatory transfer to general reserve is not required under the Companies Act 2013.
- 6 Retained Earnings: Retained earnings are the profits that the Company has earned till date, less any transfers to general reserve, dividends or other distributions paid to shareholders. These are stated net of amount relating to Remeasurement of defined benefit plans

#### Note 18: Non Current Financial Liabilities - Borrowings

Amount ₹ in Crore

		7 tillodilit ( ill Ololo
Particulars	As at March 31, 2024	As at March 31, 2023
Unsecured Borrowings		
(a) Bonds and Debentures (Refer Note 2 & 3 below)		
Non Convertible Debentures	3,444.87	2,792.75
(b) Term Loans		
(i) From Banks (Refer Note 1 & 2 below)	-	153.85
	3,444.87	2,946.60

#### Notes:

1 Unsecured Loans from Banks

Particulars	As at March 31, 2024	As at March 31, 2023
Loan carries interest at 1 year MCLR for an original term upto 72 months and repayable starting March 2022 to March 2025	-	153.85

## Note 18: Non Current Financial Liabilities - Borrowings (Continued)

- 2 The Company does not have any default as on the Balance Sheet date in repayment of loan or interest.
- During the year, the Company has issued 140,000 Unsecured Redeemable Non Convertible Debentures (NCD) of face value ₹ 1 lakh each. The total value of NCD is ₹ 1400 crore. The NCD is listed on National Stock Exchange. The Company will utilise the proceeds to meet its business purposes, investments in body corporate(s), repayment / prepayment of certain loans and for general corporate purposes.

During the previous year, the Company had issued 55,000 Unsecured Redeemable Non Convertible Debentures (NCD) of face value ₹ 1 lac each. The total value of NCD is ₹ 550 crore. The NCD is listed on National Stock Exchange. The Company will utilise the proceeds to meet its business purposes, investments in body corporate(s), repayment / prepayment of certain loans and for general corporate purposes.

The particulars of NCDs and the utilisation of proceeds is as under:-

Particulars	NCD 7.58%	NCD 8.40%	NCD 8.29%	NCD 8.36%	NCD 8.30%	NCD 8.35%	NCD 7.17%*	NCD 6.68%*	Total
Amount received from NCD (7500 NCDs of Face value of ₹ 10,00,000 each)	750.00	-	-	-	-	-	750.00	750.00	2,250.00
Amount received from NCD (30,000 NCDs of Face value of ₹ 1,00,000 each)	-	-	-	-	-	300.00	-	-	300.00
Amount received from NCD (25,000 NCDs of Face value of ₹ 1,00,000 each)	-	-	-	-	250.00	-	-	-	250.00
Amount received from NCD (40,000 NCDs of Face value of ₹ 1,00,000 each)	-	-	400.00	-	-	-	-	-	400.00
Amount received from NCD (50,000 NCDs of Face value of ₹ 1,00,000 each)	-	500.00	-	500.00	-	-	-	-	1,000.00
Repayment Terms	Single principal to be repaid at the end of the term, 28 <sup>th</sup> September, 2028	Single principal to be repaid at the end of the term, 27 <sup>th</sup> Aug, 2027	be repaid at the end	_	be repaid at the end				
Utilisation of Funds till 31st March 2021 for business purposes, investments in body corporate(s), repayment / pre-payment of certain loans and for general corporate purposes	-				-	-	-	43.45	43.45
Utilisation of Funds till 31st March 2022 for business purposes, investments in body corporate(s), repayment / pre-payment of certain loans and for general corporate purposes	147.16				-	-	750.00	706.55	1,603.71

Note 18: Non Current Financial Liabilities - Borrowings (Continued)

Particulars	NCD 7.58%	NCD 8.40%	NCD 8.29%	NCD 8.36%	NCD 8.30%	NCD 8.35%	NCD 7.17%*	NCD 6.68%*	Total
Utilisation of Funds till 31st March 2023 for business purposes, investments in body corporate(s), repayment / pre-payment of certain loans and for general corporate purposes	602.84				-	-	-	-	602.84
Utilisation of Funds till 31st March 2024 for business purposes, investments in body corporate(s), repayment / pre-payment of certain loans and for general corporate purposes			384.73		250.00	300.00			934.73
Balance unutilised amount temporarily invested in Mutual Fund and Bank Fixed Deposit	-	500.00	15.27	500.00	-	-	-	-	1,015.27

<sup>\*</sup> with effect from October 27,2023 the coupon rate was revised from 6.92% to 7.17% & 6.43% to 6.68%

## **Note 19: Non Current Provisions**

Amount ₹ in Crore

Particulars	As at March 31, 2024	As at March 31, 2023
Provision for Employee Benefits		
(a) Provision for Gratuity (Refer Note 39)	20.43	16.83
(b) Provision for Compensated absences	2.11	2.07
(c) Provision for Pension (Refer Note 39)	0.21	0.27
(d) Provision for other Benefits	0.31	0.31
	23.06	19.48

## Note 20 : Current Financial Liabilities - Borrowings

Pa	rticulars	As at March 31, 2024	As at March 31, 2023
1	Secured Borrowings		
	(a) Loans Repayable on Demand		
	(i) From Banks	-	0.29
2	Unsecured Borrowings		
	(a) Loans Repayable on Demand		
	(i) From Banks (Refer Note 2 below)	5.00	22.10
	(b) Short Term Loans		
	(i) From Banks (Refer Note 2 below)	905.00	1,045.00
	(c) Other Loans		
	(i) Commercial Papers (Refer Note 3 below)	3,268.73	1,959.14
3	Current Maturities of Long Term Borrowings (refer note 4 below)		
	Unsecured		
	(a) Term Loan from Bank	153.85	153.85
	(b) Non Convertible Debentures	750.00	750.00
		5,082.58	3,930.38

## Note 20 : Current Financial Liabilities - Borrowings (continued)

### Notes:

- 1 Working capital facilities sanctioned by banks under consortium arrangement are secured by hypothecation of stocks and book debts.
- 2 Unsecured Loans from Bank/ Other parties

		Amount ₹ in Crore
Particulars	As at March 31, 2024	As at March 31, 2023
Loan carries interest rate from 8.65%p.a.to 8.75% repayable by Aug'24	70.00	-
Loan carries interest rate from 8.15 %p.a.to 8.36 % repayable by June'24	295.00	-
Loan carries interest rate from 8.4%p.a.to 8.45% repayable by June'24	115.00	-
Loan carries interest rate from 8.08%p.a.to 8.20% repayable by June'24	275.00	-
Loan carries interest rate of 8.66%p.a.repayable by May'24	50.00	-
Loan carries interest rate of 7.85% repayable by Apr'24	100.00	-
Loan carries interest rate of 7.90%p.a.repayable by April'24	5.00	-
Loan carries interest rate from 7.60%p.a.to 8.15%p.a. repayable by Aug'23	-	100.00
Loan carries interest rate of 8.0%p.a. repayable by May'23	-	50.00
Loan carries interest rate of 8.25%p.a. repayable by Apr'23	-	35.00
Loan carries interest rate from 8.05%p.a.to 8.45%p.a. repayable by June'23	-	330.00
Loan carries interest rate from 8.42%p.a.to 8.63%p.a. repayable by Apr'23	-	120.00
Loan carries interest rate from 7.89%p.a.to 7.97%p.a. repayable by May'23	-	200.00
Loan carries interest rate from 7.55%p.a.to 7.65%p.a. repayable by Apr'23	-	100.00
Loan carries interest rate from 8.45%p.a.to 8.63%p.a. repayable by May'23	-	110.00
Loan carries interest rate at 6.30%p.a. repayable by April 23	-	22.10

### 3 Commercial Papers

Amount ₹ in Crore

		7 0 0 0
Particulars	As at	As at
	March 31, 2024	March 31, 2023
Commercial Papers carries interest at 7.71% p.a. to 8.01% p.a. repayable during the period April	3,268.73	-
to June 2024.		
Commercial Papers carries interest at 7.15% p.a. to 7.80% p.a. repayable during the period April	-	1,959.14
to June 2023.		

## 4 Current Maturities of Long Term Borrowings

Particulars	As at	As at
	March 31, 2024	March 31, 2023
Loan carries interest at 1 year MCLR for an original term upto 72 months and repayable starting	153.85	153.85
March 2022 to March 2025		
NCD Carries a interest rate of 6.24%, repayable in July 2023	-	750.00
NCD Carries a intrest rate of 6.68%, repayable in April,2024	750.00	-

- 5 Quarterly returns or statements of current assets filed by the Company with the bank, as applicable, are in agreement with the books of accounts for the respective quarters.
- 6 The Company does not have any default as on the Balance Sheet date in repayment of loan or Interest.

### Note 21: Current Financial Liabilities - Trade Payables

			Amount ₹ in Crore
	Particulars	As at	As at
		March 31, 2024	March 31, 2023
1	Trade Payables		_
	(a) Total Outstanding dues of Micro and Small Enterprises (Refer Note 1 below)	44.76	61.56
	(b) Total Outstanding dues of creditors other than Micro Enterprises and Small Enterprises	129.48	126.92
2	Acceptances	374.84	587.23
		549.08	775.71

### Trade Payable ageing Schedule

Amount ₹ in Crore

Amount ₹ in Crore

As at

As at

Particulars	Unbilled	Not Due	Less than	1-2 years	2-3 years	More than	Total
			1 year			3 years	
Outstanding for following periods							_
from due date of payment							
As at March 31, 2024							
(i) MSME	-	44.76	-	-	=	=	44.76
(ii) Others	92.44	404.23	4.71	0.14	1.08	1.72	504.32
(iii) Disputed dues – MSME	-	-	-	-	-	=	-
(iv) Disputed dues – Others	-	-	-	-	-	-	-
	92.44	448.99	4.71	0.14	1.08	1.72	549.08
As at March 31, 2023							
(i) MSME	-	61.56	-	-	-	=	61.56
(ii) Others	54.67	645.22	8.91	3.36	1.65	0.34	714.15
(iii) Disputed dues – MSME	-	-	-	-	-	=	-
(iv) Disputed dues – Others	-	-	-	-	-	-	-
	54.67	706.78	8.91	3.36	1.65	0.34	775.71

#### Note:

S.

**Particulars** 

1 Disclosure under the Micro, Small and Medium Enterprises Development Act, 2006 are provided as under for the financial year 2023-24, to the extent the Company has received intimation from the "Suppliers" regarding their status under the Act.

No.			March 31, 2024	March 31, 2023
(i)		ncipal amount and the interest due thereon remaining unpaid to each supplier at the endeach accounting year (but within due date as per MSME Act)		
	a.	Principal amount due to micro and small enterprise	44.76	61.56
	b.	Interest due on above *	-	-
(ii)		erest paid by the Company in terms of Section 16 of the Micro, Small and Medium terprises Development Act, 2006, along-with the amount of the payment made to the		-

(iii) Interest due and payable for the period of delay in making payment (which have been paid but beyond the appointed day during the period) but without adding interest specified under the Micro, Small and Medium Enterprises Act, 2006

(iv) The amount of interest accrued and remaining unpaid at the end of each accounting year
 (v) Interest remaining due and payable even in the succeeding years, until such date when the interest dues as above are actually paid to the small enterprises

Dues to Micro and Small Enterprises have been determined to the extent such parties have been identified on the basis of information collected by the Management. This has been relied upon by the auditors.

supplier beyond the appointed day during the period

<sup>\*</sup> Amount less than 0.01 crore

### Note 22: Current Financial Liabilities - Others

Amount ₹ in Crore

	Particulars	As at March 31, 2024	As at March 31, 2023
1	Interest Accrued but not Due on Borrowings	109.99	130.81
2	Unclaimed Dividends	0.21	0.28
3	Unclaimed Matured Deposits		
	(a) Principal Amount	-	0.03
	(b) Interest accrued Thereon	-	-
		-	0.03
4	Others		
	(a) Other Creditors (includes employee benefits & capex payables)	54.30	90.09
	(b) Deposits	26.60	27.02
	(c) Derivative Contracts Payable	0.19	0.18
	(d) Other Payables	-	0.03
		81.09	117.32
		191.29	248.44

### Note:

## Note 23: Other Current Liabilities

Amount ₹ in Crore

	Particulars	As at March 31, 2024	As at March 31, 2023
1	Advance received from Customers	9.15	9.55
2	Statutory Liabilities	9.47	12.22
3	Other Liabilities	0.87	1.04
		19.49	22.81

### **Note 24: Current Provisions**

Particulars	As at March 31, 2024	As at March 31, 2023
Provision for Employee Benefits		
(a) Provision for Gratuity (Refer Note 39)	3.74	3.88
(b) Provision for Compensated absences	0.90	1.13
(c) Provision for Pension (Refer Note 39)	-	-
(d) Provision for other Benefits	0.06	0.08
	4.70	5.09

<sup>1</sup> There are no amounts due for payments to the Investor Education and Protection Fund under Section 125 of the Companies Act, 2013 as at the year end.

### Note 25 : Contingent Liabilities

Amount ₹ in Crore

	Par	ticulars	As at March 31, 2024	As at March 31, 2023
1	Clai	ms against the Company not acknowledged as debts		
	(a)	Excise duty / Service Tax demands relating to disputed classification, post manufacturing expenses, assessable values, etc. which the Company has contested and is in appeal at various levels.	1.27	1.22
	(b)	Customs Duty demands relating to lower charge, differential duty, classification, etc.	11.20	11.20
	(c)	Sales Tax demands relating to purchase tax on Branch Transfer / disallowance of high seas sales, etc. at various levels.	45.99	43.99
	(d)	GST demands relating to issues pertaining to cenvat credit transition to GST. The said amount includes up-to-date interest.	12.69	-
	(e)	Octroi demand relating to classification issue on import of Palm Stearine and interest thereon.	0.29	0.29
	(f)	Stamp duties claimed on certain properties which are under appeal by the Company.	1.82	1.82
	(g)	Income tax demands relating to disallowance against sec. 14A in respect of exempt income, Depreciation on Land/ rights in Land of Godrej One etc. against which the Company has preferred appeals.	120.28	97.33
	(h)	Industrial relations matters under appeal.	0.51	0.43
	(i)	Demand of Arrears of Rent / Compensation by Mumbai Port Trust Authority - refer note 3 below	175.07	159.58
	(j)	Other Matters	4.00	4.00
2	Sur	ety Bonds		
		Surety Bonds given by the Company in respect of refund received from excise authority for exempted units of Associate company - refer note 4 below.	31.65	31.65

#### Notes:

- The Company has reviewed all its pending litigations and proceedings and has adequately provided for where provisions are required and disclosed as contingent liabilities where applicable, in its financial statements. The Company does not expect the outcome of these proceedings to have a materially adverse effect on its financial statements.
- 2 It is not practical for the Company to estimate the timings of cash outflows, if any, in respect of the above pending resolution of the respective proceedings as it is determinable only on receipt of judgements/decisions pending with various forums/authorities.
- 3 The Company had received a notice from a Lessor demanding differential rent amounting to ₹ 175.07 crore upto March 31, 2024, for certain plots of land situated at Wadala. The Company has filed detailed replies denying any liability to pay such differential lease rental. Management had obtained legal advice, basis which, the Company believes that it has a very strong case and accordingly, no provision for the same has been made in the financial statements but has been considered as a contingent liability.
- 4 Detail of Guarantee given covered under section 186 (4) of the Companies Act, 2013:

The Corporate surety bond of ₹ 31.65 crore (previous year ₹ 31.65 crore) is in respect of refund received from excise authority for exempted units (North East) of Godrej Consumer Products Limited, an Associate company.

### Note 26: Commitments

	Particulars	As at March 31, 2024	As at March 31, 2023
1	Estimated amount of contracts remaining to be executed on capital account and not provided for	11.69	12.29
	[Net of Advances amounting to ₹ 5.19 crore (previous year - ₹ 1.30 crore)]		
2	Uncalled liability on partly paid shares / debentures (*)	0.00	0.00

<sup>\*</sup> Amount less than ₹ 0.01 crore

## Note 27: Revenue From Operations

Amount ₹ in Crore

	Particulars	Year Ended March 31, 2024	Year Ended March 31, 2023
1	Sale of Products (Refer Note 2 and 3 below)	2,709.43	4,301.96
2	Other Operating Revenues		
	(a) Export Incentives	12.30	15.58
	(b) Sale of Scrap	11.46	5.14
	(c) Dividend Income (Refer Note 1 below)	240.07	117.97
	(d) Rental Income	44.46	47.31
		3,017.72	4,487.96

#### Notes:

- 1 Dividend Income has been disclosed under Revenue from Operations since Finance and Investments is an Operating Business Segment for the Company.
- 2 Disaggregation of revenue from contracts with customers

The Company derives revenue from the sale of products in the following segments:

Amount ₹ in Crore

	Sale of Products	Year Ended March 31, 2024	Year Ended March 31, 2023
1	Chemicals Segment		
	Domestic Sale	1,896.85	2,762.34
	Export Sale	770.96	1,383.45
2	Veg-oils Segment		
	Domestic Sale	39.89	154.58
3	Other Segment - Wind Energy		
	Domestic Sale	1.73	1.59
		2,709.43	4,301.96

3 Reconciliation of revenue from contracts with customer

Amount ₹ in Crore

Particulars	Year Ended March 31, 2024	Year Ended March 31, 2023
Revenue from contracts with customer as per the contract price	2,715.52	4,307.63
Adjustments made to contract price on account of :-		
a) Discounts / Rebates / Incentives	(4.45)	(5.66)
b) Sales Returns /Credits / Reversals	(1.19)	-
c) Other adjustments	(0.45)	(0.01)
Revenue from contracts with customer as per the statement of Profit and Loss	2,709.43	4,301.96

### Note 28: Other Income

	Particulars	Year Ended March 31, 2024	Year Ended March 31, 2023
1	Interest Income	2.11	1.53
2	Profit on sale of Property, Plant and Equipment	-	0.02
3	Profit on Sale of Current Investments	39.63	24.41
4	Income from Investment measured at FVTPL	1.25	-
5	Business Support Service	35.93	34.35
6	Miscellaneous Income	15.89	8.69
		94.81	69.00

### Note 29: Cost of Materials Consumed

Amount ₹ in Crore

	Particulars	Year Ended March 31, 2024	Year Ended March 31, 2023
1	Raw Materials Consumed		
	Inventory at the Commencement of the Year	245.16	316.87
	Add : Purchases (Net)	1,813.15	2,802.04
		2,058.31	3,118.91
	Less : Inventory at the Close of the Year (1)	204.55	245.16
		1,853.76	2,873.75
2	Packing Materials Consumed		
	Inventory at the Commencement of the Year	4.50	4.65
	Add : Purchases (Net)	61.07	69.57
		65.57	74.22
	Less : Inventory at the Close of the Year (2)	3.25	4.50
		62.32	69.72
	Total Material Consumed (1+2)	1,916.08	2,943.47

## Note 30 : Changes in Inventories of Finished Goods, Stock in Trade and Work in Progress

Amount ₹ in Crore

	Particulars	Year Ended March 31, 2024	Year Ended March 31, 2023
1	Inventory at the Commencement of the Year		
	Finished Goods	123.66	146.74
	Stock in Trade	-	0.01
	Work in Progress	179.33	152.25
		302.99	299.00
2	Inventory at the End of the Year		
	Finished Goods	112.26	123.66
	Stock in Trade	-	-
	Work in Progress	164.25	179.33
		276.51	302.99
	Changes in Inventories (1-2)	26.48	(3.99)

## Note 31 : Employee Benefits Expenses

	Particulars	Year Ended March 31, 2024	Year Ended March 31, 2023
1	Salaries and Wages (net)	151.98	158.18
2	Contribution to Provident and Other Funds (Refer Note 39)	13.00	11.83
3	Employee Share based payments (Refer Note 40) (net)	2.73	2.22
4	Staff Welfare Expense	10.48	8.83
		178.19	181.06

## Note 32 : Finance Costs

Amount ₹ in Crore

	Par	ticulars	Year Ended March 31, 2024	Year Ended March 31, 2023
1	Inte	erest Expense	552.15	450.80
2	Oth	er Borrowing Costs		
	a)	Discounting Charges	25.75	21.98
	b)	Others	4.49	4.85
			582.39	477.63

## Note 33 : Depreciation and Amortisation

Amount ₹ in Crore

	Particulars	Year Ended March 31, 2024	Year Ended March 31, 2023
1	Depreciation on Property, Plant & Equipment	61.50	54.15
2	Depreciation on Investment Property	8.09	8.09
3	Amortisation of Other Intangible Assets	1.67	1.46
4	Depreciation on Right of Use Assets	15.62	15.26
		86.88	78.96

## Note 34 : Other Expenses

			Amount ₹ in Crore	
	Particulars	Year Ended	Year Ended	
		March 31, 2024	March 31, 2023	
1	Consumption of Stores and Spares	12.28	30.91	
2	Power and Fuel	147.76	144.61	
3	Processing Charges	16.79	12.92	
4	Rent	2.45	1.54	
5	Rates and Taxes	7.84	7.54	
6	Repairs and Maintenence			
	(a) Machinery	19.75	23.16	
	(b) Buildings	6.86	20.47	
	(c) Other Assets	0.48	0.62	
7	Insurance	5.50	5.84	
8	Freight	58.56	110.29	
9	Commission	6.15	9.97	
10	Advertisement and Publicity	4.21	4.29	
11	Selling and Distribution Expenses	17.86	18.16	
12	Bad Debts Written Off	0.66	-	
13	Provision for Doubtful Debts and Advances	0.09	0.29	
14	Loss on Foreign Exchange Translation	1.13	4.45	
15	Loss on Sale of Property, Plant and Equipment	0.63	-	
16	Research Expense	3.40	2.79	
17	Legal and Professional fees	32.88	30.25	
18	Fair Value Loss on Investments measured at FVTPL	-	6.58	
19	Auditor's Remuneration (Refer Note 1 below)	1.20	1.17	
20	Miscellaneous Expenses	128.31	103.88	
		474.79	539.73	

## Note 34: Other Expenses (continued)

Notes:

1 Auditor's Remuneration

Amount ₹ in Crore

	Particulars	Year Ended March 31, 2024	Year Ended March 31, 2023
(a)	Auditors - Limited Review and Statutory Audit Fees	0.75	0.79
(b)	Tax Audit Fees	0.15	0.15
(c)	Taxation Matters	0.18	0.17
(d)	Other services	0.12	0.06
		1.20	1.17

## Note 35: Earnings Per Share

Amount ₹ in Crore

	Particulars	Year Ended March 31, 2024	Year Ended March 31, 2023
1	Calculation of weighted average number of equity shares - Basic		
	(a) Number of equity shares at the beginning of the year (in units)	336,638,257	336,584,313
	(b) Number of equity shares issued during the year (in units)	52,484	53,944
	(c) Number of equity shares outstanding at the end of the year (in units)	336,690,741	336,638,257
	(d) Weighted average number of equity shares outstanding during the year (in units)	336,676,501	336,624,771
2	Calculation of weighted average number of equity shares - Diluted		
	(a) Number of potential equity shares at the beginning of the year (in units)	336,747,687	336,692,382
	(b) Effect of Dilution/ Share based payments	65,016	55,305
	(c) Number of potential equity shares at the end of the year (in units)	336,812,703	336,747,687
	(d) Weighted average number of potential equity shares outstanding during the year (in units)	336,806,014	336,740,889
3	(Loss) / Profit for the Year after tax (Amount ₹ in Crore)	(202.52)	232.57
	(a) Basic Earnings Per Share of Re 1 each	(6.02)	6.91
	(b) Diluted Earnings Per Share of Re 1 each	(6.01)	6.91

## Note 36: Income Tax Expense

### 1 Tax Expense recognised in the Statement of Profit and Loss

Particulars	Year Ended March 31, 2024	Year Ended March 31, 2023
Deferred Income Tax Liability / (Asset), net		_
Origination and reversal of temporary differences	11.29	11.97
Recognition of previously unrecognised tax losses	(11.29)	(11.97)
Deferred Tax Expense - (credit)	-	-
Tax Liability of earlier years	-	-
Tax Expense For the Year	-	-

## Note 36: Income Tax Expense (Continued)

### 2 Amounts recognised in Other Comprehensive Income

		Amount ₹ in Crore
Particulars	Year Ended March 31, 2024	Year Ended March 31, 2023
Items that will not be reclassified to Profit or Loss		
Remeasurements of defined benefit liability (asset)	-	-
	-	-

#### 3 Reconciliation of effective tax rate

Amount ₹ in Crore

Particulars	Year Ended	Year Ended
	March 31, 2024	March 31, 2023
(Loss) / Profit Before Tax	(202.52)	232.57
Tax using the Company's statutory tax rate	(50.97)	58.53
Tax effect of		
Change recognised in deductible temporary differences	(4.03)	(3.64)
Expenses which are not deductible for determining taxable income	12.71	1.43
Previously unrecognised tax losses and unabsorbed depreciation utilised against taxable	-	(44.35)
income		
Deferred tax assets not recognized because realization is not probable	42.28	(11.97)
	-	=

The applicable statutory tax rate for the year ended March 31, 2024 is 25.168% (PY 25.168%). The Company has not recognised Deferred tax assets on unused tax losses and unused tax credits (refer note 37 (2)) as there is low probability of availing the same in future years against normal taxes.

### Note 37: Movement in deferred tax balances and Tax losses carried forward

### 1 Movement in deferred tax balances

Particulars	Net balance April 1, 2023	Recognised in Statement of Profit and Loss	Net balance March 31, 2024	Deferred tax asset March 31, 2024	Deferred tax liability March 31, 2024
Deferred tax asset					
Property, Plant and Equipment	(197.55)	(14.47)	(212.02)	-	(212.02)
Indexation benefit on land and shares	1.06	-	1.06	1.06	-
Employee benefits	0.72	0.62	1.34	1.34	-
Provision for Doubtful Debts / Advances	4.71	0.18	4.89	4.89	-
Unabsorbed Depreciation	179.52	13.39	192.91	192.91	-
Other provisions	12.59	0.28	12.87	12.87	-
Others (Related to EHFL Demerger)	(0.58)	-	(0.58)	-	(0.58)
Investments (Acquisition on account of EHFL)	0.03	-	0.03	0.03	-
Tax assets (Liabilities)	0.50	(0.00)	0.50	213.10	(212.60)
Net tax assets	0.50	(0.00)	0.50	213.10	(212.60)

Note 37: Movement in deferred tax balances and Tax losses carried forward (Continued)

Amount ₹ in Crore

Particulars	Net balance April 1, 2022	Recognised in Statement of Profit and Loss	Net balance March 31, 2023	Deferred tax asset March 31, 2023	Deferred tax liability March 31, 2023
Deferred tax asset					_
Property, Plant and Equipment	(170.53)	(27.02)	(197.55)	-	(197.55)
Indexation benefit on land and shares	1.06	-	1.06	1.06	-
Employee benefits	0.86	(0.14)	0.72	0.72	-
Provision for Doubtful Debts / Advances	4.48	0.23	4.71	4.71	-
Unabsorbed Depreciation	152.73	26.79	179.52	179.52	-
Other provisions	12.45	0.14	12.59	12.59	-
Others (Related to EHFL Demerger)	(0.58)	-	(0.58)	-	(0.58)
Investments (Acquisition on account of EHFL)	0.03	-	0.03	0.03	-
Tax assets (Liabilities)	0.50	(0.00)	0.50	198.63	(198.13)
Net tax assets	0.50	(0.00)	0.50	198.63	(198.13)

The Company offsets tax assets and liabilities if and only if it has a legally enforceable right to set off current tax assets and current tax liabilities and the deferred tax assets and deferred tax liabilities relate to income taxes levied by the same tax authority.

Significant Management judgment is required in determining provision for income tax, deferred income tax assets and liabilities and recoverability of deferred income tax assets. The recoverability of deferred income tax assets is based on estimates of taxable income in which the relevant entity operates and the period over which deferred income tax assets will be recovered.

Deferred tax assets are recognized for unused tax losses, unused tax credits and deductible temporary differences to the extent that it is probable that future taxable profits will be available against which they can be used. Details of unused tax losses is given in note 5 below.

As the Company does not have any intention to dispose off investments in subsidiaries and associates in the foreseeable future, deferred tax asset on indexation benefit in relation to such investments has not been recognised.

#### 2 Tax losses carried forward

Particulars	As at March 31, 2024	As at March 31, 2023
Expiry date		
3/31/2023	-	91.54
3/31/2024	110.09	110.09
3/31/2025	133.22	133.22
3/31/2026	119.43	119.43
3/31/2027	100.02	100.02
3/31/2028	103.87	103.87
3/31/2029	69.07	69.07
3/31/2032	79.40	-
	715.10	727.24
Unabsorbed Depreciation never expires	949.73	815.09

## Note 38 : Leases

## I. Right of use Assets- Cost, Accumulated Depreciation and Carrying Amount

Amount ₹ in Crore

Particulars	Land	Buildings	Total
Cost			
Balance as at April 1, 2022	31.07	67.39	98.46
Additions	50.86	-	50.86
Disposals	(8.00)	-	(8.00)
Balance as at March 31, 2023	73.93	67.39	141.32
Additions / Adjustments	-	-	-
Disposals	-	(1.81)	(1.81)
Balance as at March 31, 2024	73.93	65.58	139.51
Accumulated depreciation and impairment			
Balance upto April 1, 2022	9.89	30.32	40.21
Depreciation	3.83	11.43	15.26
Disposals	(8.00)	-	(8.00)
Balance upto March 31, 2023	5.72	41.75	47.47
Depreciation	4.19	11.43	15.62
Disposals / Adjustments	-	(1.80)	(1.80)
Balance upto March 31, 2024	9.91	51.38	61.29
Carrying amounts			
Balance as at March 31, 2023	68.21	25.64	93.85
Balance as at March 31, 2024	64.02	14.20	78.22

### 2. Breakdown of lease expenses

Amount ₹ in Crore

Particulars	Year Ended March 31, 2024	Year Ended March 31, 2023	
Short-term lease expense	1.72	1.04	
Total lease expense	1.72	1.04	

### 3. Cash outflow on leases

Particulars	Year Ended March 31, 2024	Year Ended March 31, 2023
Repayment of lease liabilities	16.08	14.26
Interest on lease liabilities	2.66	3.90
Short-term lease expense	1.72	1.04
Low value lease expense*	0.00	-
Total cash outflow on leases	20.46	19.20

<sup>\*</sup> Amount is less than ₹ 0.01 crore

## Note 38 : Leases (Continued)

4. Lease Liability - Maturity analysis (Undiscounted amounts)

A	=	:	O
Amount	<	ım	Crore

Particulars	Total	Less than 1 year	Between 1 and 2 years	2 and 5 years	Over 5 years	Weighted average effective interest rate %
As at March 31, 2024						
Lease liabilities						
Principal Repayment	23.59	16.29	7.30	_	-	7.98%
Interest Repayment	1.62	1.33	0.29	-	-	7.98%
	25.21	17.62	7.59	-	-	
As at March 31, 2023						
Lease liabilities						
Principal Repayment	39.67	16.08	15.47	8.12	-	7.98%
Interest Repayment	4.32	2.66	1.36	0.30	=	7.98%
	43.99	18.74	16.83	8.42		

## 5. Lease Liability- Maturity analysis (Discounted amounts)

Amount ₹ in Crore

Total	Less than 1 year	Between 1 and 2 years	2 and 5 years	Over 5 years	Weighted average effective interest rate %
23.59	16.29	7.30	-	-	7.98%
39.67	16.08	15.47	8.12	-	7.98%
	23.59	1 year 23.59 16.29	1 year 1 and 2 years  23.59 16.29 7.30	1 year 1 and 2 years  23.59 16.29 7.30 -	1 year 1 and 2 years  23.59 16.29 7.30

## 6. As a Lessor

Undiscounted lease payments to be received for operating leases

Particulars	Year Ended	Year Ended
	March 31, 2024	March 31, 2023
Year 1	33.26	33.76
More than 1 year and less than 5 years	59.25	53.46
Total	92.51	87.22

### Note 39: Employee Benefits

### 1 DEFINED CONTRIBUTION PLAN

#### Provident Fund:

The contributions to the Provident Fund and Family Pension Fund of certain employees are made to a Government administered Provident Fund and there are no further obligations beyond making such contribution.

#### 2 DEFINED BENEFIT PLAN

### Gratuity:

The Company participates in the Employees' Group Gratuity-cum-Life Assurance Scheme of ICICI Prudential Life Insurance Co. Ltd, HDFC Standard Life Insurance Co. Ltd. and SBI Life Insurance Co. Ltd, a funded defined benefit plan for qualifying employees. Gratuity is payable to all eligible employees on death or on separation / termination in terms of the provisions of the Payment of Gratuity (Amendment) Act, 1997, or as per the Company's scheme whichever is more beneficial to the employees.

The liability for the Defined Benefit Plan is provided on the basis of a valuation, using the Projected Unit Credit Method, as at the Balance Sheet date, carried out by an independent actuary.

#### **Provident Fund:**

The Company manages the Provident Fund plan through a Provident Fund Trust for a majority of its employees which is permitted under The Employees' Provident Fund and Miscellaneous Provisions Act, 1952. The plan envisages contribution by the employer and employees and guarantees interest at the rate notified by the Provident Fund authority. The contribution by employer and employee, together with interest, are payable at the time of separation from service or retirement, whichever is earlier.

The Company has an obligation to fund any shortfall on the yield of the trust's investments over the administered interest rates on an annual basis. These administered rates are determined annually predominantly considering the social rather than economic factors and the actual return earned by the Company has been higher in the past years. The actuary has provided a valuation for provident fund liabilities on the basis of guidance issued by Actuarial Society of India and based on the below provided assumptions there is no shortfall as at March 31, 2024.

Amount ₹ in Crore

Particulars	As at March 31, 2024	As at March 31, 2023
Plan assets at period end, at fair value	124.06	114.22
Provident Fund Corpus	116.29	107.88

Valuation assumptions under Deterministic Approach:

Weighted Average Yield 8.46% Guaranteed Rate of Interest 8.25%

#### Pension:

The Company has Pension plan for eligible employees. The liability for the Defined Benefit Plan is provided on the basis of a valuation, using the Projected Unit Credit Method, as at the Balance Sheet date, carried out by an independent actuary.

#### 3 Basis Used to Determine Expected Rate of Return on Assets:

The expected return on plan assets of 7.19% p.a. (previous year 7.35%) has been considered based on the current investment pattern in Government securities.

### 4 Amounts Recognised as Expense:

### i) Defined Contribution Plan

Employer's Contribution to Provident Fund amounting to ₹ 4.27 crore (previous year ₹ 4.16 crore) has been included in Note 31 Employee Benefits Expenses

#### ii) Defined Benefit Plan

Gratuity cost amounting to ₹ 2.97 crore (previous year ₹ 2.44 crore) has been included in Note 31 Employee Benefits Expenses.

Employer's Contribution to Provident Fund amounting to ₹ 1.99 crore (previous year ₹ 1.54 crore) has been included in Not 31 Employee Benefits Expenses.

Pension cost amounting to ₹ 0.02 crore (previous year ₹ 0.02 crore) has been included in Note 31 Employee Benefits Expenses.

## Note 39: Employee Benefits (Continued)

5 The amounts recognised in the Company's financial statements as at the year end are as under:

	Particulars	Grat	tuitv	Pen	Amount ₹ in Crore
			Year Ended Year Ended		Year Ended
		March 31, 2024	March 31, 2023	Year Ended March 31, 2024	March 31, 2023
1 (	Change in Present Value of Obligation	,	,	,	,
	Present value of the obligation at the beginning of	36.90	35.33	0.04	0.07
	the year				
(	Current Service Cost	1.44	1.43	-	-
	Interest Cost	2.71	2.14	-	-
(	Contribution by Plan Participants			-	-
	Actuarial (Gain) / Loss on Obligation due to	1.05	(0.66)	-	0.03
(	change in financial assumptions		` ′		
	Actuarial (Gain) / Loss on Obligation due to	(0.27)	1.81	-	-
(	experience adjustments				
	Actuarial (Gains)/Losses on Obligations - Due to	0.01	0.01	-	-
	Change in Demographic Assumptions				
I	Benefits Paid	(8.34)	(3.16)	(0.03)	(0.06)
I	Present value of the obligation at the end of	33.49	36.90	0.01	0.04
	the year				
2	Change in Plan Assets				
I	Fair value of Plan Assets at the beginning of the	16.19	18.68	-	-
	year				
	Expected return on Plan Assets	1.19	1.13	-	-
l	Return on Plan Assets, Excluding Interest Income	0.28	(0.46)	-	-
(	Contributions by the Employer	-	-	-	-
	Benefits Paid	(8.34)	(3.16)	-	-
	Fair value of Plan Assets at the end of the year	9.32	16.19		-
3	Amounts Recognised in the Balance Sheet :				
I	Present value of Obligation at the end of the year	33.49	36.90	0.01	0.04
	Fair value of Plan Assets at the end of the year	9.32	16.19	-	-
	Net Obligation at the end of the year	24.17	20.71	0.01	0.04
4	Amounts Recognised in the statement of Profit				
	and Loss :				
(	Current Service Cost	1.44	1.43	-	-
	Interest cost on Obligation	2.71	2.14	-	-
	Expected return on Plan Assets	(1.19)	(1.13)	-	-
	Net Cost Included in Personnel Expenses	2.96	2.44	-	-
	Amounts Recognised in Other Comprehensive Income (OCI):				
	Actuarial Loss on Obligation For the Year	0.79	1.16	_	-
	Return on Plan Assets, Excluding Interest Income	(0.28)	0.46	-	-
Ī	Net Expense For the Period Recognised in OCI	0.51	1.62	-	-

Note 39: Employee Benefits (Continued)

Amount ₹ in Crore

	Particulars	Gratuity		Pension	
		Year Ended	Year Ended	Year Ended	Year Ended
		March 31, 2024	March 31, 2023	March 31, 2024	March 31, 2023
6	Actual Return on Plan Assets	1.47	0.67	-	-
7	Estimated Contribution to be made in Next	3.74	3.88	-	-
	Financial Year				
8	Actuarial Assumptions				
	i) Discount Rate	7.19% P.A.	7.35% P.A.	7.19% P.A.	7.35% P.A.
	ii) Expected Rate of Return on Plan Assets	7.19% P.A.	7.35% P.A.	-	=
	iii) Salary Escalation Rate	7.00% P.A.	6.00% P.A.	-	-
	iv) Mortality	Indian Assured	Indian Assured	Indian Assured	Indian Assured
		Lives Mortality	Lives Mortality	Lives Mortality	Lives Mortality
		(2012-14) Urban	(2012-14) Urban	(2012-14) Urban	(2012-14) Urban

The estimates of future salary increases, considered in actuarial valuation, take account of inflation, seniority, promotion and other relevant factors, such as supply and demand in the employment market.

### 6 Sensitivity analysis

Reasonably possible changes at the reporting date to one of the relevant actuarial assumptions, holding other assumptions constant, would have affected the defined benefit obligation by the amounts shown below.

Amount ₹ in Crore

Particulars	Year Ended March 31, 2024		Year Ended March 31, 2023	
	Increase	Decrease	Increase	Decrease
Discount rate (1% movement)	(0.90)	0.98	(0.96)	1.04
Future salary growth (1% movement)	0.98	(0.92)	1.04	(0.98)
Rate of employee turnover (1% movement)	(0.01)	0.01	0.05	(0.05)

The sensitivity analysis above have been determined based on a method that extrapolates the impact on defined benefit obligation as a result of reasonable changes in key assumptions occurring at the end of the reporting year.

### 7 Expected future benefit payments of Gratuity

		Amount ₹ in Crore
	Year Ended	Year Ended
	March 31, 2024	March 31, 2023
1st following year	12.22	13.39
2 <sup>nd</sup> following year	3.55	3.92
3 <sup>rd</sup> following year	3.77	4.99
4 <sup>th</sup> following year	3.94	3.90
5 <sup>th</sup> following year	4.43	3.83
Sum of Years 6 to 10	9.93	11.77
Thereafter	5.37	5.39

### 8 Details of Plan Assets

	Year Ended	Year Ended	
	March 31, 2024	March 31, 2023	
ICICI Prudential Life Insurance	0.76	0.68	
HDFC Standard Life Insurance	6.97	6.27	
SBI Life Insurance	1.59	9.24	
	9.32	16.19	

### Note 40: Employee Stock Benefit Plans

### 1 Employee Stock Grant Scheme

- (a) The Company had set up the Employees Stock Grant Scheme 2011 (ESGS) pursuant to the approval by the Shareholders at their Meeting held on January 17, 2011.
- (b) The ESGS Scheme is effective from April 1, 2011, (the "Effective Date") and shall continue to be in force until (i) its termination by the Board or (ii) the date on which all of the shares to be vested under Employee Stock Grant Scheme 2011 have been vested in the Eligible Employees and all restrictions on such Stock Grants awarded under the terms of ESGS Scheme, if any, have lapsed, whichever is earlier
- (c) The Scheme applies to the Eligible Employees who are in whole time employment of the Company or its Subsidiary Companies. The entitlement of each employee would be decided by the Compensation Committee of the respective Company based on the employee's performance, level, grade, etc.
- (d) The total number of Stock Grants to be awarded under the ESGS Scheme are restricted to 25,00,000 (Twenty Five Lac) fully paid up equity shares of the Company. Not more than 5,00,000 (Five Lac) fully paid up equity shares or 1% of the issued equity share capital at the time of awarding the Stock Grant, whichever is lower, can be awarded to any one employee in any one year.
- (e) The Stock Grants shall vest in the Eligible Employees pursuant to the ESGS Scheme in the proportion of 1/3<sup>rd</sup> at the end of each year from the date on which the Stock Grants are awarded for a period of three consecutive years, or as may be determined by Compensation Committee, subject to the condition that the Eligible Employee continues to be in employment of the Company or the Subsidiary company as the case may be.
- (f) The Eligible Employee shall exercise her / his right to acquire the shares vested in her / him all at one time within 1 month from the date on which the shares vested in her / him or such other period as may be determined by the Compensation Committee.
- (g) The Exercise Price of the shares has been fixed at Re 1 per share. The fair value of the employee share options has been measured using the Black-Scholes Option Pricing Model and charged to the Statement of Profit and Loss. The value of the options is treated as a part of employee compensation in the financial statements and is amortised over the vesting period.

Following table lists the average inputs to the model used for the plan:

Particulars	Year Ended	Year Ended	Description of the Inputs used
	March 31, 2024	March 31, 2023	
Dividend yield %	0.00%	0.00%	Dividend yield of the options is based on recent dividend activity.
Expected volatility %	8.12%-11.8%	10%-13%	Expected volatility of the option is based on historical volatility, during a period equivalent to the option life, of the observed market prices of the Company's publicly traded equity shares.
Risk free Interest rate %	6.82% to 6.87%	5.9% to 6.8%	Risk-free interest rates are based on the government securities yield in effect at the time of the grant.
Expected life of share options	1 to 3 years	1 to 3 years	
Weighted Average Market price on	459.70	433.65	
date of granting the options (₹)			

(h) The Status of the above plan is as under:

Numbers of Options				
Particulars	Year Ended March 31, 2024	Year Ended March 31, 2023	Weighted average Exercise Price (₹)	Weighted average Share Price (₹)
Options Outstanding at the Beginning of the Year	109,430	108,069		_
Options Granted	81,306	70,305	-	
Options Vested	52,484	53,944	1.00	463.03
Options Exercised	52,484	53,944		403.03
Options Lapsed / Forfeited	16,290	16,290 15,000		
Total Options Outstanding at the end of the year	121,962	109,430		

<sup>(</sup>i) The weighted average exercise price of the options outstanding as on March 31, 2024 is ₹ 1 (previous year ₹ 1 per share) and the weighted average remaining contractual life of the options outstanding as on March 31, 2024 is 0.89 years (previous year 0.88 years)

# Note 41 : Related Party Information

a)		s of related parties and description of relationship
		s where control exists
1		j Agrovet Limited - Subsidiary Company
	1.1	Godvet Agrochem Limited
	1.2	Astec LifeSciences Limited (including its following subsidiaries)
	1.2.1	Behram Chemicals Private Limited
	1.2.2	Comercializadora Agricola Agroastrachem Cia Ltda
	1.3	Creamline Dairy Products Limited
	1.4	Godrej Tyson Foods Limited
	1.5	Godrej Cattle Genetics Private Limited (earlier known as Godrej Maxximilk Private Limited )
		Joint Venture
	1.6	ACI Godrej Agrovet Private Limited, Bangladesh
	1.7	Omnivore India Capital Trust
		Associates
	1.8	Al Rahba International Trading Limited Liability Company, United Arab Emirates (UAE)
2	Godre	Properties Limited - Subsidiary Company
	2.1	Oasis Landmarks LLP ( w.e.f. 1 March 2022)
	2.2	Godrej Garden City Properties Private Limited
	2.3	Prakritiplaza Facilities Management Private Limited
	2.4	Godrej Prakriti Facilities Private Limited
	2.5	Godrej Genesis Facilities Management Private Limited
	2.6	Godrej Hillside Properties Private Limited
	2.7	Godrej Highrises Properties Private Limited
	2.8	Citystar Infraprojects Limited
	2.9	Godrej Residency Private Limited
	2.10	Godrej Home Developers Private Limited
	2.11	Godrej Projects Development Limited
	2.12	Godrej Project Developers & Properties LLP
	2.13	Godrej Projects (Soma) LLP
	2.14	Godrej City Facilities Management LLP
	2.15	Godrej Buildwell Projects LLP (formerly known as Godrej Construction Projects LLP)
	2.16	Godrej Highrises Realty LLP
	2.17	Godrej Green Properties LLP
	2.18	Godrej Skyview LLP
	2.19	Godrej Athenmark LLP
	2.20	Ashank Realty Management LLP
	2.21	Godrej Olympia LLP
	2.22	Ashank Facility Management LLP
	2.23	Godrej Green Woods Private Limited
	2.24	Godrej Precast Construction Private Limited
	2.25	Godrej Properties Worldwide Inc., USA (Dissolved w.e.f February 01, 2024)
		• •
	2.25 2.26 2.27	Godrej Properties Worldwide Inc., USA (Dissolved w.e.f February 01, 2024)  Godrej Realty Private Limited  Godrej Florentine LLP

# Note 41: Related Party Information (Continued)

	,
2.28	Godrej Living Private Limited (w.e.f. Feb 1, 2022)
2.29	Ashank Land & Building Private Limited (w.e.f. May 19, 2022)
2.30	Godrej Reserve LLP (Subsidiary w.e.f October 01, 2022)
2.31	Dream World Landmarks LLP (classified as Joint Venture up to September 29, 2023)
2.32	Caroa Properties LLP (subsidiary w.e.f March 28, 2024)
2.33	Maan-Hinje Township Developers LLP (Subsidiary w.e.f. March 29, 2023)
2.34	Godrej Home Constructions Limited (classified as Joint Venture up to March 28, 2023) (Formerly known as Godrej Home Construction Private Limited)
2.35	Godrej Vestamark LLP (classified as Joint Venture up to June 22, 2023)
2.36	Godrej Skyline Developers Private Limited (classified as Joint Venture up to September 27, 2023)
2.37	Godrej Real Estate Distribution Company Private Limited (w.e.f. July 20,2023)
2.38	Wonder City Buildcon Limited (classified as Joint Venture up to March 28, 2023) (Formerly known as Wonder City Buildcon Private Limited)
2.39	Godrej Property Developers LLP (subsidiary w.e.f. February 07, 2024 to February 29, 2024)
Joint '	Venture
2.39	Godrej Redevelopers (Mumbai) Private Limited
2.40	Godrej Greenview Housing Private Limited
2.41	Wonder City Buildcon Private Limited (Joint venture upto w.e.f. March 28, 2023)
2.42	Godrej Home Constructions Private Limited (Joint venture upto w.e.f. March 28, 2023)
2.43	Wonder Projects Development Private Limited
2.44	Godrej Real View Developers Private Limited
2.45	Pearlite Real Properties Private Limited
2.46	Godrej Skyline Developers Private Limited
2.47	Godrej Green Homes Private Limited (Formerly Known as Godrej Green Homes Limited)
2.48	Yujya Developers Private Limited (Merged with Madhuvan Enterprises Private Limited) w.e.f. 27th March, 2023
2.49	Vivrut Developers Private Limited
2.50	Madhuvan Enterprises Private Limited
2.51	Mosiac Landmarks LLP
2.52	Dream World Landmarks LLP
2.53	Oxford Realty LLP
2.54	Godrej SSPDL Green Acres LLP
2.55	M S Ramaiah Ventures LLP
2.56	Godrej Amitis Developers LLP (formerly known as Amitis Developers LLP)
2.57	Godrej Property Developers LLP (Joint venture upto February 06, 2024)
2.58	A R Landcraft LLP
2.59	Prakhhyat Dwellings LLP
2.60	Godrej Highview LLP
2.61	Godrej Projects North Star LLP
2.62	Godrej Developers & Properties LLP
2.63	Godrej Reserve LLP (Joint venture upto September 30, 2022)
2.64	Godrej Irismark LLP
2.65	Roseberry Estate LLP
2.66	Suncity Infrastructures (Mumbai) LLP

# Note 41: Related Party Information (Continued)

	2.67	Maan-Hinje Township Developers LLP (Joint venture upto w.e.f. March 29, 2023)	
	2.68	Godrej Vestamark LLP	
	2.69	Manyata Industrial Parks LLP	
	2.70	Godrej Odyssey LLP	
	2.71	Universal Metro Properties LLP.	
	2.72	Embellish Houses LLP	
	2.73	Manjari Housing Projects LLP (Formerly Known as Godrej Avamark LLP)	
	2.74	Mahalunge Township Developers LLP (Formerly Known as Godrej Land Developers LLP)	
	2.75	Yerwada Developers Private Limited ( w. e. f. 31 January 2022)	
	2.76	Godrej Projects North LLP	
	2.77	Godrej Housing Projects LLP	
	2.78	Vagishwari Land Developers Private Limited	
	2.79	Godrej Macbricks Private Limited	
	2.80	Caroa Properties LLP (Joint venture upto March 27, 2024)	
	2.81	Munjal Hospitality Private Limited	
3	Godre	Capital Limited - Subsidiary Company	
	3.1	Godrej Finance Limited	
	3.2	Godrej Housing Finance Limited	
	3.3	Godrej Capital Limited Employee Stock Option Trust	
4	Godre	International Limited - Subsidiary Company	
5	Godre	International Trading & Investments Pte Limited - Subsidiary Company	
c	Godrej One Premises Management Private Limited - Subsidiary Company		
6			
7		Industries Limited Employee Stock Option Trust - Subsidiary Entity (dissolved on October 03, 2023)	
	Godre	Industries Limited Employee Stock Option Trust - Subsidiary Entity (dissolved on October 03, 2023)	
7	Godre	Industries Limited Employee Stock Option Trust - Subsidiary Entity (dissolved on October 03, 2023)  Associates	
7	Godre	Industries Limited Employee Stock Option Trust - Subsidiary Entity (dissolved on October 03, 2023)  Associates  Consumer Products Limited and its stepdown subsidiaries	
7	Godre 8.1	Industries Limited Employee Stock Option Trust - Subsidiary Entity (dissolved on October 03, 2023)  Associates  Consumer Products Limited and its stepdown subsidiaries  PT Godrej Consumer Products Indonesia (Earlier known as PT Megasari Makmur)	
7	Godre 8.1 8.2	Industries Limited Employee Stock Option Trust - Subsidiary Entity (dissolved on October 03, 2023)  Associates  Consumer Products Limited and its stepdown subsidiaries  PT Godrej Consumer Products Indonesia (Earlier known as PT Megasari Makmur)  Strength of Nature, LLC	
7	Godre 8.1 8.2 8.3	Industries Limited Employee Stock Option Trust - Subsidiary Entity (dissolved on October 03, 2023)  Associates  Consumer Products Limited and its stepdown subsidiaries  PT Godrej Consumer Products Indonesia (Earlier known as PT Megasari Makmur)  Strength of Nature, LLC  Subinite Pty Ltd	
7	Godre 8.1 8.2 8.3 8.4	Associates    Consumer Products Limited and its stepdown subsidiaries   PT Godrej Consumer Products Indonesia (Earlier known as PT Megasari Makmur)   Strength of Nature, LLC   Subinite Pty Ltd   Laboratoria Cuenca S.A.	
7	Godre 8.1 8.2 8.3 8.4 8.5	Industries Limited Employee Stock Option Trust - Subsidiary Entity (dissolved on October 03, 2023)  Associates  Consumer Products Limited and its stepdown subsidiaries  PT Godrej Consumer Products Indonesia (Earlier known as PT Megasari Makmur)  Strength of Nature, LLC  Subinite Pty Ltd  Laboratoria Cuenca S.A.  Godrej Consumer Products International FZCO	
7	Godre 8.1 8.2 8.3 8.4 8.5 8.6	Associates Consumer Products Limited and its stepdown subsidiaries PT Godrej Consumer Products Indonesia (Earlier known as PT Megasari Makmur) Strength of Nature, LLC Subinite Pty Ltd Laboratoria Cuenca S.A. Godrej Consumer Products International FZCO Godrej Nigeria Limited	
7	Godre 8.1 8.2 8.3 8.4 8.5 8.6 8.7	Associates Consumer Products Limited and its stepdown subsidiaries PT Godrej Consumer Products Indonesia (Earlier known as PT Megasari Makmur) Strength of Nature, LLC Subinite Pty Ltd Laboratoria Cuenca S.A. Godrej Consumer Products International FZCO Godrej Nigeria Limited Canon Chemicals Limited	
7	Godre 8.1 8.2 8.3 8.4 8.5 8.6 8.7	Associates  Consumer Products Limited and its stepdown subsidiaries  PT Godrej Consumer Products Indonesia (Earlier known as PT Megasari Makmur)  Strength of Nature, LLC  Subinite Pty Ltd  Laboratoria Cuenca S.A.  Godrej Consumer Products International FZCO  Godrej Nigeria Limited  Canon Chemicals Limited  Godrej Household Products Lanka (Private) Limited	
7	Godre 8.1 8.2 8.3 8.4 8.5 8.6 8.7 8.8 8.9 8.10 8.11	Industries Limited Employee Stock Option Trust - Subsidiary Entity (dissolved on October 03, 2023)  Associates  Consumer Products Limited and its stepdown subsidiaries  PT Godrej Consumer Products Indonesia (Earlier known as PT Megasari Makmur)  Strength of Nature, LLC  Subinite Pty Ltd  Laboratoria Cuenca S.A.  Godrej Consumer Products International FZCO  Godrej Nigeria Limited  Canon Chemicals Limited  Godrej Household Products Lanka (Private) Limited  COSMETICA NACIONAL S.A.  LORNA NIGERIA LIMITED  GODREJ GLOBAL MIDDLE EAST FZE	
7	Godre  8.1  8.2  8.3  8.4  8.5  8.6  8.7  8.8  8.9  8.10  8.11  Compa	Industries Limited Employee Stock Option Trust - Subsidiary Entity (dissolved on October 03, 2023)  Associates    Consumer Products Limited and its stepdown subsidiaries   PT Godrej Consumer Products Indonesia (Earlier known as PT Megasari Makmur)   Strength of Nature, LLC   Subinite Pty Ltd   Laboratoria Cuenca S.A.   Godrej Consumer Products International FZCO   Godrej Nigeria Limited   Canon Chemicals Limited   Godrej Household Products Lanka (Private) Limited   COSMETICA NACIONAL S.A.   LORNA NIGERIA LIMITED   GODREJ GLOBAL MIDDLE EAST FZE	
8	Godre  8.1 8.2 8.3 8.4 8.5 8.6 8.7 8.8 8.9 8.10 8.11 Compa	industries Limited Employee Stock Option Trust - Subsidiary Entity (dissolved on October 03, 2023)  Associates Consumer Products Limited and its stepdown subsidiaries PT Godrej Consumer Products Indonesia (Earlier known as PT Megasari Makmur) Strength of Nature, LLC Subinite Pty Ltd Laboratoria Cuenca S.A. Godrej Consumer Products International FZCO Godrej Nigeria Limited Canon Chemicals Limited Godrej Household Products Lanka (Private) Limited COSMETICA NACIONAL S.A. LORNA NIGERIA LIMITED GODREJ GLOBAL MIDDLE EAST FZE Anies under common ownership Godrej & Boyce Manufacturing Company Limited	
8	Godre 8.1 8.2 8.3 8.4 8.5 8.6 8.7 8.8 8.9 8.10 8.11 Compo	industries Limited Employee Stock Option Trust - Subsidiary Entity (dissolved on October 03, 2023)  Associates   Consumer Products Limited and its stepdown subsidiaries   PT Godrej Consumer Products Indonesia (Earlier known as PT Megasari Makmur)   Strength of Nature, LLC   Subinite Pty Ltd   Laboratoria Cuenca S.A.   Godrej Consumer Products International FZCO   Godrej Nigeria Limited   Canon Chemicals Limited   Godrej Household Products Lanka (Private) Limited   COSMETICA NACIONAL S.A.   LORNA NIGERIA LIMITED   GODREJ GLOBAL MIDDLE EAST FZE   Canies under common ownership   Godrej & Boyce Manufacturing Company Limited   Canagement Personnel	
8	Godre 8.1 8.2 8.3 8.4 8.5 8.6 8.7 8.8 8.9 8.10 8.11 Compa 9.1 Key M 10.1	i Industries Limited Employee Stock Option Trust - Subsidiary Entity (dissolved on October 03, 2023)  Associates  j Consumer Products Limited and its stepdown subsidiaries  PT Godrej Consumer Products Indonesia (Earlier known as PT Megasari Makmur)  Strength of Nature, LLC  Subinite Pty Ltd  Laboratoria Cuenca S.A.  Godrej Consumer Products International FZCO  Godrej Nigeria Limited  Canon Chemicals Limited  Godrej Household Products Lanka (Private) Limited  COSMETICA NACIONAL S.A.  LORNA NIGERIA LIMITED  GODREJ GLOBAL MIDDLE EAST FZE  anies under common ownership  Godrej & Boyce Manufacturing Company Limited  anagement Personnel  Mr. N. B. Godrej - Chairman & Managing Director	
8	Godre  8.1  8.2  8.3  8.4  8.5  8.6  8.7  8.8  8.9  8.10  8.11  Compa  9.1  Key M  10.1  10.2	i Industries Limited Employee Stock Option Trust - Subsidiary Entity (dissolved on October 03, 2023)  Associates  j Consumer Products Limited and its stepdown subsidiaries  PT Godrej Consumer Products Indonesia (Earlier known as PT Megasari Makmur)  Strength of Nature, LLC  Subinite Pty Ltd  Laboratoria Cuenca S.A.  Godrej Consumer Products International FZCO  Godrej Nigeria Limited  Canon Chemicals Limited  Godrej Household Products Lanka (Private) Limited  COSMETICA NACIONAL S.A.  LORNA NIGERIA LIMITED  GODREJ GLOBAL MIDDLE EAST FZE  anies under common ownership  Godrej & Boyce Manufacturing Company Limited  anagement Personnel  Mr. N. B. Godrej - Chairman & Managing Director  Ms. T. A. Dubash - Executive Director & Chief Brand Officer	
8	Godre  8.1  8.2  8.3  8.4  8.5  8.6  8.7  8.8  8.9  8.10  8.11  Composite of the composite	Industries Limited Employee Stock Option Trust - Subsidiary Entity (dissolved on October 03, 2023)  Associates    Consumer Products Limited and its stepdown subsidiaries  PT Godrej Consumer Products Indonesia (Earlier known as PT Megasari Makmur)  Strength of Nature, LLC  Subinite Pty Ltd  Laboratoria Cuenca S.A.  Godrej Consumer Products International FZCO  Godrej Nigeria Limited  Canon Chemicals Limited  Canon Chemicals Limited  COSMETICA NACIONAL S.A.  LORNA NIGERIA LIMITED  GODREJ GLOBAL MIDDLE EAST FZE  Senies under common ownership  Godrej & Boyce Manufacturing Company Limited  Banagement Personnel  Mr. N. B. Godrej - Chairman & Managing Director  Ms. T. A. Dubash - Executive Director & Chief Brand Officer  Mr. N. S. Nabar - Executive Director & President (Chemicals)	
8	Godre  8.1  8.2  8.3  8.4  8.5  8.6  8.7  8.8  8.9  8.10  8.11  Compa  9.1  Key M  10.1  10.2	i Industries Limited Employee Stock Option Trust - Subsidiary Entity (dissolved on October 03, 2023)  Associates  j Consumer Products Limited and its stepdown subsidiaries  PT Godrej Consumer Products Indonesia (Earlier known as PT Megasari Makmur)  Strength of Nature, LLC  Subinite Pty Ltd  Laboratoria Cuenca S.A.  Godrej Consumer Products International FZCO  Godrej Nigeria Limited  Canon Chemicals Limited  Godrej Household Products Lanka (Private) Limited  COSMETICA NACIONAL S.A.  LORNA NIGERIA LIMITED  GODREJ GLOBAL MIDDLE EAST FZE  anies under common ownership  Godrej & Boyce Manufacturing Company Limited  anagement Personnel  Mr. N. B. Godrej - Chairman & Managing Director  Ms. T. A. Dubash - Executive Director & Chief Brand Officer	

# Note 41: Related Party Information (Continued)

11	Non-Ex	recutive Directors
	11.1	Mr. J.N. Godrej (retired w.e.f. January 24, 2024)
	11.2	Mr. P. A. Godrej
	11.3	Mr. Ajay Kumar Vaghani
	11.4	Mr. Mathew Eipe
	11.5	Dr. Ganapati D. Yadav
	11.6	Ms. Monaz Noble
	11.7	Ms. Shweta Bhatia
	11.8	Mr. Sandeep Murthy
12		Relatives of Key Management Personnel
	12.1	Ms. N. A. Godrej - Sister of Ms. Tanya Dubash
	12.2	Ms. R. N. Godrej - Wife of Mr. N. B. Godrej
	12.3	Mr. B. N. Godrej - Son of Mr. N. B. Godrej
	12.4	Mr. S. N. Godrej - Son of Mr. N. B. Godrej
	12.5	Mr. H. N. Godrej - Son of Mr. N. B. Godrej
	12.6	Mr. A. D. Dubash - Husband of Ms. Tanya Dubash
	12.7	Master A. A. Dubash - Son of Ms. Tanya Dubash
	12.8	Master A. A. Dubash - Son of Ms. Tanya Dubash
	12.9	Ms. N. N. Nabar - Wife of Mr. N. S. Nabar
	12.10	Mr. P. A. Godrej - Brother of Ms. Tanya Dubash
13	Enterp	rises over which key management personnel exercise significant influence
	13.1	Anamudi Real Estates LLP
	13.2	Godrej Seeds & Genetics Limited
	13.3	Meghmani Organics Limited
14	Enterp	rises over which relative of key management
	person	nel exercise significant influence
	14.1	Shata Trading & Finance Private Limited
	14.2	Shilawati Trading & Finance Private Limited
	14.3	NG Family Trust
	14.4	PG Family Trust
	14.5	BNG Family Trust
	14.6	SNG Family Trust
	14.7	HNG Family Trust
	14.8	Godrej Fund Management and Investment Advisers Private Limited w.e.f. April 8, 2022
	14.9	Karukachal Developers Private Limited
	14.10	Eranthus Developers Private Limited
	14.11	Praviz Developers Private Limited
	14.12	Godrej Holdings Private Limited
	14.13	Ceres Developers Private Limited
	14.14	Transpolar Logistics (India) Private Limited
	14.15	Mindcrescent Wellness Ventures Private Limited
15		mployement Benefit Trust where reporting entity exercises significant influence
	15.1	Godrej Industries Employees Provident Fund
	15.2	Godrej Industries Ltd Group Gratuity Trust
	10.2	addict industries and aroup diatally riust

## Note 41: Related Party Information (Continued)

## b) Transactions with Related Parties

Nature of Transaction	Subsidiary Companies	Associate/ Joint Venture Companies	under common	Key Management Personnel	Relative of Key Management Personnel	Enterprises over which Key Mangement Personnel exercise significant influence	Enterprises over which Relative of Key Mangement Personnel exercise significant influence	Total
Sale of Goods *	7.49	102.65	-	=		50.45	-	160.59
Previous Year *	8.67	118.50	0.52		-	96.75	-	224.44
Purchase of goods	(0.03)	10.16	0.35	_		50.33	0.03	60.84
Previous Year	2.74	25.15	0.01	-	-	107.41	-	135.31
Purchase of Property, Plants & Equipments & Purchase of Investment Property	-	0.02	0.17	-	-	-	-	0.19
Previous Year	-	0.04	0.80	-	-	-	-	0.84
Commission / Royalty received	-	0.24	-	-	-	-	-	0.24
Previous Year	-	0.24	-	-	-	-	-	0.24
Licence fees / Service charges / Storage Income	11.41	14.15	0.03	-	-	-	0.42	26.01
Previous Year	13.95	15.49	-	-	-	-	0.32	29.76
Other Income *	2.30	1.57	0.00	-	-	0.00	0.02	3.89
Previous Year	1.45	1.00	0.00	-	-	0.00	0.02	2.47
Recovery of establishment & Other Expenses	27.33	30.95	-	-	-	0.01	0.45	58.74
Previous Year	27.94	28.15	-	-	-	-	0.29	56.38
Rent, Establishment & other expenses paid	11.61	14.72	5.52	-	1.07	-	2.60	35.52
Previous Year	11.19	13.50	5.17	-	-	6.98	4.25	41.09
Dividend income	118.48	121.41	-	-	-	-	-	239.89
Previous Year	117.82	-	-	-	-	-	-	117.82
Remuneration to Key Management Personal								
Short term employee benefit	-	-	-	25.67	-	-	-	25.67
Post employment benefit	-	-	-	0.97	-	-	-	0.97
Share based payment	-	-	-	0.49	-	-	-	0.49

Note 41: Related Party Information (Continued)

Amount ₹ in Crore

Nature of Transaction	Subsidiary Companies	Associate/ Joint Venture Companies	under common	Key Management Personnel	Relative of Key Management Personnel	Enterprises over which Key Mangement Personnel exercise significant influence	Enterprises over which Relative of Key Mangement Personnel exercise significant influence	Total
Short term employee benefit	-	-	-	31.04	-	-	-	31.04
Post employment benefit	-	-	-	0.87	-	-	-	0.87
Share based payment	-	-	-	0.80	-	-	=	0.80
Other Deposits refund	-	-	-	-	-	-	-	-
Previous Year	-	0.93	-	=	-	-	-	0.93
Other Deposits accepted	-	-	-	-	-	-	-	-
Previous Year	4.07	-	-	-	-	-	-	4.07
Purchase of Investments	902.26	-	-	-	-	-	-	902.26
Previous Year	685.00	-	-	-	-	-	-	685.00
Commission paid to Director	-	-	-	0.60	-	-	-	0.60
Previous Year	-	-	-	0.60	-	-	-	0.60
Directors Fees	-	-	-	0.86	-	-	-	0.86
Previous Year	-	-	-	0.78	-	-	-	0.78
Balance Outstanding								
Receivables *	2.26	22.16	0.14	-	-	-	0.04	24.60
Previous Year *	4.86	23.01	0.19	-	-	0.01	0.02	28.09
Payables	0.04	3.43	0.41	-	-	-	0.04	3.92
Previous Year	0.28	2.26	0.39	-	-	-	0.02	2.95
Deposit Payable	5.25	1.59	-	-	-	-	0.30	7.14
Previous Year	6.66	1.59	-	-	-	-	0.31	8.56
Deposit Paid	0.49	-	-	-	-	-	-	0.49
Previous Year	-	-	-	-	-	-	-	-
Advance Given	-	-	-	-	-	-	-	-
Previous Year	-	-	-	-	-	22.97	-	22.97
Guarantees outstanding	-	31.65	-	-	-	-	-	31.65
Previous Year	-	31.65	-	-	-	-	-	31.65

<sup>\*</sup> Amount less than ₹0.01 crores

All related party transactions entered during the year were in ordinary course of the business and are on arm's length basis.

## Note 41: Related Party Information (Continued)

## c) Significant Related Party Disclosure

			Amount & in Crore
Nature of Transaction	Company Name	Year Ended	Year Ended
		March 31, 2024	March 31, 2023
Sale of Goods	Godrej Consumer Products Limited	67.78	85.33
Sale of Goods	Godrej Seeds & Genetics Limited	50.45	96.68
Purchase of Goods	Godrej Consumer Products Limited	10.16	25.15
Purchase of Goods	Godrej Seeds & Genetics Limited	50.32	107.41
Commission / Royalty received	Godrej Consumer Products Limited	0.24	0.24
Licence fees / Service charges / Storage Income	Godrej Consumer Products Limited	14.15	15.49
Licence fees / Service charges / Storage Income	Godrej Projects Development Limited	3.99	4.01
Licence fees / Service charges / Storage Income	Godrej Properties Limited	5.06	5.50
Recovery of establishment & other Expenses	Godrej Consumer Products Limited	30.54	28.11
Recovery of establishment & other Expenses	Godrej Agrovet Limited	5.59	9.91
Recovery of establishment & other Expenses	Godrej Properties Limited	18.01	14.40
Rent, Establishment & other expenses paid	Godrej Consumer Products Limited	14.72	13.50
Rent, Establishment & other expenses paid	Godrej One Premises Management Limited	10.61	10.34
Rent, Establishment & other expenses paid	Godrej & Boyce Manufacturing Company Limited	5.52	5.17
Other Income	Godrej Agrovet Limited	0.89	0.59
Other Income	Godrej Consumer Products Limited	1.57	1.00
Other Income	Godrej Finance Limited	0.49	0.23
Dividend income	Godrej Agrovet Limited	118.48	117.82
Dividend income	Godrej Consumer Products Limited	121.40	-
Purchase of Investments	Godrej Capital Limited	902.26	685.00
Other Deposits accepted	Godrej Properties Limited	-	1.79
Other Deposits accepted	Godrej Projects Development Ltd	-	1.98
	·		

### Note 42: Fair Value Measurement

Refer Note 2 sub note 2.8 to 2.9 for accounting policy on Financial Instruments.

The fair values of the financial assets and liabilities are included at the amount at which the instrument could be exchanged in a current transaction between willing parties, other than in a forced or liquidation sale.

### 1 Accounting classification and fair values

Carrying amounts and fair values of financial assets and financial liabilities, including their levels in the fair value hierarchy, are as follows.

As at March 31, 2024		Carryin	g amount			Fair v	/alue	
	FVTPL	FVTOCI	Amortised Cost	Total	Level 1	Level 2	Level 3	Total
Financial assets								
Non-Current								
Investments								
Other Investments*	17.28	-	-	17.28	13.97	-	3.31	17.28
Loans								
Loans to Employees	-	-	0.76	0.76	-	-	-	-
Other financial assets	-	-	6.32	6.32	-	-	-	-
Current								
Current investments	1,245.25	-	-	1,245.25	1,245.25	-	-	1,245.25
Trade receivables	-	-	351.36	351.36	-	-	-	-
Cash and cash equivalents	-	-	40.58	40.58	-	-	-	-
Other bank balances	-	-	0.68	0.68	=	-	-	-
Loans	-	-	-	-	-	-	-	-
Others	-	-	0.25	0.25	-	-	-	-
Other Current Financial Assets	-	-	20.17	20.17	-	-	-	-
	1,262.53	-	420.12	1,682.65	1,259.22	-	3.31	1,262.53
Financial liabilities								
Non-Current								
Borrowings - Non Convertible Debentures	-	-	3,444.87	3,444.87	-	3,440.80	-	3,440.80
Borrowings - Term Loans from Banks	-	-	-	-	-	-	-	-
Lease Liabilities	-	-	7.30	7.30	-	-	-	-
Current								
Borrowings	-	-	5,082.58	5,082.58	-	749.93	-	749.93
Lease Liabilities	-	-	16.29	16.29	-	-	-	-
Trade and other payables	-	-	549.08	549.08	-	-	-	-
Derivative liabilities	0.19	-	-	0.19	-	0.19	-	0.19
Other financial liabilities	-	-		191.10	-	-	-	-
	0.19		9,291.22	9,291.41	-	4,190.92	-	4,190.92

Note 42 : Fair Value Measurement (continued)

Amount ₹ in Crore

As at March 31, 2023		Carryin	g amount			Fair v	alue -	
	FVTPL	FVTOCI	Amortised Cost	Total	Level 1	Level 2	Level 3	Total
Financial assets							,	
Non-Current								
Investments								
Other Investments*	21.86	-	-	21.86	13.15	-	8.71	21.86
Loans								
Loans to Employees	-	-	0.90	0.90	-	-	-	-
Other financial assets	-	-	5.93	5.93	-	-	-	-
Current								-
Current investments	823.04	-	=	823.04	823.04	-	-	823.04
Trade receivables	-	-	440.98	440.98	-	-	-	-
Cash and cash equivalents	-	-	44.15	44.15	-	-	-	-
Other bank balances	-	-	0.78	0.78	=	-	-	-
Loans								
Others	-	-	0.28	0.28	-	-	=	-
Other Current Financial Assets	-	-	18.58	18.58	=		=	-
	844.90	-	511.60	1,356.50	836.19	-	8.71	844.90
Financial liabilities								
Non-Current								
Borrowings - Non Convertible Debentures	-	-	2,792.75	2,792.75	-	2,746.78	-	2,746.78
Borrowings - Term Loans from Banks	-	-	153.85	153.85	-	-	-	-
Lease Liabilities	-	-	23.59	23.59	-	-	-	-
Current				-	-	-	-	-
Borrowings	-	-	3,930.38	3,930.38	-	748.25	-	748.25
Lease Liabilities	-	-	16.08	16.08	-	-	-	-
Trade and other payables	-	-	775.71	775.71	-	-	-	-
Derivative liabilities	0.18	-	-	0.18	-	0.18	-	0.18
Other financial liabilities	-	-	248.26	248.26	-	-	-	-
	0.18	-	7,940.62	7,940.80	-	3,495.21	-	3,495.21

<sup>\*</sup> The fair value in respect of the unquoted equity investments cannot be reliably estimated. The Company has currently measured them at net book value as per the latest audited financial statements available.

The Fair value of cash and cash equivalents, other bank balances, trade receivables, trade payables approximated their carrying value largely due to short term maturities of these instruments.

Financial instruments with fixed and variable interest rates are evaluated by the Company based on parameters such as interest rates and individual credit worthiness of the counterparty. Based on this evaluation, allowances are taken to account for expected losses of these receivables. Accordingly, fair value of such instruments is not materially different from their carrying amounts.

#### 2 Measurement of fair values

The Company uses the following hierarchy for determining and disclosing the fair value of financial instruments by valuation technique:

Level 1: quoted (unadjusted) prices in active markets for identical assets or liabilities.

Level 2: other techniques for which all inputs which have a significant effect on the recorded fair value are observable, either directly or indirectly

### Note 42: Fair Value Measurement (continued)

Level 3: techniques which use inputs that have a significant effect on the recorded fair value that are not based on observable market data.

- a. The fair values of investments in mutual fund units is based on the net asset value ('NAV') as stated by the issuers of these mutual fund units in the published statements as at Balance Sheet date. NAV represents the price at which the issuer will issue further units of mutual fund and the price at which issuers will redeem such units from the investors.
- b. The Company uses the Discounted Cash Flow valuation technique (in relation to financial assets measured at amortised cost and fair value through profit or loss) which involves determination of present value of expected receipt/ payment discounted using appropriate discounting rates. The fair value so determined for financial asset measured at fair value through profit and loss are classified as Level 2.
- c. The Company uses the discounted cash flow valuation technique (in relation to financial liabilities measured at amortised cost) which involves determination of the present value of expected payments, discounted using bank rate. The fair value of non-convertible debentures is valued using FIMMDA guidelines.

The following tables show the valuation techniques used in measuring Level 2 and Level 3 fair values, as well as the significant unobservable inputs used.

Туре	Valuation technique
Forward contracts	The fair value is determined using forward exchange rates at the reporting date.

### Note 43: Financial Risk Management

#### 1 Financial Risk Management objectives and policies

The Company's business activities are exposed to a variety of financial risks, namely Credit risk, Liquidity risk, Currency risk, Interest risks and Commodity price risk. The Company's Senior Management has the overall responsibility for establishing and governing the Company's risk management framework. The Company has constituted a Risk Management Committee, which is responsible for developing and monitoring the Company's risk management policies. The committee reports regularly to the Board of Directors on its activities.

The Company's risk management policies are established to identify and analyse the risks faced by the Company, to set appropriate risk limits and controls and to monitor risks and adherence to limits. Risk management policies and systems are reviewed regularly to reflect changes in market conditions and the Company's activities.

The audit committee oversees how Management monitors compliance with the Company's risk management policies and procedures, and reviews the adequacy of the risk management framework in relation to the risks faced by the Company. The audit committee is assisted in its oversight role by internal audit. Internal audit undertakes both regular and adhoc reviews of risk management controls and procedures, the results of which are reported to the audit committee.

#### 2 Credit risk

Credit risk is the risk of financial loss to the Company if a customer or counterparty to a financial instrument fails to meet its contractual obligations, and arises principally from the Company's receivables from customers and loans and advances and Bank balances and derivative transactions.

The carrying amount of following financial assets represents the maximum credit exposure:

### Trade receivables and loans and advances

The Company's exposure to credit risk is influenced mainly by the individual characteristics of each customer and the geography in which it operates. Credit risk is managed through credit approvals, establishing credit limits and continuously monitoring the creditworthiness of customers to which the Company grants credit terms in the normal course of business.

The Company has a policy under which each new customer is analysed individually for creditworthiness before offering credit period and delivery terms and conditions. The Company's export sales are backed by letters of credit and insured through Export Credit Guarantee Corporation. The Company bifurcates the Domestic Customers into Large Corporates, Distributors and others for Credit monitoring.

The Company maintains adequate security deposits for sales made to its distributors. For other trade receivables, the Company individually monitors the sanctioned credit limits as against the outstanding balances. Accordingly, the Company makes specific loss allowance against such trade receivables wherever required and monitors the same at periodic intervals.

The Company monitors individual loans and advances given and makes any specific loss allowance wherever required.

Based on prior experience and an assessment of the current economic environment, Management believes there is no credit risk provision required. Also Company does not have any significant concentration of credit risk.

### Note 43: Financial Risk Management (continued)

The ageing analysis of trade receivables is disclosed in Note 11

The movement in Loss Allowance is as follows:

Amount ₹ in Crore

Particulars	Year Ended March 31, 2024	Year Ended March 31, 2023
Opening Loss Allowance	3.33	2.98
Loss Allowance recognised	0.76	0.45
Amounts written off	(0.66)	(0.10)
Closing Loss Allowance	3.43	3.33

#### Bank Balances and derivative transactions

Bank Accounts / derivative transactions are maintained / carried out with Banks having high credit ratings.

### 3 Liquidity risk

Liquidity risk is the risk that the Company will encounter difficulty in meeting the obligations associated with its financial liabilities that are settled by delivering cash or another financial asset. The Company's approach to managing liquidity is to ensure, as far as possible, that it will have sufficient liquidity to meet its liabilities when they are due, under both normal and stressed conditions, without incurring unacceptable losses or risking damage to the Company's reputation.

Management monitors rolling forecasts of the Company's liquidity position on the basis of expected cash flows. This monitoring includes financial ratios and takes into account the accessibility of cash and cash equivalents.

The Company has access to funds from debt markets through loan from banks, commercial papers, fixed deposits from public and other Debt instruments. The Company invests its surplus funds in bank fixed deposits and debt based mutual funds.

### Maturity profile of financial liabilities

The following are the remaining contractual maturities of financial liabilities as at Balance Sheet Dates:

Amount ₹ in Crore

As at March 31, 2024	Carrying	Contractual cash flows					
	amount	Total	Less than 6	6-12 months	1-2 years	2-5 years	More than 5
			months				years
Non-derivative financial liabilities							
Non Current Borrowings	3,444.87	4,281.41	151.51	78.96	1,316.66	2,734.29	-
Non Current Lease Liabilities	7.30	7.59	-	-	7.59	-	-
Current Borrowings	5,082.58	5,155.68	5,076.07	79.61	=	-	-
Current Lease Liabilities	16.29	17.62	8.81	8.81	-	-	-
Trade and other payables	549.08	549.08	549.08	-	=	-	-
Other financial liabilities	191.29	191.29	191.29	-	-	-	-

As at March 31, 2023	Carrying			Contractual	cash flows		
	amount	Total	Less than 6 months	6-12 months	1-2 years	2-5 years	More than 5 years
Non-derivative financial liabilities							
Non Current Borrowings	2,946.60	3,680.61	115.63	100.91	1,090.92	1,566.30	806.85
Non Current Lease Liabilities	23.59	25.25	-	=	16.83	8.42	-
Current Borrowings	3,930.38	4,010.20	3,930.70	79.50	=	-	-
Current Lease Liabilities	16.08	18.74	9.37	9.37	=	-	-
Trade and other payables	775.71	775.71	775.71	-	=	-	-
Other financial liabilities	248.44	248.44	248.44	=	=	-	-

### Note 43: Financial Risk Management (continued)

#### 4 Market risk

Market risk is the risk that changes in market prices – such as foreign exchange rates, interest rates – will affect the Company's income or the value of its holdings of financial instruments. Market risk is attributable to all market risk sensitive financial instruments including foreign currency receivables and payables and long term debt. The Company's exposure to market risk primarily related to foreign exchange rate risk, interest rate risk and the market value of investments. The objective of market risk management is to manage and control market risk exposures within acceptable parameters, while optimising the return.

### 4(i) Currency risk

The Company is exposed to currency risk on account of its Receivables for Exports and Payables for Imports in foreign currency. The functional currency of the Company is Indian Rupee. The Company manages currency exposures within prescribed limits, through use of forward exchange contracts. Foreign exchange transactions are covered with strict limits placed on the amount of uncovered exposure, if any, at any point in time.

Exposure to currency risk (Exposure in different currencies converted to functional currency)

Amount ₹ in Crore

As at March 31, 2024	USD	EURO	GBP
Financial assets			
Current			
Trade Receivables	117.05	4.16	=
Less : Forward Contracts for Trade Receivables	(37.53)	=	-
	79.52	4.16	-
Financial liabilities			
Current			
Trade and other payables	61.75	0.01	0.00
Less: Forward contracts for Trade Payables	-	=	-
·	61.75	0.01	0.00

As at March 31, 2023	USD	EURO
Financial assets		
Current		
Trade Receivables	177.39	4.98
Less : Forward Contracts for Trade Receivables	(10.27)	-
	167.12	4.98
Financial liabilities		
Current		
Trade and other Payables	272.35	0.21
Less: Forward contracts for Trade Payables	(72.76)	-
	199.59	0.21

The following significant exchange rates have been applied as at the Balance Sheet dates:

INR	Year-end	spot rate
	As at March 31, 2024	As at March 31, 2023
USD 1	83.41	82.18
EUR 1	90.12	89.37
GBP 1	105.41	-

### Sensitivity analysis

A reasonably possible strengthening / (weakening) of the Indian Rupee against the foreign currencies at March 31 would have affected the measurement of financial instruments denominated in foreign currencies and affected equity and profit or loss by the amounts shown below. This analysis assumes that all other variables, in particular interest rates, remain constant and ignores any impact of forecast sales and purchases.

### Note 43: Financial Risk Management (continued)

Amount ₹ in Crore

Particulars	As at March	n 31, 2024	As at March 31, 2023		
	Profit or (loss	) and Equity	Profit or (loss) and Equity		
	Strengthening	Weakening	Strengthening	Weakening	
USD - 1% Movement	(0.18)	0.18	-	-	
USD - 3% Movement	-	-	0.97	(0.97)	
EUR - 4% Movement	-	-	(0.19)	0.19	
EUR - 1% Movement	(0.04)	0.04	-	-	
GBP - 2% Movement	0.00	(0.00)	-	-	
	(0.22)	0.22	0.78	(0.78)	

#### 4(ii) Interest rate risk

Interest rate risk is the risk that the fair value or future cash flows of a financial instrument will fluctuate because of changes in market interest rates. Interest rate risk can be either fair value interest rate risk or cash flow interest rate risk. Fair value interest rate risk is the risk of changes in fair values of fixed interest bearing investments because of fluctuations in the interest rates. Cash flow interest rate risk is the risk that the future cash flows of floating interest bearing investments will fluctuate because of fluctuations in the interest rates.

The Management is responsible for the monitoring of the Company's interest rate position. Various variables are considered by the Management in structuring the Company's borrowings to achieve a reasonable, competitive, cost of funding.

#### Exposure to interest rate risk

Company's interest rate risk arises from borrowings. The interest rate profile of the Company's interest-bearing financial instruments as reported to the Management of the Company is as follows:

Amount ₹ in Crore

Particulars	As at	As at
	March 31, 2024	March 31, 2023
Fixed rate borrowings	8,323.60	6,569.28
Variable rate borrowings	203.85	307.70
	8,527.45	6,876.98

### Fair value sensitivity analysis for fixed-rate instruments

The Company does not account for any fixed-rate financial assets or financial liabilities at fair value through profit or loss. Therefore, a change in interest rates at the reporting date would not affect profit or loss.

#### Cash flow sensitivity analysis for variable-rate instruments

A reasonably possible change of 100 basis points in interest rate would have resulted in variation in the interest expense for the Company by the amounts indicated in the table below. This analysis assumes that all other variables, in particular foreign currency exchange rates, remain constant. This calculation also assumes that the change occurs at the balance sheet date and has been calculated based on risk exposures outstanding as at that date. The year end balances are not necessarily representative of the average debt outstanding during the period.

Particulars	Profit or (lo	ss) and Equity
	100 bp increase	100 bp decrease
As at March 31, 2024		
Variable-rate instruments	(2.04	) 2.04
Interest rate swaps		
Cash flow sensitivity (net)	(2.04	) 2.04
As at March 31, 2023		
Variable-rate instruments	(3.08	) 3.08
Interest rate swaps		
Cash flow sensitivity (net)	(3.08	) 3.08

### Note 43: Financial Risk Management (continued)

### 4(iii) Commodity Price risk

The Company is exposed to commodity risks mainly due to price volatility in Palm oil derivatives and Rapeseed Oil. We enter into fixed price contracts with suppliers and in certain cases, enter into back to back sale contract with customers. We periodically review the open exposure of Raw material regularly.

### **Forward Contracts**

The Company uses forward exchange contracts to hedge its foreign exchange exposure relating to the underlying transactions and firm commitment in accordance with its forex policy as determined by its Forex Committee. The Company does not use foreign exchange forward contracts for trading or speculation purposes.

### Forward Contracts outstanding:

USD in Crore

Particulars	As at	As at
	March 31, 2024	March 31, 2023
Forward Contract to Purchase (USD)	-	0.89
[NIL contracts (previous year 17 contracts)]		
Forward Contract to Sell (USD)	0.45	0.13
[10 contracts (previous year 5 contracts)]		

### Note 44: Capital Management

For the purpose of the Company's capital management, capital includes issued capital and other equity reserves. The primary objective of the Company's Capital Management is to maximise shareholders value. The Company manages its capital structure and makes adjustments in the light of changes in economic environment and the requirements of the financial covenants.

The Company monitors capital using Adjusted net debt to equity ratio. For this purpose, adjusted net debt is defined as total debt less cash and bank balances and current investments.

Particulars	As at March 31, 2024	As at March 31, 2023
Non-Current Borrowings	3,444.87	2,946.60
Current Borrowings	5,082.58	3,930.38
Gross Debt	8,527.45	6,876.98
Less : Cash and Cash Equivalents	(40.58)	(44.15)
Less : Other Bank Balances	(0.68)	(0.78)
Less : Current Investments	(1,245.25)	(823.04)
Adjusted Net debt	7,240.94	6,009.01
Total Equity	1,516.11	1,716.39
Adjusted Net Debt to Equity ratio	4.78	3.50

### Note 45: Master netting or similar agreements

The following table presents the recognised financial instruments that are offset, or subject to enforceable master netting arrangements and other similar agreements but not offset, as at Balance Sheet Dates:

Amount ₹ in Crore

As at March 31, 2024	Effects of o	Effects of offsetting on the balance sheet			Related amounts not offset			
	<b>Gross Amounts</b>	Gross amounts set off in the balance sheet	Net amounts presented in the balance sheet	Amounts subject to master netting arrangements	Financial instrument collateral	Net amount		
Financial liabilities								
Current								
Derivative liabilities	0.19	-	0.19	-		- 0.19		
Total	0.19	-	0.19	-		- 0.19		

Amount ₹ in Crore

As at March 31, 2023	Effects of o	Effects of offsetting on the balance sheet			Related amounts not offset			
	<b>Gross Amounts</b>	Gross amounts set off in the balance sheet	Net amounts presented in the balance sheet	Amounts subject to master netting arrangements	Financial instrument collateral	Net amount		
Financial liabilities	'							
Current								
Derivative liabilities	0.18	-	0.18	-		- 0.18		
Total	0.18	-	0.18	-		- 0.18		

### Offsetting arrangements

### **Derivatives**

The Company enters into derivative contracts for hedging foreign exchange exposures. In general, under such agreements, the amounts owed by each counterparty on a single day in respect of all the transactions outstanding in the same currency are aggregated into a single net amount that is payable by one party to the other.

### Note 46: Closure of Veg Oils Division

The Board evaluated the operations of Veg-oils Division (Company's Factory situated at Wadala, Mumbai, Maharashtra) and in the best interest of the Company and its stakeholders, the operations of the Veg-oils Division have been closed during the year. The impact of the closure on the financial statements is not material.

Note 47: Ratios

#### Ratio analysis and it elements

Particulars	As at March 31, 2024	As at March 31, 2023	Change %	Reason for more than 25% change
Debt Equity Ratio (based on net debt)	4.78	3.50	36%	There has been an increase in Borrowings during the year for furtherance of business.
Debt Equity Ratio (based on gross debt)	5.62	4.01	40%	There has been an increase in Borrowings during the year for furtherance of business.
Debt Service Coverage Ratio (DSCR)	0.77	1.23	-38%	Operating margin of Chemical division has reduced significantly due to unfavourable market conditions.
Interest Service Coverage Ratio (ISCR)	0.79	1.69	-53%	Operating margin of Chemical division has reduced significantly due to unfavourable market conditions.
Current Ratio	0.38	0.40	-5%	
Long Term Debt to Working Capital	-0.94	-0.98	-3%	

# Note 47: Ratios (Continued)

Ratio analysis and it elements

Particulars	As at March 31, 2024	As at March 31, 2023	Change %	Reason for more than 25% change
Bad Debts to Account Receivable Ratio	0.00	0.00	-	
Current Liability Ratio	0.63	0.63	0%	
Total Debts to Total Assets	0.79	0.71	11%	
Debtors Turnover (Annualised)	7.62	10.67	-29%	Revenue from operations of Chemical division has reduced due to reduction in commodity prices.
Inventory Turnover (Annualised)	3.73	5.09	-27%	Revenue from operations of Chemical division has reduced due to reduction in commodity prices.
Operating Margin (%)	12.33%	16.05%	-23%	
Return on Equity Ratio	-12.53%	14.54%	-186%	Operating margin of Chemical division has reduced significantly due to unfavourable market conditions.
Trade Payable turnover Ratio	2.91	3.92	-26%	Reduction in Trade payables during the year on account of reduction in commodity prices.
Net Capital Turnover Ratio*	-	-		
Net Profit Margin (%)	-6.71%	5.18%	-230%	Operating margin of Chemical division has reduced significantly due to unfavourable market conditions.
Return on capital employed	3.80%	8.32%	-54%	Operating margin of Chemical division has reduced significantly due to unfavourable market conditions.
Return on investment:				
Fixed Deposits with Banks	1.40%	1.78%	-21%	
Mutual Funds	6.94%	5.49%	26%	Higher returns as compared to previous year on account of increase in interest rates.
Investments other than specified above	3.90%	2.24%	74%	During the year the Company has received higher dividend from strategic investments.
Adjusted EBIDTA (%)	12.33%	16.05%	-23%	

### Formulae used for Calculation of Key Ratios and Financial indicators:

Debt Equity Ratio (Gross) = Total Debt /Equity

(Net) Debt - Equity Ratio = DEBT [Borrowings (excluding Lease Liabilities accounted as per Ind AS 116) - Cash and Bank Balance (includes FD) - Liquid Investments] / Equity

Debt Service Coverage Ratio = EBIDA / [Interest Expense + Repayment of Long Term Borrowings during the period (netted off to the extent of Long term Loans availed during the same period for the repayments)]

Interest Service Coverage Ratio = EBIDA / Interest Expense

EBIDA = Net Profit/(Loss) After Tax + Interest Expense + Depreciation and Amortisation Expenses+Loss/(Profit) (net) on sale of Property, Plant and Equipment

Current Ratio = Current Assets/Current Liabilities

Long term Debt to Working Capital = Non Current Borrowing / (Current assets-Current Liabilities)

Bad Debts to Accounts Receivable Ratio = Bad Debts/Accounts Receivable

Current Liability Ratio = Current Liabilities /Total Liabilities

Total Debt to Total Assets = (Non Current Borrowing+Current Borrowing)/Total Assets

Debtors Turnover = Revenue from Operations / Average Trade Receivable

Inventory Turnover = (Cost of Materials Consumed + Purchases of Stock in Trade + Changes in Inventories of Finished Goods, Stock in Trade and Work in Progress) / Average Inventory

### Note 47: Ratios (continued)

Operating profit ratio = (Earnings before exceptional item, interest, taxes, depreciation, amortization expenses less Other Income)/ Revenue from operations

Net Profit Margin = Profit/(Loss) for the period/ Revenue from Operations

Return on Equity Ratio= Net Profits after taxes /Average Shareholder's Equity

Trade payables turnover ratio = Net Credit Purchases / Average Trade Payables

Net capital turnover ratio = Net Sales/Working Capital

Return on capital employed (ROCE) = Earning before interest and taxes/Capital Employed

Capital Employed = Tangible Net worth +Total Debt+Deferred Tax Liabilities

Return on investment= Income generated from invested funds/ Average value of investments

\* as working capital is negative Net Capital Turnover ratio has not been provided.

#### Note 48: Utilisation of Borrowed Funds and Share Premium

- a) To the best of our knowledge and belief, other than the details mentioned below, the Company has not advanced or loaned or invested (either from borrowed funds or share premium or any other sources or kind of funds) to or in any other person(s) or entity(ies), including foreign entities ("Intermediaries"), with the understanding, whether recorded in writing or otherwise, that the Intermediary shall, directly or indirectly lend or invest in other persons or entities identified in any manner whatsoever by or on behalf of the Company ("Ultimate Beneficiaries") or provide any guarantee, security or the like on behalf of the Ultimate Beneficiaries.
- b) To the best of our knowledge and belief, no funds have been received by the Company from any person(s) or entity(ies), including foreign entities ("Funding Parties"), with the understanding, whether recorded in writing or otherwise, that the Company shall, directly or indirectly, lend or invest in other persons or entities identified in any manner whatsoever by or on behalf of the Funding Party ("Ultimate Beneficiaries") or provide any guarantee, security or the like to or on behalf of the Ultimate Beneficiaries.

Details of investments made by the Company in an intermediary during the year:

Amount ₹ in Crore

Investee Company	Relationship with the Company	Nature of Investment	Date	Amount Invested
Godrej Capital Limited	Subsidiary	Equity	2 <sup>nd</sup> June, 2023	332.56
(CIN: U67100MH2019PLC330262)				
Godrej Capital Limited	Subsidiary	Equity	21st September	284.97
			2023	
(CIN: U67100MH2019PLC330262)				
Godrej Capital Limited	Subsidiary	Equity	29 <sup>th</sup> February	284.73
			2024	
(CIN: U67100MH2019PLC330262)				

Details of investments made by Godrej Capital Limited (subsidiary of Godrej Industries Limited), as intermediary, in the equity share capital of Godrej Housing Finance Limited and Godrej Finance Limited during the year (Ultimate Bneneficiaries):

Investee Company	Relationship with the Company	Nature of Investment	Date	Amount Invested
Godrej Housing Finance Limited	Subsidiary	Equity	June 19, 2023	148.40
(CIN: U65100MH2018PLC315359)				
Godrej Finance Limited	Subsidiary	Equity	June 5, 2023	200.00
(CIN: U67120MH1992PLC065457)				
Godrej Finance Limited	Subsidiary	Equity	September 21, 2023	284.97

## Note 48: Utilisation of Borrowed Funds and Share Premium (continued)

Amount ₹ in Crore

Investee Company	Relationship with the Company	Nature of Investment	Date	Amount Invested
(CIN: U67120MH1992PLC065457)				
Godrej Finance Limited	Subsidiary	Equity	September 30, 2023	14.98
(CIN: U67120MH1992PLC065457)				
Godrej Finance Limited	Subsidiary	Equity	February 29, 2024	299.71
(CIN: U67120MH1992PLC065457)				

The above investments are in compliance with the relevant provisions of the Companies Act, 2013 and the transactions are not violative of the Prevention of Money Laundering Act, 2002 (15 of 2003).

### Note 49: Struck off Companies

The Company did not have transaction or has balance outstanding with any Struck off Company for financial year 2023-24. The details for financial year 2022-23 are as below:

### Relationship with Struck off Companies:

Amount ₹ in Crore

Sr. No.	Than or our don't on company	Nature of transactions	Transactions during the year March 31, 2023	Balance outstanding as at March 31, 2023	Relationship with the Struck off company
1	3H Health and Hygiene Pvt Ltd	Payables	0.02	-	Vendor

### Note 50: Dividend On Equity Shares

The Company has not declared or paid any dividend during the year FY 2023-24.

#### Note 51

The Company has presented segment information in the consolidated financial statements which are presented in the same financial report. Accordingly, in terms of Ind AS 108 'Operating Segments', no disclosures related to segments are presented in these standalone financial statements.

#### Note 52

Corporate Social Responsibility contribution required to be made as per provisions of Section 135 of the Companies Act, 2013 is NIL for the current year and previous year.

#### Note 53

There are no significant subsequent events that would require adjustments or disclosures in the financial statements as on the balance sheet date.

As per our Report attached For Kalyaniwalla & Mistry LLP

Firm Regn. No.: 104607W/W100166

For and on behalf of the Board of Directors of

Godrej Industries Limited CIN No.: L24241MH1988PLC097781

N F

N. B. Godrej Chairman and Managing Director DIN: 00066195

**Clement Pinto** 

Executive Director & CEO (Chemicals) DIN: 00085416

Jamshed K. Udwadia Partner M.No.: 124658

**Chartered Accountants** 

M.No. : 124658 Chief Financial Officer
Mumbai, May 17, 2024 Mumbai, May 17, 2024

Tejal Jariwala Company Secretary

Vishal Sharma

Statement pursuant to first proviso to sub-section (3) of section 129 of the Companies Act 2013, read with rule 5 of Companies (Accounts) Rules, 2014 in the prescribed FORM AOC-1 relating to Subidiaries, Joint Ventures and Associates.

Part "A": Subsidiaries/ Limited Liability Partnerships

	- 1										-	:			Amc	Amount In Crore
Observation of the control o		Keporting	Exchange Rate	Accounting Period	Capital	Reserves and Surplus	lotal Assets	l otal Liabilities	Investments	I urnover (Heter Note (a) below)		Provision for taxation	Profit/(Loss) after taxation	Proposed	% of Holding	Country
Control trianger   Control tri	1 Godrei Agrovet Limited	NB		2023-24	192.21	2.066.96	3.916.79	1.657.62	771.89	7.060.08		112.38	357.12	+-	64.88%	India
Main Parison Mai	2 Godvet Agrochem Limited	EN S	1.00	2023-24	9,95	9.11	22.51	3.45	'			0.11	1.31	L	400%	India
Section of the control of the cont	Т	NR.	1:00	2023-24	19.61	349.07	974.15		0.43	457.70		(14.89)	(46.99)		64.77%	India
Controllation (Authority) (Aut	4 Behram Chemicals Private Limited	INB	1.00	2023-24	09:0	0.73	1.37				0.15	0.04	0.11		65.63%	India
Control Cont	П	COP	0.05	2023-24	0.01	(0.11)	0.00		•	·					100%	Columbia
Control December 1   Control December 1   Control December 2   Control December 2   Control December 3   Control		NB RB	1:00	2023-24	11.32	105.78	492.41		8.01	1,540.50		2.94	7.76	-	51.91%	India
Control Designation	┪	NB RB	1:00	2023-24	0.20	187.39	397.30			981.08		16.55	27.03	-	51.00%	India
Control Control Manufactor Plant Land Land Land Land Land Land Land Land		Z Z	1.00	2023-24	3.68	55.83	69.10	9.29	•	54.65		•	(5.36)	_	100%	India
State   Control Process   Co	Ť	NA NA	1.00	2023-24	0.01		6.57	6.56		33.18		0.20	00.00		58.00%	India
According to the property of	$\top$	OSN	83.41	2023-24	14.76	147.12	162.02	0.14		4.50		1	2.75		100%	Isle of Man
Control limited   Control li	Т	OSN	83.41	2023-24	4.43	68,36	192.44	119.65		403.17		2.41	8.20	'	100%	Singapore
State   Control University	Т	N.	1.00	2023-24	0.33	2.534.15		0.31		0.53		'	(0.89		89.48%	India
Control Designation of the control of the c	Т	INB	1.00	2023-24	918.19	334.21		3,923.63					(29.21		100%	India
Control Design   Particle   Par		INB	1.00	2023-24	341.82	562.41		4,895.71					80.12	,	100%	India
Control Progression and Control	Т	NR	1.00	2023-24	00:0			0.00					(0.00)		400,	India
Control through the problem benefits (Fig. 1974)   Control to the control through the problem benefits (Fig. 1974)   Control through the problem benefit (Fig. 1974)   Control through through the problem benefit (Fig. 1974)   Control through throu	Т	N.	1.00	2023-24		10,373.26	27,910.27		4				564.35		47.34%	India
Containment   Prince   100   2225   Cot	П	INB	1.00	2023-24		(24.79)	7,040.09			4,			(138.34)	- [(	100%	India
Court   Participated Fundament   Participate	$\neg$	INB	1.00	2023-24		6.88	16.33			3.28			(0.21)		100%	India
Coordinate Intelligent Final Line And Annual Control Control County (Annual Control County Final Line)         NR         110         2025-0.         0.01		R	1.00	2023-24		23.42	72.80			72.45			24.62		100%	India
Could Design Particle Facility Internation         INF         110         202-34         0.01<	П	IN IN	1.00	2023-24		(0.36)	0.07			0.00			(0.01)		100%	India
Previous Experience   Previous Linear   Previo		EN IN	1.00	2023-24		1.12	4.44			7.16			0.0		100%	India
Control Egistres Fundament Plant Information   Fig. 1 (2)   Control Egistres   Control	$\neg$	E I	1.00	2023-24		0.05	0.20			0.19			0.01		400%	India
Coordination (Institution Control From Limited)         NR         1.00         2022-24         1.00 <th< td=""><td><math>\dashv</math></td><td>NR.</td><td>1:00</td><td>2023-24</td><td></td><td>(2.22)</td><td>750.72</td><td>`` </td><td></td><td>43.15</td><td></td><td></td><td>0.51</td><td></td><td>100%</td><td>India</td></th<>	$\dashv$	NR.	1:00	2023-24		(2.22)	750.72	``		43.15			0.51		100%	India
Coordy Research Control Resident Private Limited         NR         1.00         2022-24         1.00 <t< td=""><td><math>\neg</math></td><td>E I</td><td>1.00</td><td>2023-24</td><td>0.01</td><td>0.37</td><td>3.23</td><td></td><td></td><td>7.16</td><td></td><td>(0.05)</td><td>(0.15</td><td>'</td><td>100%</td><td>India</td></t<>	$\neg$	E I	1.00	2023-24	0.01	0.37	3.23			7.16		(0.05)	(0.15	'	100%	India
October States Primated Inflined         IRM         1100         2002-91         17271         (4.20)         (12.20)         17271         (4.20)	$\dashv$	NR.	1.00	2023-24	0.05	(0.32)	0.37	0.64	•		(0.07)	•	(0.07	'	100%	India
Contain Present Contained   Ref.   100   2022-4   6.07   6.08   6.00	$\top$	Y S	1.00	2023-24	0.00	(13.51)	1,051.54	1,065.05		' 6		(4.32)	(12.90		20%	India
Order (Freidler)         Colorate (Freidler)	$^{+}$	Z Z	00.1	2023-24	1./4	(8.62)	0.12	10.7		0.00			(0.7/	'	%00L	India
Variable Properties (1787   1.00	$\top$	Z Q	8.5	7023-24	0.0	(0.00)	0.00	0.00			(0.02)		(0.02)	'	%00+ 4000+	India
Variable	$^{+}$	E E	9.0	2020-24	3.5	(13.13)	70:01	2,070,00			(0.00)		0.0		100%	Z cipa
Control France			9.	47-6202		•		•		'	<u> </u>	•			% 201	a a
National Land & Building Provide Land & Building Land & Buil	Godrai Living Private Limited (w.e.f. Eebruary 1	aN	100	2022-24	000	(10.80)	20.71			46.86			(5.44)	ľ	100%	gipul
Code   Home Constitution Finds   Val   Mar   100   2022-24   6570   6780   168-40   168-50   168-40   168-50	Ashank Land & Building Private Limited (w.e.r. 1 epigas) 1, 5025	E E	1.00	2023-24	0.00	(4.68)	33.73			00.04		•	86.0		100%	India
Framery known as Godej Home Constructions Private Limited)	Godrai Home Constructions Limited (w.e.f. Mar 29, 202	N.	100	2023-24	85.21	6.70	250 41		105.30	9.54		ľ	5.69	,	100%	i ei pul
Formerly from 6th year March 202234   110   202324   1112   (22.89)   1298.41   1,350.97   3.89   277.57   (10.46)			2	1000	3	3			2				8		3	2
Formation as Vibrate CNR bishooper Private Limited   NR 1.00 2023-24 1.02 1.00 1.03 1.289.4 1.130.57 1.04 9 1.0 4.39 2.77.57 (10.49)   1.11 2.06   1.00%   1	F	H	1.00	2023-24	111.62	(69.16)	531.75	489.28	(0.00)	37.53		(2.05)	38.02		100%	India
Code of Symbolish English Engli	(Formerly known as Wonder City Buildcon Private Limited)															
(victor) Explainmental Explainment Libration Projects LIP Control Explainment Libration Projects LIP Control Explainment LIP Classified as Subsidiary LIP Classified as		EN EN	1.00	2023-24	1.32	(82.88)	1,269.41	1,350.97	3.89	277.57		•	(10.46)	_	100%	India
Gode Project LiP         INA         1.00         2023-24         0.00         16.77         13.26         1.11         2.06         1.00%           Gode Project LiP         INR         1.00         2023-24         0.00         16.77         1.00         2.00         1.00%         1.00         1.00%	$\dashv$	!					!									
Code Perceits Revisition Laboration Laborat	$\neg$	E :	1.00	2023-24	0.01	1.90	15.17	13.26	9.13	4.59		1.1	2.06	'	100%	India
Gode   Serview LLP   Fleter Note   a below   NR	$\neg$	E :	1.00	2023-24	0.00	(4.62)	1.00	5.62			(0.43)		(0.43	'	100%	India
Godel Projects (Soma) LLP (Refer Note (a) blow)         INN         1.00         2023-24         0.00         0.07         -         0.01         -         0.01         -         0.01         -         0.01         -         0.01         -         0.01         -         0.01         -         0.01         -         0.01         -         0.01         -         0.01         -         0.01         -         0.01         -         0.01         -         1.00*           Godel Projects (Soma) LLP (Refer Note (a) blow)         INR         1.00         2023-24         0.00         0.07         -         -         0.01         -         -         1.00*           Godel Projects (Soma) LLP (Refer Note (a) blow)         INR         1.00         2023-24         0.00         0.07         -         -         0.01         -         -         1.00*           Godel Projects (Soma) LLP (Refer Note (a) blow)         INR         1.00         2023-24         0.01         0.25         0.45         - <t< td=""><td><math>\top</math></td><td>¥ £</td><td>1.00</td><td>2023-24</td><td>0.00</td><td>(0.98)</td><td>2.66</td><td>3.64</td><td></td><td></td><td>(0.27)</td><td></td><td>(0.27</td><td></td><td>100%</td><td>India</td></t<>	$\top$	¥ £	1.00	2023-24	0.00	(0.98)	2.66	3.64			(0.27)		(0.27		100%	India
Gode Projects Name LL Prefer Note of below)         INR         1,00         2023-24         0,00         0,	$^{+}$		9. 6	2023-24	0.00	(0.07)	00.00	0.07			(0.01)		(0.01	'	100%	India
Goode Projects North LLP         Classified as Subsidery upto December 02, 2021)         INR         1,00         2023-4	+		9.6	2023-24	00.0	(0.00)	00.00	0.07			(0.01)		0.01		100%	ndia i
Classified as Subsidiary upto December 02, 2021)   INR   1.00   2023-24   0.01   0.05   0.0	+	<u>R</u>	1.00	2023-24	'	-				ľ	1	ľ			100%	India
Godel Athermank LLP (Refer Note (a) bebw)   INR   100   2023-24   0.00   0.44   6   390.21   345.35   0.45   0.40   0.4																
Classified as Joint Household Peruany 28, 2022)   INR   1.00   2023-24   0.01   0.05   0.00   0.05   0.00   0.05   0.00   0.05   0.00   0.05   0.00   0.05   0.00   0.05   0.00   0.05   0.00   0.05   0.00   0.05   0.00   0.05   0.00   0.05	H	INB	1.00	2023-24	0.00	(0.20)	0.25	0.45					(0.04)	-	100%	India
Classified as Joint Vanitie upto February 2B, 2022   Total Classified as Joint Vanitie upto February 2B, 2022   Total Classified as Joint Vanitie upto February 2B, 2022   Total Classified as Joint Vanitie upto February 2B, 2022   Total Classified as Joint Vanities Maragement LIP   NR   Total Class   Total Classified   Total Classifi		E	1.00	2023-24	0.01	44.85	390.21	345.35		302.40		34.89	63.16		21%	India
Godie City Facilities Management L.P         INH         1,00         2023-24         0,00         0,05	+					1 0 00					3		3			
Godie   Florentine LLP	$^{+}$	¥ £	1.00	2023-24	0.00	(0.05)	0.00	0.05			(0.01)		(0.01		100%	India
Adhank Facily Management LIP   NR   1.00   2023-24   1.00   1.00   0.04   1.00   0.04   1.00   0.04   1.00   0.04   1.00   0.04   1.00   0.04   1.00   0.04   1.00   0.04   1.00   0.04   1.00   1.00%   1.0	T	¥ £	8.6	2023-24	0.00	(0.05)	0.00	0.00			(0.01)		0.01	'	100%	India
Adamin Bealty Management LP Adamin Realty Re	$\top$		3.5	2023-24	0.00	(cn:1)	0.00	10.0		900			0.0)		100%	India
Maan-Hine Township Developers LLP (w.e.f. March 20, 2023)         INR         1.00         2023-24         1.47.11         18.40         1.429.99         1.264.48         -         165.15         17.97         7.38         10.59         -         99%           Godiel Pessene LLP (w.e.f. June 23, 2023)         INR         1.00         2023-24         1.47.11         18.46         -         1.69         0.66         1.25         -         99.8%           Godiel Pessene LLP (w.e.f. June 23, 2023)         INR         1.00         2023-24         1.60.16         -         6.77.72         1.77.72         1.35         -         99.8%           Godiel Pessene LLP (w.e.f. September 30, 2023)         INR         1.00         2023-24         1.60.16         -         6.17.72         1.77.72         1.35         -         1.99.8%           Dearw World Landmarks LLP (w.e.f. September 30, 2023)         INR         1.00         2023-24         0.10         (.25.66)         960.57         966.23         -         44.19         9.27)         -         5.76%           Garca Properties LLP (w.e.f. March 28, 2024)         INR         1.00         2023-24         0.10         (.25.66)         960.57         966.23         -         0.59         3.27)         -         5.76	Т	W.	100	2023 24	000	0.27	0.36	0.0		000			(0.0)		100%	ndie
Godrej Reserve LIP (w.e.f. October 1, 2022)   INR   1.00   2023-24   2.01   3.31   38.87   31.65   5.37   8.35   1.80   0.66   1.25   9.98%     Godrej Reserve LIP (w.e.f. October 1, 2022)   INR   1.00   2023-24   1.95   1.81   1.81   1.82   1.81   1.81   1.82   1.81	Т	W.	1.00	2023-24	147.11	18.40	1,429.99	1.264.48		165.15		7.38	10.56		%66	India
Godiel Vestiment LIP (w.e.f. June 20.2.023)   INR   1.00   20.2.2.44   196.50   18.16.77   18.10.15   18.10.77   18.10.		INB	1.00	2023-24	2.01	3.31		31.55		8.35		0.65	1.25		99.8%	India
Dream Wond Landmarks LLP (w.e.f. September 30, 2023)         INR         1.00         2023-24         0.10         (0.56)         543.20         543.66         -         44.19         (3.21)         (3.20)         -         40%           Carce Properties LLD (w.e.f. March 28, 2024)         INR         1.00         2023-24         0.10         (2.56)         986.23         -         -         -         -         -         57.6%           Analish of Angle Angl	$\neg$	EN EN	1.00	2023-24	196.50	(190.38)		1,810.15		510.73		13.32	(91.04)		100%	India
Cardia Properties L.D. (W.B. March St. 2024)         INH         1,00         2023-24         0.10         2020-24         - </td <td><math>\top</math></td> <td>¥ 2</td> <td>1.00</td> <td>2023-24</td> <td>0.10</td> <td>(0.56)</td> <td></td> <td>543.60</td> <td></td> <td>44.18</td> <td></td> <td>(3.20)</td> <td>(io.uu)</td> <td></td> <td>40%</td> <td>India</td>	$\top$	¥ 2	1.00	2023-24	0.10	(0.56)		543.60		44.18		(3.20)	(io.uu)		40%	India
And and included included in the control of the con	$\neg$	¥ 9	3.5	2023-24	0.10	(20.00)		980.43		' 00 0			(70.0)		37.070 1000/	India
	Πā	UNI I	J.VV.I	47-C7C7	-		-			U.33			13.61		0/,001	MOO

Percentage holding in LLPs deviates the Share of Profit in the LLPs
(a) Turnover Includes Revenue from Operations and Other Income
(a) Turnover Includes Revenue from Operations and Other Income

\* The Company Godrej Industries Limited (GIL) has power and de facto control over Godrej Properties Limited (GPL) (even without overall majority of shareholding and voting power). Accordingly, there is no loss of control of GIL over GPL post the QIP and GIL contrinues to consolidate GPL as a subsidiary.

Amount in ₹ Crore

# **Notes to Standalone Financial Statements**

Statement pursuant to first proviso to sub-section (3) of section 129 of the Companies Act, 2013, read with rule 5 of Companies (Accounts) Rules, 2014 in the prescribed FORM AOC-1 relating to Subsidiaries, Joint Ventures and Associates. (Continued)

Part "B" : Associates / Joint Ventures

	audited Balance	Shares of Jo held by the	Shares of Joint Ventures / Associates held by the company on the year end	ssociates year end	Description of how there is significant influence	Reason why associate / joint venture	Networth attributable to Shareholding	Profit/Loss for the year	for the year
	Sheet Date	No of Share	Amount of Investment in Joint Venture	Extend of Holding %		is not consolidated	as per latest audited Balance Sheet	Considered in Consolidation	Not Considered in Consolidation
Godrej Consumer Products Limited	31.03.2024	242812860	1366.2	23.74%	through % of holding	NA	2991.15	(133.06)	
ACI Godrej Agrovet Private Limited	31.03.2024	1850000	12.58	20.00%	through % of holding	NA	137.28	86.38	
	31.03.2024	2,071.17 Units	15.05	9.62%	The Company participates in the key activities jointly with the Investment Manager.	N	12.80	(13.56)	•
Godrej Redevelopers (Mumbai) Private Limited	31.03.2024	28,567	4.44	51.00%	through % of holding	NA	46.47	5.25	
Godrej Greenview Housing Private Limited	31.03.2024	1,99,15,200	6.07	20.00%	through % of holding	NA	10.17	3.80	
Wonder Projects Development Private Limited	31.03.2024	2,14,01,200	5.15	20.00%	20.00% through % of holding	NA	(1.25)	(5.16)	
Godrej Real View Developers Private Limited	31.03.2024	4,14,66,200	45.18	20.00%	20.00% through % of holding	NA	19.05	96:0	
Pearlite Real Properties Private Limited	31.03.2024	38,71,000	4.19	49.00%	through % of holding	NA	26.39	0.63	
Godrej Skyline Developers Pvt. Ltd.(Classified as Subsidiary w.e.f. September 28, 2023)	31.03.2024	•	•	NA	through % of holding	NA	7.74	(21.82)	'
Godrej Green Homes Private Limited	31.03.2024	3,60,813	83.18	20.00%	through % of holding	AN	(25.77)	(56.58)	
Godrej Macbricks Private Limited (formerly known as Ashank Macbricks Private Limited)	31.03.2024	2,16,25,000	19.80	20.00%	through % of holding	AN	10.85	2.00	'
Vagishwari Land Developers Private Limited	31.03.2024	234	59.64	20.00%	through % of holding	NA	56.98	(0.01)	
Vivrut Developers Private Limited	31.03.2024	2,05,77,324	22.15	20.00%	through % of holding	NA	10.92	0.11	i i
Yerwada Developers Private Limited (w.e.f. January 31, 2022)	31.03.2024	1,28,63,813	15.25	20.00%	20.00%   through % of holding	NA	14.20	(0.01)	'
Munjal Hospitality Private Limited	31.03.2024	6,09,61,200	83.23	12.00%	12.00% through % of holding	W	80.27	(0.03)	-
Madhuvan Enterprises Private Limited	31.03.2024	8,52,40,683	12.78	20.00%	20.00% through participative rights	W	-	(0.05)	-
Universal Metro Properties LLP	31.03.2024	NA	00:00	49.00%	49.00% through % of holding and Voting rights	NA	(11.44)	5.69	
Godrej Property Developers LLP (Dissolved w.e.f. March 28,2024)	31.03.2024	NA		NA	NA through % of holding and Voting rights	NA	-	-	•
	31.03.2024	NA	0.11	1.00%	1.00% through % of holding and Voting rights	AN	0.11	(00:00)	
Dream World Landmarks LLP (Classified as Subsidiary w.e.f. September 30, 2023)	31.03.2024	NA	•	40.00%	40.00% through % of holding and Voting rights	NA	4.31	4.57	'
	31.03.2024	NA	00:00	35.00%	35.00% through % of holding and Voting rights	NA	8.06	(3.43)	'
Godrej SSPDL Green Acres LLP	31.03.2024	NA	0.05	37.00%	37.00% through % of holding and Voting rights	NA	(23.59)	(3.29)	'
	31.03.2024	NA	1.02	50.05%	through % of holding and Voting rights	NA	(1.03)	(0:39)	•
Caroa Properties LLP (Classified as Subsidiary w.e.f. March 28, 2024)	31.03.2024	NA	•	NA	through % of holding and Voting rights	NA	•	•	'
Godrej Housing Projects LLP	31.03.2024	NA	0.01	20.00%	through % of holding and Voting rights	W	19.74	1.19	-
Godrej Amitis Developers LLP (formerly known as Amitis Developers LLP)	31.03.2024	NA	0.05	46.00%	through % of holding and Voting rights	NA	4.73	1.22	•
	31.03.2024	NA	0.10	40.00%	through % of holding and Voting rights	NA	(107.79)	(7.95)	•
	31.03.2024	NA	0.01	%00.09	through % of holding and Voting rights	W	(58.11)	1.80	-
	31.03.2021	ΝN	4.80	40.00%	40.00% through % of holding and Voting rights	ΝN	(45.88)	(2.48)	•

Amount in 0.00 are less than ₹ 0.01 crore

Statement pursuant to first proviso to sub-section (3) of section 129 of the Companies Act, 2013, read with rule 5 of Companies (Accounts) Rules, 2014 in the prescribed FORM AOC-1 relating to Subsidiaries, Joint Ventures and Associates. (Continued)

Amount in ₹ Crore

Part "B" : Associates / Joint Ventures

Ŗ Š		Latest	Shares of Jo held by the c	Shares of Joint Ventures / Associates held by the company on the year end	ssociates year end	Description of how there is significant influence	Reason why associate /	Networth attributable to	Profit/Loss for the year	for the year
-	Associates	Sheet Date	No of Share	Amount of Investment in Joint Venture	Extend of Holding %		joint venture is not consolidated	as per latest audited Balance Sheet	Considered in Consolidation	Considered Not Considered in Consolidation
30	Godrej Irismark LLP	31.03.2020	NA	0.01	20.00%	50.00% through % of holding and Voting rights	NA	(19.89)	1.66	•
3	Godrej Projects North Star LLP	31.03.2024	NA	0.01	25.00%	through % of holding and Voting rights	NA	41.97	3.35	
32	Godrej Developers & Properties LLP	31.03.2024	NA	0.00	37.50%	through % of holding and Voting rights	NA	(33.00)	(0.82)	•
33	Roseberry Estate LLP	31.03.2024	NA	0.00	50.10%	through % of holding and Voting rights	NA	58.86	106.30	•
34	Godrej Projects North LLP (Classified as Subsidiary upto December 02, 2021)	31.03.2024	NA	30.00	50.10%	through % of holding and Voting rights	AN	50.26	(2.55)	
32	Suncity Infrastructures (Mumbai) LLP	31.03.2024	NA	0.01	29.99%	59.99% through % of holding and Voting rights	NA	(20.00)	(3.52)	•
36	Mahalunge Township Developers LLP	31.03.2024	NA	240.21	40.00%	40.00% Ithrough % of holding and Voting rights	NA	159.08	3.78	•
37	Manjari Housing Projects LLP	31.03.2024	NA	210.00	40.00%	40.00% through % of holding and Voting rights	NA	149.56	(5.31)	•
38	Manyata Industrial Parks LLP	31.03.2024	NA	0.01	1.00%	1.00% through % of holding and Voting rights	NA	0.08	0.10	•
33	Godrej Odyssey LLP	31.03.2024	NA	0.00	25.00%	55.00% through % of holding and Voting rights	NA	(0.29)	(0.00)	•
40	Embellish Houses LLP	31.03.2024	NA	0.04	20.00%	50.00% through % of holding and Voting rights	NA	(8.60)	(3.23)	•
4	Godrej Vestamark LLP (Classified as Subsidiary w.e.f. June 23, 2023)	31.03.2024	NA	00:00	NA	NA through % of holding and Voting rights	NA		•	•

Amount in 0.00 are less than ₹ 0.01 crore.
Percentage hoding in LLPs denotes the Share of Profit in the LLPs
(a) Turnover Includes Revenue from Operations and Other Income

Vishal Sharma
Executive Director &
CEO (Chemicals)
DIN: 00085416

Clement Pinto Chief Financial Officer

Tejal Jariwala Company Secretary

**N. B. Godrej** Chairman and Managing Director DIN: 00066195

For and on behalf of the Board of Directors of

Godrej Industries Limited CIN No.: L24241MH1988PLC097781

Mumbai, May 17, 2024

# Notes

